### NOTICE OF A REGULAR MEETING OF THE BOARD OF DIRECTORS MONTGOMERY COUNTY HOSPITAL DISTRICT

Notice is hereby given to all interested members of the public that the Board of Directors of Montgomery County Hospital District will hold a regular meeting as follows:

Date: January 24, 2017

Time: 4:00 P.M. OR IMMEDIATELY FOLLOWING THE 3:45 P.M. SPECIAL MEETING

Place: MONTGOMERY COUNTY HOSPITAL DISTRICT ADMINISTRATIVE BUILDING 1400 SOUTH LOOP 336 WEST CONROE, MONTGOMERY COUNTY, TEXAS 77304

Open to Public: The meeting will be open to the public at all times during which such subjects are discussed, considered, or formally acted upon as required by Texas Open Meetings Act, Chapter 551 of the Government Code.

This Notice in detail was posted at least 72 hours prior to the beginning of said meeting with the County Clerk's Office and is on the Bulletin Board of the Courthouse and in the District's Administrative Office.

Subject: The agenda for such meeting shall include the consideration of, and if deemed advisable, the taking of action upon:

- 1. Call to Order
- 2. Invocation
- 3. Pledge of Allegiance
- 4. Roll Call
- 5. Public Comment
- 6. Special Recognition

### Items Involving Visitors

7. Consider and act on ratification of contracts with additional network providers for indigent care. (Mrs. Wagner, Chair - Indigent Care Committee)

### District

- 8. CEO Report to include update on District operations, strategic plan, capital purchases, employee issues and benefits, transition plans and other healthcare matters, grants and any other related district matters.
- 9. Consider and take action on the annual election of Board officers. (Mr. Cole, Vice-Chairman MCHD Board)

### **Emergency Medical Services**

10. EMS Director Report to include updates on EMS staffing, performance measures, staff activities, patient concerns, transport destinations and fleet.

### NOTICE OF A REGULAR MEETING OF THE BOARD OF DIRECTORS MONTGOMERY COUNTY HOSPITAL DISTRICT - PAGE 1

### **Operations and Health Care Services**

- 11. COO Report to include updates on infrastructure, facilities, radio system, warehousing, staff activities, community paramedicine, emergency management, and purchasing.
- 12. Presentation of the 2016 Safety Program.
- 13. Consider and act on ATT lease of tower space at the Conroe Service Center. (Mr. Bagley, Chair PADCOM Committee)
- 14. Consider and act on the RFP presentation of 45 O-TWO E700 Ventilators. (Mr. Bagley, Chair PADCOM Committee)
- 15. Health Care Services Report to include regulatory update, outreach, eligibility, service, utilization, community education, clinical services, epidemiology, and emergency preparedness.
- 16. Consider and act on Healthcare Assistance Program claims from Non-Medicaid 1115 Waiver providers processed by Boon-Chapman. (Mrs. Wagner, Chair Indigent Care Committee)
- 17. Consider and act on ratification of voluntary contributions to the Medicaid 1115 Waiver program of Healthcare Assistance Program claims processed by Boon Chapman. (Mrs. Wagner, Chair Indigent Care Committee)

### Finance

- Presentation of preliminary Financial Report for three months ended December 31, 2016 Brett Allen, CFO, report to include Financial Summary, Financial Statements, Supplemental EMS Billing Information, and Supplemental Schedules.
- 19. Presentation of Investment Report for the quarter ended December 31, 2016.
- 20. Consider and act upon recommendation for amendment(s) to the budget for fiscal year ending September 30, 2017. (Mr. Grice, Treasurer MCHD Board)
- 21. Consider and act on ratification of payment of District invoices. (Mr. Grice, Treasurer MCHD Board)
- 22. Consider and act on salvage and surplus. (Mr. Grice, Treasurer MCHD Board)

### **Other Items**

- 23. Secretary's Report Consider and act on minutes for the December 20, 2016 Regular BOD meeting. (Mrs. Wagner, Secretary MCHD Board)
- 24. Adjourn.

Sandy Wagner, Secretary

The Board will announce it will convene into Executive Session, if necessary, pursuant to Chapter 551 of the Texas Government Code, to receive advice from Legal Counsel, to discuss matters of land acquisition, litigation and personnel matters as specifically listed on this agenda. The Board of Directors may also announce it will go into Executive Session, if necessary, to receive advice from Legal Counsel regarding any item on this agenda.

### NOTICE OF A REGULAR MEETING OF THE BOARD OF DIRECTORS MONTGOMERY COUNTY HOSPITAL DISTRICT - PAGE 2

New Provider Contracts to present to BOD

New Agreements OTA's Renewals New provider-existing facility agreement

<b>BOD Meeting</b>	Provider	Date Sign		<u>Specialty</u>	<b><u>Primary Location</u></b>	<b>Facilty</b>
December 2016	Harbor Alliance Skilled Nursing	12/6/2016	RJ	Skilled Nursing	4201 FM 1960 West #505 Houston, TX 77068	None



To: Board of Directors

From: Randy Johnson, CEO

Date: January 24, 2017

### Re: CEO Report

Below is a list of updated items and plans for Calendar Year 2017:

- The reduced EMS billing fees are projected to reduce MCHD by \$3.5 million this year over last. Initial collection numbers indicate that the reduction over last year may exceed \$4 million. We will observe and manage EMS collections closely to evaluate and address the actual longer range effect of the billing reduction. We expect to have good data comparing the effects of the cost reduction to the projected effect by June of this year.
- HCAP is functioning very well. We are meeting with Boone Chapman to have a provider directory that is more user-friendly for MCHD staff. We are also jointly working to increase skilled care providers, orthopedists, neurologists, oncologists, and a primary care provider who works in East County.
- I will begin sending out a newsletter every 60 days. The newsletter will have information from each of our departments on a rotating basis. We will focus each of the bi-monthly releases around our six core values: Accountability, Compassion, Excellence, Innovation, Integrity, and Unity. We invite Board members to include a brief article in the newsletter on each release. This Month's Newsletter will be released this Friday and will include the following information:
  - 1. CEO Greeting
  - 2. Executive Staff Greeting
  - 3. Possibly a Board Member note to the staff
  - 4. EMS Report
  - 5. Clinical, Alarm, or EMS Ops Report
  - 6. Human Resources Report (Including Hires/Promotions, etc.)
  - 7. Community Event Calendar
  - 8. Employee Birthdays and Anniversaries
  - 9. Employee of the Month Winners and Runner's Up
  - 10. MCHD Project List Update
  - 11. HCAP report
  - 12. Quality Report
  - 13. Accounting Report

During the Months between the bi-monthly newsletter releases, I will send an updated news bulletin to the staff.

- We are working to better integrate the MCHD communications Plan with all areas of the county. I will continue to work with Julie Martineau to attend The Woodlands, The Greater Magnolia, The Conroe, and the East County Chambers of Commerce monthly. Command Staff will meet at least twice annually with each of the Montgomery County Fire Departments. Additionally, I will present an information update at least every 60 days to The Woodlands Township Board, Conroe, Panorama, Magnolia, Montgomery, Shenandoah, Oak Ridge North, and Willis city councils.
- MCHD Executive Management must do a better job of identifying, organizing, managing, and evaluating the effectiveness of the projects done at MCHD each year. Further, we must better inform the Board of our intensions and our progress. To do this, I propose that we have triannual special board meetings to report the projects we have planned, their purpose, their potential cost, and the time-line we plan to use to complete them. This will give the Board a better method of engaging is continuous planning and process improvement, and will give them the information they need to function most effectively.
- This year we must benchmark the key performance indicators used in each department, and focus on improving and reporting quality.
- This year, Command staff is focused on improving the morale and function of Alarm.
- MCHD EMS has received much positive response regarding increasing and hardwiring the MCHD EMS transport service in Montgomery County.
- Both St. Luke's Hospital and Conroe Reginal Hospital are asking that the Community Paramedicine program begin aiding to help keep COPD patients out of the hospital for at least thirty days after discharge. Andrew Karrer and Dr. Ali-Khan are preparing to begin this program. Specific information on the specifics of this program will be presented next month.
- There is considerable interest in MCHD EMS working with Conroe Regional Hospital to begin transporting non emergent patients. Command Staff is working on the processes necessary to begin properly transporting non- emergent patients in an appropriate manner without interfering with Emergency EMS calls.
- I have not yet completed the Five year Plan as I had promised. I will complete the plan and present it at the February Board meeting.
- A request to update the comparison costs of managing a 3500 ambulance fleet compared to a 4500 fleet has been made. Further, a request has been made to do a cost benefit and quality analysis of Cooper verses Michelin ambulance tires. This information will be presented at the February Board meeting.
- Annual Tritech Renewal expenditure of (192K), a cost that is shared with The Woodlands Fire at 43.4%.

Thank you for an outstanding year at MCHD in 2016. With your direction, I look forward to an even more productive year in 2017.

Sincerely,

Randy Johnson, CEO

### MONTGOMERY COUNTY HOSPITAL DISTRICT BOARD REPORT Organizational Projects

Project	Progre	ess		Evaluation					
Project: <u>HCAP Procedures</u> Objective: Define and standardize current processes. Initial Deadline: 12/31/2015 phase 1 complete Final Deadline: 3/31/17 Budget: N/A	Nov Dec		Jan	Pharmacy procedures ongoing. Currently standardizing case management assessment tools and documentation process.					
Project Manager: Adeolu Moronkeji Project <u>Flashing Light/Signage at Stations 41</u> Objective: Have caution lights at those stations. Initial Deadline: 10/31/2016 Final Deadline: 12/31/2016 Budget: Project Manager: Melissa Miller	Nov	Dec	Jan	We are pending an update from Barbara Russell at TX Dot regarding the survey results for determination of need. Multiple messages have gone unanswered and I am working with the Conroe office to get answers.					
Project: US Digital-Station Purchase and Installation Objective: Improve station alerting infrastructure Initial Deadline for purchase and receipt: July 31, 2016 Installation Deadline: Dec. 31, 2016 extended to 1/31/17 Budget: Project Manager: Melissa Miller/Justin Evans	Nov	Dec	Jan	All stations with the exception of 21, 22, 24 and 42 have US Digital alerting installed and operational. The Woodlands is handling Station 24 which is pending installation. Stations 21, 22 and 42 are awaiting cable installation in coordination with the corresponding ESD.					
Project: Inter RF Subsystem Interface (ISSI) Objective: Seamless, dual system, multi -jurisdictional Radio talk groups Initial Deadline: September 2017 Final Deadline: Budget: Project Manager: Melissa Miller/Justin Evans	Nov	Dec	Jan	The interface has successfully been connected and communications between systems is being tested. On 12/16/16 all parties (Harris County, Motorola, MCSO, MCHD and Harris Radio System representatives) identified a needed update to the Harris County system. Harris County will have to complete a system upgrad which is on hold due to preparations for the Super Bowl. When successful, we will be the second in the country to have this connectivity for improved communications and the first connecting P25 Phase 1 and Pha 2 devices					
Project: LaserFiche ( Multiyear Project) Dbjective: Fully Implement LaserFiche throughout the organization. Phase I Objective: Determine what the initial function and application needs to be for the HR Department. Phase I Deadline: August 31, 2016 Budget: Project Manager: Jodi Andersen/ Calvin Hon	Nov	Dec	Jan	The processes in HR have been establish to file employee records. HR is continuing to file post migration file: and is auditing the system. The LF team met with EMS Command Staff and DCS to start setting up access to subset of employee files for daily operations.					

Г

### MONTGOMERY COUNTY HOSPITAL DISTRICT BOARD REPORT Organizational Projects

Project	Progr	ess		Evaluation
Project: 5 Year Plan Update Objective: Update the 5 Year Plan Initial Deadline: August 31, 2016 New Deadline: December 31, 2016 Budget: Project Manager: Randy Johnson	Nov	Dec	Jan	75% of the Plan update has been completed at off-site meetings. Due to a tight meeting schedule the plan is not complete. The goal is to submit in February.
Project: CAAS Survey Application Objective: Complete and submit CAAS application to the Commission on Accreditation of Ambulance Services. Initial Deadline: November 1, 2016 Budget: Project Manager: Jared Cosper	Nov	Dec	Jan	MCHD EMS has been fully accredited by CAAS for a three-year accreditation cycle. PROJECT COMPLETE
Project: Alarm Supervisor Structure Objective: Formalize alarm management and supervisory structure. Initial Deadline: October 31, 2016 Budget: Project Manager: Jared Cosper/ Matt Walkup	Nov	Dec	Jan	We have promoted two additional supervisors and now have 24 hour supervisor coverage in the center. Matthew Walkup has accepted a position as our Business Analysis Manager and will serve in his role until his successor is selected. We are finalizing the Alarm Manager promotion now and will have them appointed shortly.
Project: EMS Command Supervisor Structure Objective: Reorganize EMS to improve both form and flow. Initial Deadline: January 15, 2016 Budget: Project Manager: Jared Cosper	Nov	Dec	Jan	EMS System growth and increased number of managed units have resulted in a need to restructure and simplify operations. Since 2008 when MCHD added a 4 <sup>th</sup> supervisor, we have almost doubled the number of employees in the EMS Field Division. The shift commanders have met with Command Staff and finalized planning for their new role. They will be stations in the Service Center.
Project: EMS Deployment Objective: Evaluate current deployment program to determine the most effective and efficient deployment program. Initial Deadline: December 31, 2016 Budget: Project Manager: Jared Cosper	Nov	Dec	Jan	Shift bid will go into effect the same week of the January, 2017 meeting of the Board of Directors.
Project: <u>Effectiveness of Current EMS Shifts</u> Objective: Review current shift structure to determine the appropriate shifts to fulfill our mission and minimize burnout/fatigue. Initial Deadline: December 31, 2016 Budget: Project Manager: Jared Cosper/ Kevin Nutt	Nov	Dec	Jan	MCHD will develop a live dashboard for system and unit demand to identify units that are at risk for fatigue, i any, and allow for supervisors and shift commanders to intervene when these situations arise. As noted abo a manager has been selected for this department who will aid MCHD in translating our data into actionable reports and dashboards for key data elements.

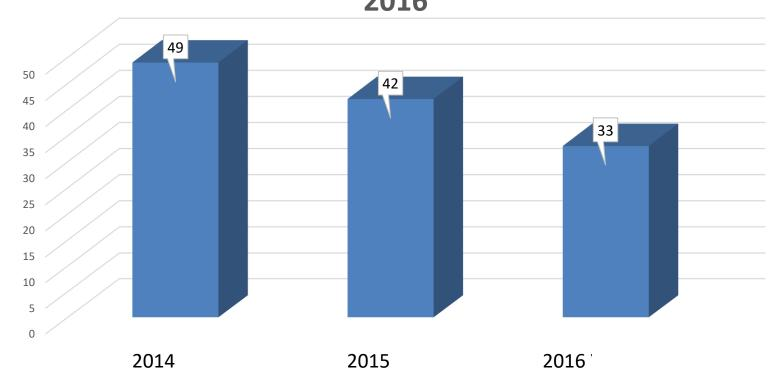


# 2016 MCHD Turnover Report

Human Resources January 2017

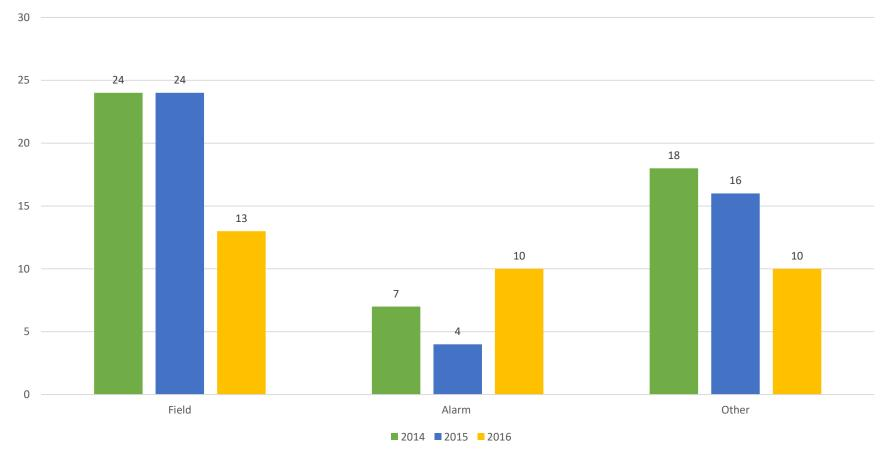


### TOTAL TURNOVER



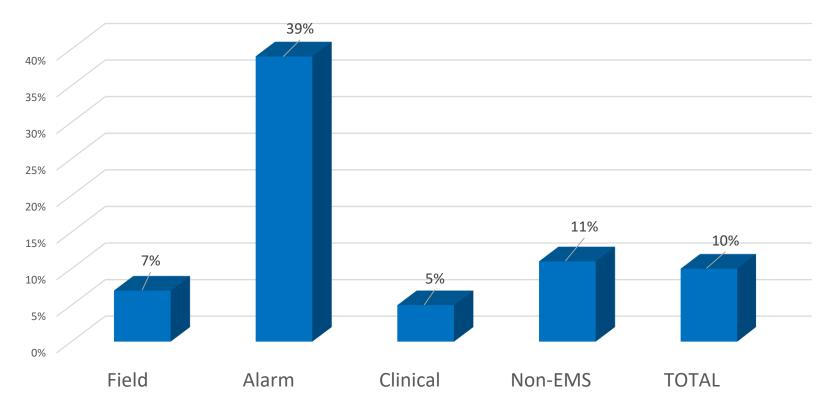


### TURNOVER 2016



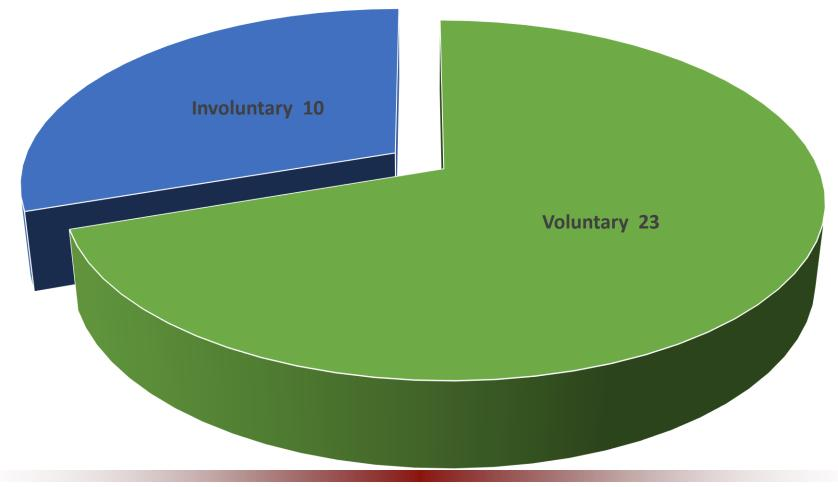


### TURNOVER RATES





### INVOLUNTARY VS VOLUNTARY TURNOVER 2016







To: Board of Directors

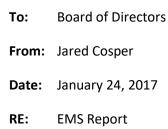
From: Randy Johnson, CEO

Date: January 24, 2017

### Re: Annual Election of Board Officers

Consider and take action on the annual election of Board officers. (Mr. Cole, Vice-Chairman – MCHD Board)

- Chairman
- Vice-Chairman
- Treasurer
- Secretary



### **Executive Summary**

- We are proud to report that MCHD EMS has received full accreditation from the Commission on the Accreditation of Ambulance Services (CAAS). This will ensure MCHD remains committed to providing the best clinical care in the safest manner to Montgomery County.
- MCHD employees who saved the life of a traumatic cardiac arrest patient in the Magnolia area after a trailer home crushed his body will be recognized in Austin by Texas Rep. Cecil Bell on Wednesday January 25, 2017.
- We have completed the interviews for the new Alarm Manager and will conclude the promotion process in the next few days. We had a great deal of involvement from EMS staff in narrowing the selection and are fortunate to have several talented internal leaders who are capable of leading the Alarm Center and its outstanding staff.
- H.R. 304 (formerly H.R. 4365) has passed the House and is now headed to the Senate this important legislation will drastically improve the ability of MCHD to ensure accountability with our controlled substances by amending the Controlled Substances Act to specifically recognize the important work that EMS systems provide to patients in life threating situations.
- Customer service scores for December 2016 show MCHD scoring 1<sup>st</sup> amongst large EMS systems and 10<sup>th</sup> as compared to all systems. This makes MCHD the #1 scoring Large EMS System for 2016, and again shows the outstanding commitment our staff have to Montgomery County and the citizens we serve.

### **ALARM Summary**

- Matthew Walkup continues to serve as the Alarm Manager until his successor is selected and an appropriate transition period is complete.
- ALARM, IT, and Woodlands FireCom continue to plan for the redesign of TriTech CAD into a single agency setup. This will allow better interoperability between agencies. This project is scheduled to be completed by the end of April.
- ALARM, IT, and Radio teams continue to improve the performance of the US Digital alerting system as the installation process continues.
- ALARM recently hired 4 new telecommunicators who are being trained as Alarm Medic's.



• ALARM will hold staff meetings/quarterly CE during the field CE week for CY 2017 to improve consistency and communication across the agency.

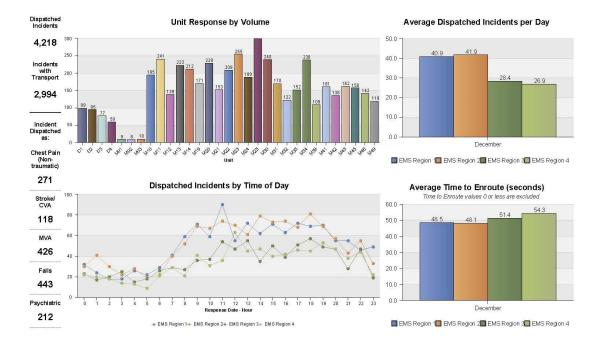
### **Department of Clinical Services Summary**

- Four Attendant paramedics are now completing the In Charge evaluation process, thanks to a well-organized effort across the various departments our staffing levels remain strong.
- Drs. Dickson and Patrick will be attending the National Association of EMS Physicians annual conference in New Orleans January 24-26, 2017.

### **EMS Operations Update**

- EMS Operations is finalizing the changes for the 2017 Shift Bid and associated deployment changes. The new bid will go live on January 22, 2017.
- Planning continues for The Woodlands Marathon that is scheduled for March 4, 2017. Currently we are to provide 4 ambulances, 2 bike teams and 8 UTV teams to cover the event.
- Planning for Ironman TX starts has begun and the event will likely run more smoothly than the 2016 event, which will held at the end of April, 2017.

### **Dispatched Call Volume – Previous Month**



MCHD EMS - Dispatched Incidents Monthly Review

#### Jan 19, 2017

7:12:40 AM

December 2016

### **Turnaround Times**

### MCHD EMS Turnaround Times Review

Transport Destination	Year	Month	Transports	Time at Destination (minutes)	Change
Conroe Regional Medical	2013	December	806	27.40	
Center	2014	December	877	32.11	4.71
	2015	December	882	31.51	-0.61
	2016	December	922	26.53	-4.98
Conroe Regional Medical Cente Summary	er -	December		29.39	
Kingwood Medical Center	2013	December	323	37.90	
	2014	December	356	32.41	-5.49
	2015	December	301	33.41	1.00
	2016	December	355	28.86	-4.56
Kingwood Medical Center - Sur	nmary	December		33.02	1
Memorial Hermann Hospital The	2013	December	568	38.12	
Woodlands	2014	December	632	36.94	-1.18
	2015	December	631	38.86	1.92
	2016	December	716	34.12	-4.74
Memorial Hermann Hospital Th Woodlands - Summary	e	December		36.89	
St. Lukes Hospital The	2013	December	414	34.58	
Woodlands	2014	December	416	29.98	-4.60
	2015	December	419	33.03	3.05
	2016	December	538	29.83	-3.19
St. Lukes Hospital The Woodla Summary	nds -	December		31.72	
Tomball Regional Hospital	2013	December	142	31.48	
	2014	December	173	32.49	1.01
	2015	December	143	30.98	-1.52
	2016	December	164	28.89	-2.09
Tomball Regional Hospital - Summary		December		30.97	

Jan 19, 2017

7:18:03 AM



### MCHD EMS Turnaround Times Review

Transport Destination	Year	Month	Transports	Time at Destination (minutes)	Change
Tri-County MHMR Hospital	2013	December	15	8,13	
	2014	December	21	12.76	4.63
	2015	December	11	13.82	1.06
	2016	December	16	10.94	-2.88
Tri-County MHMR Hospital - Summary		December		11.38	

Jan 19, 2017

### Monthly Report



### Montgomery County Hospital / Montgomery County Hospital District-MP (W) / Montgomery County Hospital

December 01-31, 2016 This repart is based on events that are downloa ded prior to the <u>5th day</u> of the fallowing month.

### **Report Summary**

Event Totals	This Month	Last Month		Change
Total Events:	36	22	1	64%
Scored Events:	8	9		-11%
Total Coachable Events:	10	13		-23%
Coachable Events with Score = 0:	4	4		0%
Average Score (per active ER):	0.6	0.6		0%
Events Coached:	11	11		0%
Events Overdue for Coaching:	0	5		-100%
Average Age of Coaching Events:	9.0	9.0		0%
Vehicles Overdue for Download:	12 (18% of fleet)	7 (10% of fleet)	1	71%
Top Behavior Exhibited:	Late Response	Following Distance		27

#### Definitions

Total Events:	The total number of events recorded in the month. This includes all events with an even score greater than, or equal to, zero.
Scored Events:	The total events recorded in the month with an event score greater than zero.
Total Coachable Events:	The total number of events marked for coaching in the month. This includes events that are currently in the Face-to-Face Coaching or Self Coaching status and events that have been coached, i.e., Resolved.
Coachable Events with Score = 0:	The total events marked for coaching in the month with an event score equal to zero. This includes events with policy only violations and custom field behaviors marked. Also known as Zero Point Events.
Average Score (per active ER):	The average score of scored events per active event recorder (ER) recorded in the month, i.e. Total Score divided by Total Active ERs. Total Active Event Recorders (ERs) = The total number of event recorders that are attached and in service plus the total number of unattached event recorders that have downloaded an event in the last 60 days.
Events Coached:	The total number of events coached in the month.
Events Overdue for Coaching:	The total number of events recorded in the month overdue for coaching.
Average Age of Coaching Events:	The average number of days elapsed from the time an event was marked for coaching and when coaching occurred.
Vehicles Overdue for Download:	The total number of vehicles (and percentage of the fleet) overdue for download.
Top Behavior Exhibited:	The behavior that was exhibited the most in driving events recorded in the month.

© 2017 Lytx, Inc.

December 01 - 31, 2016

Page 1 of 10

#### **Group Analysis**

Provides a summary of events recorded in the reporting month and previous month. The table will sort from high to low based on the overall average score (per active event recorder) and will be highlighted based on the following criteria:

"Red" means that the Group's average score is greater than the overall average
 "Yellow" means that the Group's average score is equal to the overall average

"Green" means that the Group's average score is less than the overall average

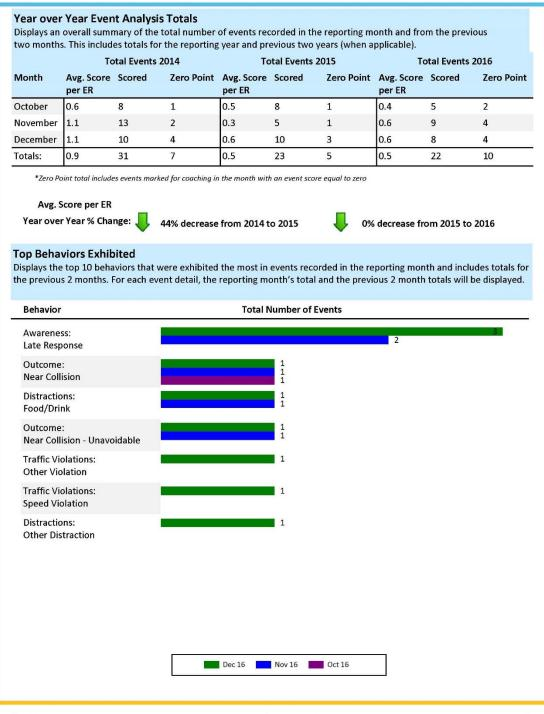
		This I	Vonth	Last Month			
Overall	Avg Score per ER	Total Score	Scored Events	Zero Point	Avg Score per ER	Scored Events	Zero Point*
Montgomery County Hospital / Montgomery County Hospital District-MP (W) / Montgomery County Hospital	0.6	38	8	4	0.7	9	4

\*Zero Point total includes events marked for coaching in the month with an event score equal to zero

		This N	/lonth		Last Month		
	Avg Score per ER	Total Score	Scored Events	Zero Point	Avg Score per ER	Scored Events	Zero Point*
Montgomery County Hospital   Ambulance	0.7	24	5	3	0.5	4	2
Montgomery County Hospital   Staff/Pool Vehicles- Emergency	0.6	9	2	1	0.9	2	0
Montgomery County Hospital   Service-Non- Emergency	0.4	5	1	0	0.8	3	2

© 2017 Lytx, Inc.

December 01 - 31, 2016



© 2017 Lytx, Inc.

December 01 - 31, 2016

Page 9 of 10

#### **EMS Survey Report**

MCHD

Conroe, TX Client 6577





1515 Center Street Lansing, Mi 48096 1 (877) 583-3100 service@EMSSurveyTeam. www.EMSSurveyTeam.com

### **EMS System Report**

December 1, 2016 to December 31, 2016

Your Score

96.36

Number of Your Patients in this Report

268

Number of Patients in this Report 4,637

Number of Transport Services in All 135

 $\checkmark$ 

Page 1 of 22

### December 1, 2016 to December 31, 2016

#### **Executive Summary**

This report contains data from **268 MCHD** patients who returned a questionnaire between **12/01/2016** and **12/31/2016**.

The overall mean score for the standard questions was **96.36**; this is a difference of **3.75** points from the overall EMS database score of **92.61**.

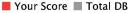
The current score of **96.36** is a change of **1.16** points from last period's score of **95.20**. This was the **10th** highest overall score for all companies in the database.

You are ranked 1st for comparably sized companies in the system.

**88.00%** of responses to standard questions had a rating of Very Good, the highest rating. **99.25%** of all responses were positive.

#### **5 Highest Scores**



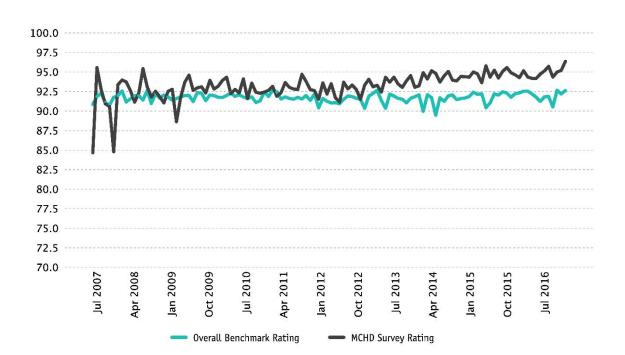


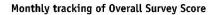
#### **5 Lowest Scores**





Page 2 of 22







Page 13 of 22

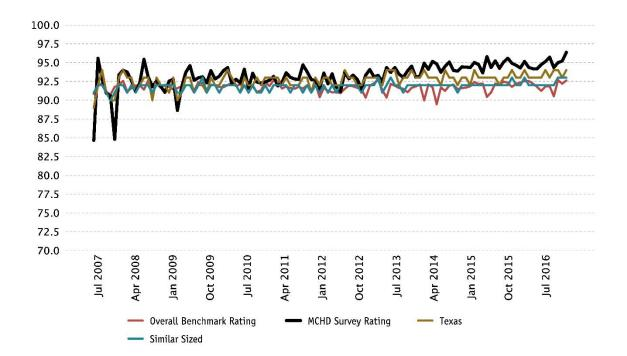
**Company Comparisons** — The following chart gives a comparison of the mean score for each question as scored by comparable companies. Your company is highlighted. There is also a green-shaded highlight of the highest score for each question. This will show how you compare

	Your	Comparison Companies			5		
	Company	А	В	С	D	Е	F
Helpfulness of the person you called for ambulance	95.92	95.00	87.50	92.19	92.54	93.94	89.84
Concern shown by the person you called for ambulance	95.80	96.79	87.50	93.33	91.97	93.94	90.63
Extent to which you were told what to do until the	94.90	94.74	87.50	85.00	90.81	92.08	88.63
Extent to which the ambulance arrived in a timely	96.60	95.31	89.29	91.25	90.56	89.00	91.20
Cleanliness of the ambulance	97.99	96.11	85.71	95.45	94.03	93.15	92.37
Comfort of the ride	94.06	93.02	85.71	90.48	86.27	88.73	85.73
Skill of the person driving the ambulance	98.14	96.59	89.29	89.77	92.71	92.81	92.07
Care shown by the medics who arrived with the	97.88	97.92	95.83	96.43	94.06	92.13	94.24
Degree to which the medics took your problem seriously	97.57	96.35	95.83	95.24	93.75	94.09	92.95
Degree to which the medics listened to you and/or your	97.59	95.83	95.83	96.43	93.06	92.78	92.44
Skill of the medics	97.39	96.28	95.83	95.24	94.36	93.43	91.72
Extent to which the medics kept you informed about	95.65	96.02	91.67	93.42	92.49	91.01	91.46
Extent to which medics included you in the treatment	96.48	96.53	95.00	95.59	91.84	91.40	90.89
Degree to which the medics relieved your pain or	94.85	95.35	91.67	93.42	90.94	91.07	88.83
Medics' concern for your privacy	96.37	96.11	95.83	89.53	91.87	93.26	91.56
Extent to which medics cared for you as a person	97.46	96.74	95.83	96.25	93.90	93.85	92.77
Professionalism of the staff in our ambulance service	91.68	93.00	75.00	77.89	86.69	91.67	88.69
Willingness of the staff in our billing office to address	90.38	93.00	75.00	83.33	87.35	90.83	88.82
How well did our staff work together to care for you	96.72	96.20	95.83	96.05	92.80	94.46	93.18
Extent to which our staff eased your entry into the	97.14	95.73	95.83	95.00	92.68	94.53	92.61
Appropriateness of Emergency Medical Transportation	96.83	96.51	95.83	90.52	92.60	94.73	91.94
Extent to which the services received were worth the	94.11	89.84	83.33	83.94	87.97	90.97	85.18
Overall rating of the care provided by our Emergency	97.69	97.09	95.83	92.86	92.97	93.26	92.95
Likelihood of recommending this ambulance service to	97.50	92.64	95.83	90.52	92.48	93.86	91.78
Overall score	96.36	95.53	91.48	92.28	91.90	92.63	91.09
National Rank	10	15	56	51	53	47	59
Comparable Size (Large) Company Rank	1	3	16	12	14	9	18



### December 1, 2016 to December 31, 2016

Benchmark Trending Graphic - Below are the monthly scores for your service. It details the overall score for each month as well as your subscribed benchmarks for that month.





Page 17 of 22

### Fleet Summary 2016

Mileage	Ambulance	Supervisor/Squad	CommandStaff	Other	MonthlyTotal	WeeklyTotal
December 2016	102,957	11,250	2,303	12,298	128,808	32,202
November 2016	92,392	10,845	2,451	13,323	119,011	29,753
October 2016	115,017	13,907	3,384	18,689	150,997	37,749
September 2016	81,767	13,001	2,117	11,554	108,439	27,110
August 2016	115,871	16,096	3,598	15,680	151,245	37,811
July 2016	81,049	13,488	2,217	10,550	107,304	26,826
June 2016	103,317	13,463	3,752	15,171	135,703	33,926
May 2016	116,063	9,189	3,301	18,278	146,831	36,708
April 2016	97,828	7,857	2,521	14,313	122,519	30,630
March 2016	107,315	9,222	2,867	16,069	135,473	33,868
February 2016	93,213	7,318	2,698	14,325	117,554	29,389
January 2016	84,161	8,229	3,281	12,072	107,743	26,936
Total	1,190,950	133,865	34,490	172,322	1,531,627	
Average	99,246	11,155	2,874	14,360	127,636	31,909
Annualized Amour	nts				1,531,627	

Accidents	MCHD-	-Fault	MCHD Nor	n-Fault	<b>GRAND TOTAL</b>
	Non-injury	Injury	Non-injury	Injury	
December 2016	2				2
November 2016	3		1		4
October 2016	2		2		4
September 2016	3				3
August 2016	1	1			2
July 2016					-
June 2016	3		1		4
May 2016	1				1
April 2016	2		1		3
March 2016	3	1	2		6
February 2016	1				1
January 2016	1				1
Total	22	2	7	0	31
Per 100,000 Miles	1.44	0.1306	0.46	-	2.02
0					

Service		
Interuptions	Count	Per 100K mlles
December 2016	3	2.33
November 2016	2	1.68
October 2016	2	1.32
September 2016	1	0.92
August 2016	5	3.31
July 2016	4	3.73
June 2016	2	1.47
May 2016	6	4.09
April 2016	1	0.82
March 2016	8	5.91
February 2016	1	0.85
January 2016	1	0.93
Total	35	2.29

To: Board of Directors

From: Melissa Miller, COO

- **Date**: January 24, 2017
- Re: COO Report

### FACILITIES:

- Way Services has been provided with requested information to perform an energy audit of our Administrative and Support Center facilities.
- Station 32 generator is in place and fully functional.
- Station 40 generator is installed. The project is pending gas company inspection prior to start-up.
- Station 40 sanitary sewer line connection project remains in the planning stage. The topographic and boundary surveys are complete. Once completed we will go out for bid to run a sewer line from the current lift station to the newly installed City of Magnolia sewer trunk line located approximately 1,600 feet or 533 yards to the south.
- The Command Supervisors office/living quarters are complete.

### **RADIO AND TOWERS:**

- All stations with the exception of 21, 22, 24 and 42 have US Digital alerting installed and operational. The Woodlands is handling Station 24 which is pending installation. Stations 21, 22 and 42 are awaiting cable installation in coordination with the corresponding ESD.
- ISSI interface has successfully been connected and communications between systems is being tested. On 12/16/16 all parties (Harris County, Motorola, MCSO, MCHD and Harris Radio System representatives) identified a needed update to the Harris County system. Harris County placed the upgrade on hold due to preparations for the Super Bowl. When successful, we will be the second in the country to have this connectivity for improved communications and the first connecting P25 Phase 1 and Phase 2 devices.
- Hospital BDAs
  - The Bi-directional amplifier (BDA) for MHTW is operational.
  - We are still pending an installation approval from Kingwood due to personnel changes within their facility.
  - A meeting was held with Methodist Hospital on 1/19/17 to plan installation prior to the facility opening.
- Station BDAs
  - $\circ~$  A current assessment of need is underway which will address:
    - 1. Connectivity for ambulances
    - 2. Cell phone coverage in the station with MCHD's primary carrier Verizon.

To: Board of Directors

From: Melissa Miller, COO

- **Date**: January 24, 2017
- Re: COO Report

### **MATERIALS MANAGEMENT:**

- The Ventilator RFP has been completed and a recommendation will be made to the board at this meeting.
- An IV pump RFP will be posted in February
- The warehouse and pull rooms are in the final stages of reorganization to improve efficiency.
- Eric implementing a <u>free</u> Excel Inventory Management system which is designed to reduce costs, save time and maintain an organized inventory.

### **COMMUNITY PARAMEDICINE:**

- Daily patient census: 78
- Quantifiable Patient Impact for delivery year (on a target goal of 36):
   80
- Clinical encounters (to date): 613
- Resource contacts (non-medical contacts; rides, shelter, food, etc.) (to date): 729
- Percentage of actively enrolled patients with a decrease in 911: 64%
- Readmission project with St. Luke's The Woodlands underway and will begin accepting referrals this month.
- Meeting set this month with several regional waiver projects and a Managed Care Organization to discuss possible collaboration.
- HHSC is now requesting a 21-month extension of the waiver to The Centers for Medicare & Medicaid for renewal beyond December 2017. This would provide an additional 2-years to the current waiver and would allow time for the incoming government administration to make long term decisions on waiver funding.



- To: Board of Directors
- From: Shawn Henners
- Date: January 24, 2017
- Re: 2016 Safety Program Report

### **Executive Summary**

- Overall, the number of reported injuries rose slightly, but the severity of the injuries is lower. We believe the higher total is due to employees being encouraged to report injuries even when no medical treatment is needed (i.e. first aid only, or report only).
- The results of the Escaping Violent Encounters training is showing positive trends.
- The number of fleet incidents is much lower in 2016 than in 2015, but two major preventable collisions together cost approximately \$175,000 in insurance claims.

### Plans for 2017

- We have updated the Emergency Vehicle Driver Training (EVDT) and will require in-person training this year, rather than the on-line refresher that we typically provide. We are also adding a skill to the cone course performance as a backer.
- All non-field employees will complete defensive driving.
- We will review Escaping Violent Encounters and implement any necessary changes.
- Pending board approval, we hope to implement Fit Responder's Injury Prevention Program and validated Physical Abilities Test.

### Vehicle Incidents

- 27 preventable and 5 non-preventable fleet incidents reported in 2016, with total related insurance claims of \$191,213.
- Preventable fleet incident rate for 2016 was 1.76 per 100,000 miles driven. There is no national standard or benchmark, but this is down from 2.25 in 2015 (our highest rate since 2011).
- 19 of the incidents (59%) were caused by MCHD hitting a stationary object, 7 (22%) were minor collisions (no injuries or major vehicle damage), and 4 (13%) were major collisions (involving injury or major vehicle damage). This is fairly consistent with 2015 trends. As a result of these trends and specific incident analyses, we recommended in-person Emergency Vehicle Driver Training for field staff in 2017 and updated the materials covered in that training.
- 10 of the incidents (31%) occurred while responding emergency traffic, 7 (22%) occurred while posting or otherwise in-service (not responding or transporting), 6 (19%) occurred on scene, and 4 (13%) occurred at one of our stations.
- Only one incident occurred while a patient was loaded, and that incident did not cause any injury or further harm to the patient.

### **Employee Injuries**

- 67 reported employee injuries, with a total of \$36,184 in worker's compensation claims
- Implementation of Escaping Violent Encounters training began in February 2016. All EMS, Community Paramedicine, Public Health and HCAP employees have completed training. Injuries due to assault have gone from 13 last year (23% of all reported injuries in 2015) to 8 this year (12% of all reported injuries).
- Total OSHA Reportable Incident Rate (# incidents per 100 FTEs) was above 2015 Bureau of Labor Statistics EMS industry average (see chart for breakdown). We believe that this is due to a culture that encourages reporting of minor injuries, which is supported by our lower-than-industry-average incident rates for cases with days away from work, job transfer, or job restriction (higher acuity incidents).

	Total recordable incident rate (per 100 FTEs)	Incident rate for cases with days away from work	Incident rate for cases with job transfer or work restrictions	Incident rate for other recordable cases
2016 MCHD	9.0	0.6	1.0	7.4
2015 EMS Industry Average	6.8	2.5	1.5	2.9

• Most common injury causes were:

	2015	2016	Lost/Restricted	WC Claim
Injury cause	# Incidents	# Incidents	Work Days	To Date (\$)
Struck by/struck against	9	12	63	\$ 9,253
Slip/trip/fall	5	9	46	\$ 10,190
Assault	13	8	0	\$ 2,801
Ergonomic/repetitive	2	5	29	\$ 4,377
movement				\$ 4,377
Lifting	7	5	1	\$ 2,272
Bloodborne pathogen	9	4	0	\$ 2,054
exposure				ې 2,034
Motor vehicle collision	1	4	0	\$ 874

• Most common injury types:

	2015	2016	Lost/Restricted	WC Claim
Injury cause	# Incidents	# Incidents	Work Days	To Date (\$)
Strain/sprain	17	21	139	\$ 24,714
Absorption/exposure	16	13	0	\$ 1,811
Contusion	5	8	2	\$ 3,584
Laceration	7	7	0	\$ 2,629



To: Board of Directors

From: Justin Evans

Date: January 24, 2017

Re: ATT Tower Lease

### Consider and act on the AT&T lease of tower space at the Conroe Service Center.

We are seeking approval of the attached Tower License Agreement to lease space on the Conroe Service Center Tower to AT&T Network. The initial term of the lease is five (5) years and renewable in five (5) year increments. The monthly fee is \$3,000 per month with an annual escalator of three percent (3%).

The Tower License Agreement was passed by Conroe City Council on January 12, 2017.

### TOWER LICENSE AGREEMENT

This Tower License Agreement ("**Agreement**") is made by and between <u>The Montgomery County</u> <u>Hospital District (MCHD</u>), a political subdivision of the State of Texas; <u>The City of Conroe, Texas</u>, a political subdivision of the State of Texas, both of which are jointly referred to as Licensor, and <u>New</u> <u>Cingular Wireless PCS, LLC</u> ("**Licensee**").

### 1. I. TOWER INFORMATION:

Site Name: <u>Communications Tower at the Public Works Service Center</u> Address and/or location of Tower Facility: <u>401 Sgt. Ed Holcomb Blvd. S., Conroe, Tx 77304</u> Tower Facility Coordinates: Lat. <u>30-18-07.3N NAD83</u> Long. <u>095-28-45.8 NAD83</u>

### II. NOTICE & EMERGENCY CONTACTS:

- Licensor's local emergency contact: Justin Evans, MCHD, 936-537-9309 Tammie Rushing, City of Conroe Projects Coordinator, 936-520-8979
- Licensee's local emergency contact: \_
- Notices to Licensor shall be sent to the address below: City of Conroe Attn: Director of Finance & Administration 300 West Davis, Suite 230 Conroe, TX 77301
- Notices to Licensee shall be sent to the address below to the attention of: AT&T Network Real Estate Administration Re:14008828 Suite 13-F West Tower 575 Morosgo Drive
  - Atlanta, GA 30324
- With a copy to: AT&T Legal Department-Network Attn: Network Counsel Re 14008828 208 S. Akard Street Dallas, TX 75202-4206
- Licensor's Remittance Address City of Conroe Attn: Tower Lease 300 West Davis, Suite 230 Conroe, TX 77305-3066

### III. PERMITTED USE OF TOWER FACILITY BY LICENSEE:

- Permitted Frequencies: Transmitting and Receiving Frequencies: See <u>Exhibit A</u> for specific frequencies.
- Antenna mount height on tower: See Exhibit A for specific location
- All other permitted uses of the Tower Facility including Licensee's Approved Equipment, and the Licensed Space are further described in section 4 of this Agreement and Exhibit A attached hereto.

### IV. FEES & TERM

Monthly License Fee: \$3,000.00 per month (\$36,000 annually) \_\_\_\_\_\_, adjusted on the anniversary of the Commencement Date of this Agreement and on each anniversary thereafter during the Initial Term and during any Renewal Terms by the "Annual Escalator". The Annual Escalator shall be three percent (3%) per year.

Site Inspection Fee : \_\_\_\_\_.

Electricity will be provided by \_\_\_\_\_Licensor or \_\_\_X Licensee. If electricity for operation of Approved Equipment is to be provided by Licensor, with the cost of such electricity to be paid by Licensee at cost subject to adjustment pursuant to Section 5(b). If electricity for operation of Approved Equipment is to be provided by Licensee, all cost of such electricity and installation costs are the sole responsibility of Licensee.

Initial Term: A period of five (5) years beginning on the Commencement Date. The "**Commencement Date**" shall be <u>February 1, 2017</u>

Renewal Terms: Additional periods of five (5) years each.

### V. TERMS & CONDITIONS

The attached terms and conditions are incorporated herein by this reference.

### VI. OTHER PROVISIONS:

Notwithstanding anything to the contrary in this Agreement, the offer expressed to Licensee in this Agreement shall automatically become null and void with no further obligation by either party hereto if a structural analysis of the Tower Facility completed after the execution of this Agreement by Licensor but before the commencement of the installation of Licensee's Approved Equipment indicates that the Tower Site is not suitable for Licensee's Approved Equipment unless Licensor and Licensee mutually agree that structural modifications or repairs shall be made to the Tower Site on mutually agreeable terms.

- A) In no event shall Licensee's use of the Tower Facility, or operation of any of its equipment thereon, be conducted in a manner that interferes with Licensor's lighting system located on any of the towers, building systems, or related facilities. In the event that such interference does occur, Licensee shall be solely responsible to reimburse Licensor for any and all costs required to modify and/or upgrade Licensor's lighting system, to comply with all necessary FAA/FCC regulations, as a result of said interference. In the event that Licensee's equipment causes interference as described in this paragraph, Licensee shall have the option of terminating this License Agreement immediately without penalty and shall not be required to pay any costs to modify or upgrade Licensor's lighting system(s).
- B) In the event that Licensor determines a Shared Site Interference Study is required, Licensor and Licensee agree and acknowledge that this Agreement shall be contingent upon a satisfactory result of said Shared Site Interference Study.

LICENSOR:	LICENSEE:	
Ву:	Ву:	_
For MCHD - Licensor		
	Print Name:	
Ву:		
For City of Conroe - Licensor	Title:	
Date:	Date:	_

### TERMS AND CONDITIONS

- 1. **DEFINITIONS.** Capitalized terms defined in the body of this Agreement are indexed by location on Appendix I attached hereto. Capitalized terms used in Agreement but not defined herein are defined in Appendix I.
- 2. GRANT OF LICENSE. Subject to the other terms of this Agreement, Licensor hereby grants Licensee a non-exclusive license to install, maintain and operate the Approved Equipment at the Licensed Space. All Approved Equipment shall be and remain Licensee's personal property throughout the Term of this Agreement. Licensor shall maintain the communication facility located on the Tower Facility in good order and repair, wear and tear, damage by fire, the elements or other casualty excepted. In no event shall Licensee's license as granted herein include rights to use in any fashion the air space above the Approved Equipment, and Licensor reserves the right to install, construct and/or operate additional improvements or equipment of Licensor or others above Licensee's Approved Equipment, including Licensee's shelter (commonly referred to as "stacking"), provided that such additional improvements or equipment do not materially and adversely interfere with the access to and operation of the Approved Equipment, including Licensee's shelter. Licensee is not required to utilize a stackable shelter, provided that, if Licensee opts to install a shelter that is not stackable and if Licensor receives an offer to license the air space above the Licensee's non-stackable shelter by a proposed subsequent user, Licensor may, at its election, upon 30 days prior written notice require the Licensee to replace such non-stackable shelter with a stackable shelter of a comparable size, provided that the proposed subsequent user agrees in writing to be wholly responsible for the cost of the Licensee's shelter replacement. Licensor grants Licensee a right of access to the Tower Facility 24 hours per day, 7 days per week during the Term and a designated location for the installation of Licensee's utilities over, under or across the Tower Facility (collectively, "Easement"). Licensee shall be responsible for any and all damage or loss that results from the installation of any cables or utility wires by Licensee or any company or person retained by Licensee (including a public utility company), including, without limitation, any damage or loss that results from the accidental cutting of utility wires or cables of any other party operating at the Tower Facility. Licensor shall provide Licensee with one set of keys and/or codes to access the Tower Facility. Licensee shall be responsible for ensuring that Licensor has, at all times, a complete and accurate written list of all employees and agents of Licensee who have been provided the keys or access codes to the Tower Facility. Licensor shall have the right to continue to occupy the Tower Facility and to grant rights to others for the Tower Facility in its sole discretion. Licensee shall have no property rights or interest in the Tower Facility or the Easement by virtue of this Agreement.
- 3. **EXHIBITS.** In the event of inconsistency or discrepancy between (a) <u>Exhibit A</u> and <u>Exhibit B</u> hereto, <u>Exhibit A</u> shall govern.
- 4. USE. Licensee shall be permitted the non-exclusive right to install, maintain, operate, service, modify and/or replace its Approved Equipment at the Licensed Space, which Approved Equipment shall be utilized for the transmission and reception of wireless voice and data communications signals (such transmission and reception to be solely within the Permitted Frequencies and, if applicable within the spectrum licensed to Licensee by the FCC). If as of the Effective Date, Licensee's wireless business consists of a one-way network which requires only that signals be transmitted from the Tower Facility, then notwithstanding the foregoing sentence, Licensee's use of Tower Facility under this Agreement shall be limited to the transmission of wireless voice and data communications signals. Licensee's permitted use with respect to the Licensed Space shall be limited solely to that enumerated in this section, and, except pursuant to separate agreement with Licensor, no person or entity other than Licensee shall have the right to install, maintain or operate its equipment or transmit or receive communications at, or otherwise use, the Licensed Space.

### 5. LICENSE FEES; TAXES; ASSESSMENTS.

- (a) **Monthly License Fee**. The Monthly License Fee, shall be payable in advance on the first day of each calendar month during the Term beginning upon the Commencement Date. If the Commencement Date is not the first day of a calendar month, the Monthly License Fee for any partial month shall be prorated on a daily basis.
- (b) Utilities. All utility services installed on the Tower Facility for the use or benefit of Licensee shall be made at the sole cost and expense of Licensee and shall be separately metered from Licensor's utilities. Licensee shall be solely responsible for extending utilities to the Tower Facility as necessary for the operation of the Approved Equipment and for the payment of utility charges including connection charges and security deposits incurred by Licensee. Licensee shall obtain and pay the cost of telephone connections, the installation of which shall be in compliance with the procedures for installation and maintenance of Approved Equipment set forth herein.
- (c) Taxes. Licensee shall be responsible for the payment of any applicable taxes, fees or governmental assessments against any equipment, personal property and/or improvements owned, leased or operated by Licensee or directly associated with Licensee's use of the Licensed Space. Except as provided immediately hereinafter, If applicable, Licensor shall pay all real property taxes Licensor is obligated to pay. Licensee shall reimburse Licensor for any increases in real property taxes which are assessed as a direct result of Licensee's improvements to or Approved Equipment located on the Tower Facility within 30 days of Licensee's request for such reimbursement. Upon Licensee's request, Licensor shall provide to Licensee of the documentation from the taxing authority, reasonably acceptable to Licensee, indicating the increase is due to Licensee's improvements or Approved Equipment.
- (d) **Payment Address**. All payments due under this Agreement shall be made to Licensor at Licensor's Remittance Address as more particularly shown on page 1 of this Agreement or such other address as Licensor may notify Licensee of in writing.

### 6. TERM.

- (a) Initial Term. The Initial Term of this Agreement shall be as specified in section IV.
- (b) Renewal Term. The term of this Agreement may be extended for each of the Renewal Terms as specified on page 1 of this Agreement, provided that at the time of each such renewal, (1) Licensee is not in default hereunder and no condition exists which if left uncured would with the passage of time or the giving of notice result in a default by Licensee hereunder and (2) the original Licensee identified in section IV of this Agreement has not assigned, sublicensed, subleased or otherwise transferred any of its rights hereunder except to, if at all, a Permitted Affiliate (as defined in section 19 herein). Provided that the foregoing conditions are satisfied, this Agreement shall automatically renew for each successive Renewal Term unless either Party notifies the other in writing of it's intention not to renew this Agreement at least 180 days prior to the end of the then existing Term.
- (c) Holdover Term. If Licensee fails to remove the Approved Equipment at the expiration of the Term without a written agreement, such failure shall be deemed to extend the terms of this Agreement on a month-to-month basis under the same terms and conditions herein except that (1) a Monthly License Fee shall be due on or before the first day of every calendar month during such month-to-month term in an amount equal to 150% of the Monthly License Fee in effect for the last month of the Term ("Holdover Fee"), such Holdover Fee to escalate annually on the anniversary of the Commencement Date by an amount equal to 6% of the Holdover Fee

in effect for the month immediately prior to the month in which escalation takes place, and (2) the month-to-month extension shall be terminable upon 15 days' prior written notice from either Licensor or Licensee to the other; provided, however, nothing contained herein shall grant Licensee the unilateral right to extend the Term of this Agreement after the expiration of the Term. In addition to the Monthly License Fee payable to Licensor in the event of an extension under this subsection 6(c), Licensee agrees to indemnify and hold Licensor harmless from any Damages arising out of or in connection with the extension, the operation of the Approved Equipment at the Tower Facility and Licensee's failure to perform all of its obligations under this Agreement at the termination or earlier expiration of this Agreement.

- 7. LIMITED COMMON EXPENSES. Licensee and Licensor acknowledge that a portion of the License Fee is attributable to the following costs, as applicable: (1) all common expenses incurred for the operation, maintenance, repair and replacement of common facilities at the Tower Facility including, without limitation, fences, gates, access roads, and the Tower; (2) all expenses incurred for the operation, maintenance, repair and replacement associated with any building or shelter in which Licensee licenses space from Licensor, including, without limitation, the physical structure of the building, HVAC system, and common utility expenses; and (iii) all expenses incurred for the operation, maintenance, repair and replacement associated with any generator, or other backup power source owned by the Licensor to which Licensee is connected, including, without limitation, fuel expenses (collectively, the "Maintenance Expenses"). Licensor may review the Maintenance Expenses annually, and, if, as the result of such review, Licensor determines, in its sole discretion, the aggregate Maintenance Expenses incurred at the Tower Facility by Licensor have increased by more than 10% over such Maintenance Expenses as of the License Commencement Date or as of the date of the last License Fee increase resulting from increased Maintenance Expenses, Licensor may, but is not required to, impose an additional fee for Licensee's share of such an increase in the Maintenance Expenses in an amount equal to Licensee's pro rata share at the Tower Facility. Licensee's pro rata share shall be determined by dividing "1" by the number of users on the Tower Facility as of the date each such additional fee is assessed. If such a fee is imposed, Licensor shall adjust the License Fee to include such fee and shall notify Licensee in writing of such increase in the License Fee. Any such change in the License Fee resulting from an increase in the Maintenance Expenses will take effect with the next payment of the License Fee coming due after Licensee's receipt of such notice. Licensor's election not to conduct such a Maintenance Expenses review in any given year during the term of a Schedule shall not operate as a waiver of Licensor's right to conduct such a review and adjust the License Fee accordingly in any other such year. In addition to the foregoing, in the event that Licensee licenses space in a building or equipment shelter owned by Licensor, Licensee shall reimburse Licensor for its proportionate share of any common expenses, repairs or maintenance of such building or shelter (based upon the number of licensees utilizing such building or shelter during the subject period) that the Licensor bears with respect to the applicable building, including, without limitation, air conditioning, common utilities, and repair of the building structure and roof. All such payments shall be made by Licensee in addition to the payment of the License Fee and paid within 30 days after receipt of a statement setting forth the amount payable for third party costs incurred, which statement shall be accompanied by reasonably sufficient backup information, if applicable, so as to enable Licensee to verify the information contained in such statement.
- 8. SITE INSPECTION. Before the date of any modifications to or installation of additional Approved Equipment, Licensee shall pay Licensor the Site Inspection Fee as defined on page 1 of this Agreement. In the event that Licensor installs such modified or additional Approved Equipment, Licensor shall waive the Site Inspection Fee with respect to such installation. Licensee acknowledges that any Site Inspection performed by Licensor of Licensee's installation is for the sole purpose and benefit of the Licensor and its affiliates, and Licensee shall not infer from or rely on any inspection by Licensor as assuring Licensee's installation complies with any applicable federal, state or local laws, ordinances, rules and regulations, that the installation was performed

in a good, workmanlike manner or that such installation will not cause impermissible or unlawful interference.

9. LABELING. Licensee shall identify the Approved Equipment (unless such cabinet is located in a building owned by Licensee) with labels permanently affixed thereto, indicating Licensee's name, contact phone number, and installation date. Licensee's coaxial cables shall be labeled at both the top and bottom of the Tower. If Licensee fails to so identify the Approved Equipment, Licensor may, in its sole discretion, declare Licensee to be in default of its obligations under this Agreement, terminate electric power to the Approved Equipment and remove the Approved Equipment from the Tower, or Licensor may label the Approved Equipment and assess against Licensee a fee based upon the hourly cost of labeling the equipment ("Labeling Fee"). The Labeling Fee shall become immediately due and payable upon receipt of invoice from the Licensee's failure to properly label its Approved Equipment. If Licensor is unable to identify the Equipment as belonging to Licensee as a result of Licensee's failure to label the Approved Equipment, Licensor is unable to identify the Equipment, Licensor shall not be responsible to Licensee for any Damages incurred by Licensee arising from the interruption of Licensee's service caused by Licensor.

### 10. IMPROVEMENTS BY LICENSEE.

- (a) Installation and Approved Vendors. Prior to the commencement of any construction or installation work (the "Work") on the Tower Facility, Licensee shall submit to Licensor for review and approval, which approval shall not be unreasonably withheld, detailed plans and specifications accurately describing all aspects of the proposed Work. Licensee shall provide notice to Licensor no less than 5 days prior to the date upon which Licensee intends to commence any construction or installation at the Tower Facility, together with a construction schedule, so Licensor has the opportunity to be present during any such installation or construction. Licensee shall not commence Work on the Tower Facility until Licensor issues to Licensee a Notice to Proceed (NTP). Licensor shall issue a NTP only upon request from the Licensee and receipt of the following complete and accurate documentation: (1) evidence that any contingencies set forth in the approval of Licensee's Application have been satisfied; (2) evidence that Licensee has obtained all required governmental approvals including, but not limited to, zoning approvals, building permits, and any applicable environmental approvals including copies of the same; (3) a copy of the plans and specifications that have been approved by Licensor for the proposed equipment installation; (4) evidence that any contractors other than Licensor that will be performing work on the Tower Facility are on Licensor's approved vendor list, with valid and current worker's compensation and general liability insurance certificates on file with Licensor naming Licensor as an additional insured and which otherwise satisfy the insurance coverage requirements set forth in section 15(d) of this Agreement; and (5) a construction schedule. Notwithstanding anything to the contrary in this Agreement, Licensor reserves the right, in its sole discretion, to refuse to permit any person or company to climb the Tower.
- (b) Structural Analysis/Interference Analysis. Prior to the commencement of any Work on the Tower Facility by or for the benefit of the Licensee, Licensor may, in its reasonable discretion, perform or cause to be performed a structural analysis or require a professional engineer's certified letter to determine the availability of capacity at the Tower Facility for the modification of any Approved Equipment and/or additional equipment at the Licensed Space by Licensee. Licensee agrees to remit payment to Licensor for all reasonable costs and expenses incurred by Licensor for such structural analysis or professional engineer's certified letter ("Structural Analysis Fee") within 30 days following receipt of an invoice from Licensor. The foregoing payment shall be at Licensor's prevailing rates for the performance of same or the amount Licensor's vendor is then charging Licensor, as applicable. Prior to the commencement of any construction or installation on the Tower Facility by or for the benefit of the Licensee and/or the

modification of the Licensee's Permitted Frequencies propagated from the Licensed Space, Licensor may elect to perform a shared site interference study ("**SSIS**") and Licensee shall pay Licensor a fee based upon the cost of the study ("**SSIS Fee**"). This fee shall be payable at the time of Licensee's Application or immediately upon a determination by Licensor that a SSIS is required. In the event a SSIS is performed after the execution of this Agreement by Licensor but prior to the installation of Licensee's Approved Equipment, and such SSIS indicates that the proposed installation of Licensee's Approved Equipment on the Tower is acceptable, such an indication in no way relieves the Licensee of its obligations under section 11 herein.

(c) Equipment; Relocation, Modification, Removal. Licensor hereby grants Licensee reasonable access to the Licensed Space for the purpose of installing and maintaining the Approved Equipment and its appurtenances. Except as otherwise provided, Licensee shall be responsible for all site Work to be done on the Licensed Space pursuant to this Agreement. Licensee shall provide all materials and shall pay for all labor for the construction, installation, operation, maintenance and repair of the Approved Equipment. Licensee shall not construct, install or operate any equipment or improvements on the Tower Facility other than those which are described on Exhibit A, alter the Permitted Frequencies, or alter the operation of the Approved Equipment. Licensee shall submit an Application, utilizing Licensor's then current form, to request the right to replace or modify its Approved Equipment, alter the Permitted Frequencies or increase the Ground Space, which Application shall be accompanied by a Relocation Application Fee. Licensor shall evaluate for approval the feasibility of Licensee's request, which approval shall be in Licensor's sole discretion. Licensee acknowledges that any such relocation or modification of the Approved Equipment may result in an increase in the Monthly License Fee. An amendment to this Agreement shall be prepared to reflect each addition or modification to Licensee's equipment to which Licensor has given its written consent and the resulting increase in the Monthly License Fee, if any. Licensee shall have the right to remove all Equipment at Licensee's sole expense on or before the expiration or earlier termination of the License provided Licensee repairs any damage to the Tower Facility or the Tower caused by such removal. Within 30 days of the expiration or termination of this Agreement for any reason, Licensee shall: (1) remove the Approved Equipment and any other property at the Tower Facility of Licensee from the Licensed Space at Licensee's sole risk, cost, and expense; (2) deliver the Licensed Space in substantially the same and in as good a condition as received (ordinary wear and tear excepted); and (3) repair any damage caused by the removal of the Approved Equipment within 10 days of the occurrence of such damage. If Licensee fails to timely pay the Holdover Fee and/or does not remove its Approved Equipment within 30 days after the expiration or termination of this Agreement, (1) the Approved Equipment shall be deemed conclusively and absolutely abandoned by Licensee and anyone claiming by, through, or under Licensee, except for Hazardous Materials and waste and Approved Equipment containing Hazardous Materials and waste, which must be removed by Licensee from the Licensed Space and Easement prior to the expiration or earlier termination of this Agreement; and (2) Licensor shall have the right to remove the Approved Equipment at Licensee's expense and dispose of such Approved Equipment in any manner Licensor so elects, and Licensee shall reimburse Licensor for its expenses upon demand without off-set.

### 11. RF INTERFERENCE/ USER PRIORITY.

- (a) **Definitions.** For purposes of this section 11, the following capitalized terms shall have the meanings set forth herein:
  - (i) **Interference** includes any performance degradation, misinterpretation, or loss of information to a radio communications system caused by unwanted energy emissions, radiations, or inductions, but shall not include permissible interference as defined by the FCC, and in addition, with regard to Unlicensed Frequencies, congestion.

- (ii) Licensed Frequencies are those certain channels or frequencies of the radio frequency spectrum that are licensed by the FCC in the geographic area where the Tower Facility is located.
- (iii) A **Licensed User** is any user of the Tower Facility, including Licensee, which transmits and/or receives Licensed Frequencies at the Tower Facility, but only with respect to such Licensed Frequencies.
- (iv) A Priority User is any Licensed User of the Tower Facility that holds a priority position in relationship to Licensee for protection from Interference, as determined in this section 11, which status is subject to change as set forth herein.
- (v) A Subsequent User is any user of the Tower Facility that holds a subordinate position in relationship to Licensee for protection from Interference, as determined in this section 11, which status is subject to change as set forth herein.
- (vi) **Unlicensed Frequencies** are those certain channels or frequencies of the radio frequency spectrum that are not licensed by the FCC and are available for use by the general public in the geographic area where the Tower Facility is located.
- (vii) An **Unlicensed User** is any user of the Tower Facility, including Licensee, which transmits and/or receives Unlicensed Frequencies at the Tower Facility, but only with respect to such Unlicensed Frequencies.
- (b) Information. Licensee shall cooperate with Licensor and with other lessees, licensees or occupants of the Tower Facility for purposes of avoiding Interference and/or investigating claims of Interference. Upon request, Licensee, within 10 days of Licensor's request, shall provide Licensor with a list of Licensee's transmit and receive frequencies and Approved Equipment specifications necessary to resolve or investigate claims of Interference.
- (c) Unlicensed Frequencies. Notwithstanding any other provision contained herein, as among Licensor, Licensee and other users of the Tower or Tower Facility, (1) an Unlicensed User shall have no priority with respect to any other FCC Unlicensed Users with respect to Interference; and (2) an Unlicensed User's rights and obligations with respect to such Interference shall be determined and governed by FCC Rules and Regulations and any other Applicable Law. Licensor expressly disclaims any and all warranties and accepts no responsibility for management, mediation, mitigation or resolution of Interference among FCC Unlicensed Users operating at the Tower Facility and shall have no liability therefor.
- (d) Licensed Frequencies. Subject to FCC Rules and Regulations and other Applicable Law, the Parties acknowledge and agree that the accepted industry standard for priority protection from Interference between multiple Licensed Users has been based on the priority of occupancy of each user to another user of the Tower or Tower Facility, which priority within Licensor has been based on submittal of its collocation Application by any user, including Licensee. Should Application of FCC Rules and Regulations and other Applicable Law not resolve any claims of Interference consistent with subsections 11(e), 11(f) and 11(g) below, as among Licensor, Licensee and other users of the Tower Facility, (i) each Licensed User's priority shall be maintained so long as the Licensed User does not change the equipment and/or frequency that it is entitled to use at the Tower Facility at the time of its initial occupancy (Licensee's occupancy for the purpose of this subsection 11(d) expressly extends back to the date Licensee first used or occupied this Tower Facility which date precedes the Effective Date hereof); and (ii) Licensee acknowledges and agrees that if Licensee replaces its Approved Equipment or alters the radio frequency of the Approved Equipment to a frequency range other than as described on page 1 of this Agreement, Licensee will lose its priority position for protection from Interference with regard to Approved Equipment operating at the

new frequency in its relationship to other Licensed Users which are in place as of the date Licensee replaces its Approved Equipment or alters its radio frequency, consistent with this section 11.

### (e) Correction.

(i) Licensee. Licensee agrees not to cause Interference with the operations of any other user of the Tower or Tower Facility and to comply with all other terms and provisions of this section 11 imposed upon Licensee. If Licensor determines, in its reasonable discretion based on standard and accepted engineering practices, that Licensee's Approved Equipment is causing Interference to the installations of Licensor or a Priority User, Licensee shall, within 48 hours of notification from Licensor, commence such actions as are necessary to mitigate or eliminate the Interference, with the exception of ceasing Licensee's operations. If Licensee cannot mitigate or eliminate such Interference within the 48 hour period. Licensor may file a complaint with the FCC (currently the FCC's Enforcement Bureau, Spectrum Enforcement Division) or if such other user of the Tower Facility which is subject to Interference from the Licensee's Approved Equipment is a Priority User, then upon the request of such Priority User consistent with Licensor's contractual obligations owed to the Priority User, Licensor may require that Licensee turn off or power down its interfering Approved Equipment and only power up or use such Approved Equipment during off-peak hours specified by Licensor in order to test whether such Interference continues or has been satisfactorily eliminated. If Licensee is unable to resolve or eliminate, to the satisfaction of Licensor, such Interference within 30 days from Licensee's initial notification thereof, Licensee will immediately remove or cease operations of the interfering Approved Equipment and Licensee shall have the right terminate this License Agreement immediately without penalty or damages.

(ii) <u>Licensor</u>. Upon the request of Licensee, Licensor hereby covenants to take commercially reasonable efforts to prohibit a Subsequent User from causing Interference with the operations of Licensee to the extent Licensee is a Priority User pursuant this section 11. If Licensor determines, in its reasonable discretion based on standard and accepted engineering practices, that a Subsequent User's equipment is causing Interference to the installations of Licensee, upon Licensee's request, Licensor shall, within 48 hours of request, commence such actions as are necessary to eliminate the Interference, with the exception of ceasing Subsequent User's operations. In the event that such interference as described in this paragraph can not be corrected to the satisfaction of Licensee, Licensee shall have the right terminate this License Agreement immediately without penalty or damages.

(iii) <u>Government Users</u>. Notwithstanding the foregoing, if another user of the Tower or Tower Facility is a governmental entity, Licensor shall give such governmental entity written notice of the Interference within 5 Business Days of Licensor's determination that such action is reasonably necessary. Licensor shall have the right to give the governmental entity 5 Business Days, or more as specified in the governmental site or occupancy agreement or as required by Applicable Law, from the receipt of such notice prior to Licensor being required to take any actions required by this subsection 11 (e) to cure such Interference.

(f) FCC Requirements Regarding Interference. Nothing herein shall prejudice, limit or impair Licensee's rights under Applicable Law, including, but not limited to, FCC Rules and Regulations to redress any Interference independently of the terms of this section 11. Notwithstanding anything herein to the contrary, the provisions set forth in this section 11 shall be interpreted in a manner so as not to be inconsistent with Applicable Law, including, but not limited to, FCC Rules and Regulations and nothing herein relieves Licensee from complying with all Applicable Laws governing the propagation of radio frequencies and/or radio frequency interference. The Parties acknowledge that currently FCC Rules and Regulations govern the obligations of wireless telecommunication service providers with respect to the operation of equipment and use of frequencies. Consequently, the provisions set forth in this section 11 are expressly subject to CFR, Title 47, including but not limited to Part 15, et seq, governing Radio Frequency Devices; Part 20, et seq, governing commercial mobile radio services; Part 24, et seq, governing personal communications services; and Part 90, et seq, governing private land mobile radio services. In addition, in accordance with good engineering practice and standard industry protocols, licensees employ a wide range of techniques and practices, including those involving the use of proper types of equipment as well those related to the adjustment of operating parameters, in a mutually cooperative effort to identify and mitigate sources of Interference. The obligation of licensees, including, but not limited to, private paging, specialized mobile radio services, cellular radiotelephone service and personal communications services, to avoid Interference is set forth in 47 CFR Part 90, Subpart N -Operating Requirements, §90.403(e). Claims of Interference are ultimately cognizable before the FCC's Enforcement Bureau, Spectrum Enforcement Division. Licensee shall observe good engineering practice and standard industry protocols, applying such commercially reasonable techniques as constitute best practices among licensees, in the deployment of their frequencies and the operation of the Approved Equipment. If Licensee deploys its frequencies or operates the Approved Equipment in a manner which prevents any other user of the Tower or Tower Facility from decoding signal imbedded in their licensed frequencies such that the Spectrum Enforcement Division makes a determination that the Licensee is the cause of the Interference and Licensee fails or refuses to mitigate or eliminate the Interference within the time and manner proscribed by the Spectrum Enforcement Division, Licensee shall be in default of this Agreement and the remedies set forth in section 22 shall apply.

- (g) Public Safety Interference. As of the Commencement Date, Licensor and Licensee are aware of the publication of FCC Final Rule, Private Land Mobile Services; 800 MHz Public Safety Interference Proceeding, FC 04-168, *Federal Register*. November 22, 2004 (Volume 69, Number 224), Rules and Regulations, Page 67823-67853 ("Final Rule"). Claims of Interference made by or against users which are public safety entities shall be in compliance with the Final Rule as and when effective, or otherwise in accordance with FCC Rules and Regulations.
- (h) AM Detuning. The parties acknowledge that the FCC Rules and Regulations govern the obligations of Licensee with respect to the operation of the Approved Equipment. Consequently, the provisions set forth in this Agreement are expressly subject to the FCC Rules and Regulations, including, but not limited to 47 C.F.R. §§ 27.63, 22.371 and 73.1692. Licensee agrees, at Licensee's sole cost, to comply with the foregoing as well as any and all other FCC rules, regulations and public guidance relating to AM detuning as such provisions currently exist or are hereafter modified. Licensee shall be fully responsible for any pre and/or post installation testing for AM interference at the Tower Facility and for the installation of any new detuning apparatus or the adjustment of any existing detuning apparatus that may be necessary to prevent adverse effects on the radiation pattern of any AM station caused by the modification of or additions to the Approved Equipment. Licensee shall provide Licensor with written proof of such compliance. In the event that Licensee determines that pre or postinstallation testing for AM interference is not required at the Tower Facility, such a determination shall be at Licensee's sole risk. If Licensee or Licensor receives a complaint of interference from an AM broadcast station after a Tower is modified to accommodate Licensee, Licensee shall eliminate such interference within 30 calendar days of the receipt of such complaint. Licensee's failure to eliminate such interference within such 30 day period shall constitute a default under this Agreement and Licensor shall have the right to eliminate such interference at Licensee's expense. Licensee further agrees to indemnify Licensor, to the extent permitted by law and to the extent appropriations have been set aside by Licensee's Board of Directors therefore, in the event that Licensee's failure to comply with the FCC Rules and Regulations prior to installation/modification of the Approved Equipment results in any administrative investigation, proceeding or adjudication with respect to Licensor. In the event

that Licensee is unable to eliminate the interference described in this paragraph without obstructing Licensee's own operations and use of this tower, Licensee shall have the right to terminate this License Agreement immediately without penalty or damages.

**12. SITE RULES AND REGULATIONS**. Licensee agrees to comply with the reasonable rules and regulations established from time to time at the Tower Facility by Licensor, which may be modified by Licensor from time to time upon receipt by Licensee of such revised rules and regulations. Such rules and regulations will not unreasonably interfere with Licensee's use of the Licensed Space under this Agreement.

### 13. CASUALTY; CONDEMNATION.

- (a) Casualty. In the event the Tower or other portions of the Tower Facility are destroyed or so damaged so as to materially interfere with Licensee's use and occupancy thereof, Licensor or Licensee shall be entitled to elect to cancel and terminate this Agreement on the date of destruction of that portion of the Tower Facility and any unearned Monthly License Fee paid in advance of such date shall be refunded by Licensor to Licensee within thirty (30) days of the termination date of this Agreement. Notwithstanding the foregoing, Licensor may elect to restore the Tower Facility, in which case Licensee and Licensor shall remain bound hereby but Licensee shall be entitled to an abatement of the Monthly License Fee during the loss of use. The restoration of the Tower Facility must be sufficiently completed to allow Licensee to utilize the Tower Facility for its designated purposes within 180 days. If the Tower Facility is not so restored within such 180 day time period, then Licensee's sole remedy shall be to terminate this Agreement upon written notice to Licensor.
- (b) Condemnation. If the whole or a substantial part of the Tower Facility shall be taken by any public authority under the power of eminent domain or in deed or conveyance in lieu of condemnation so as to materially interfere with Licensee's use thereof and benefits therefrom, then Licensor or Licensee shall have the right to terminate this Agreement. Any unearned Monthly License Fee paid in advance of such termination shall be refunded by Licensor to Licensee within 30 days following the termination of this Agreement. Licensee agrees not to make a claim to the condemning authority for any condemnation award to the extent such claim shall diminish or affect the award made to Licensor with regard to such condemnation.
- 14. COMPLIANCE WITH LAWS. Licensor shall be responsible for compliance with any marking and lighting requirements of the FAA and the FCC applicable to the Tower Facility, provided that if the requirement for compliance results from the presence of the Approved Equipment on the Tower, Licensee shall pay the costs and expenses therefor (including any lighting automated alarm system so required). Licensee has the responsibility of carrying out the terms of Licensee's FCC license with respect to tower light observation and notification to the FAA if those requirements imposed on Licensee are in excess of those required of Licensor. Notwithstanding anything to the contrary in this Agreement, Licensee shall at all times comply with all Applicable Laws and ordinances and all rules and regulations of municipal, state and federal governmental authorities relating to the installation, maintenance, location, use, operation, and removal of the Approved Equipment and other alterations or improvements authorized pursuant to the provisions of this Agreement.

#### **15. INDEMNIFICATION; INSURANCE.**

- (a) Mutual Indemnity. To the extent permitted by law and subject to the mutual waiver of subrogation set forth in section 27, Licensee and Licensor each indemnifies the other against and holds the other harmless from any and all costs, demands, Damages, suits, expenses, or causes of action (including reasonable attorneys fees and court costs) which arise out of the use and/or occupancy of the Licensed Space by the indemnifying party. This indemnity does not apply to any Claims arising from the negligence, gross negligence, or intentional misconduct of the Indemnified Party. The indemnities contained herein expressly extend back to the date Licensee first used or occupied this Tower Facility which date precedes the Effective Date hereof.
- (b) Limits on Indemnification. Neither party shall be responsible or liable to any of the foregoing Indemnified Parties for any Damages arising from any claim to the extent attributable to any acts or omissions of other licensees or users occupying the Tower Facility or for any structural or power failures or destruction or damage to the Tower Facility except to the extent caused by the sole, joint, or concurrent negligence, gross negligence, or willful misconduct of such party. The limitations on indemnification contained herein expressly extend back to the date Licensee first used or occupied this Tower Facility which date precedes the Effective Date hereof.
- (c) Survival. The provisions of this section 15 shall survive the expiration or earlier termination of this Agreement with respect to any events occurring on or before expiration or termination of same whether or not Claims relating thereto are asserted before or after such expiration or termination.
- (d) **Insurance.** Licensor and Licensee shall keep in full force and effect, during the Term of this Agreement, insurance coverage in accordance with Appendix II attached hereto.
- **16. LIMITATION OF PARTIES' LIABILITY**. NEITHER LICENSOR NOR LICENSEE SHALL BE RESPONSIBLE FOR, AND HEREBY WAIVES ANY INCIDENTAL OR CONSEQUENTIAL DAMAGES INCURRED RESULTING FROM (1) LICENSEE'S USE OR LICENSEE'S INABILITY TO USE THE TOWER FACILITY, OR (2) DAMAGE TO THE OTHER'S EQUIPMENT.
- 17. DISCLAIMER OF WARRANTY. LICENSOR HEREBY EXPRESSLY DISCLAIMS ALL WARRANTIES OF MERCHANTABILITY AND FITNESS FOR A PARTICULAR PURPOSE ASSOCIATED WITH THE TOWER FACILITY OR THE TOWER. LICENSEE HEREBY ACCEPTS THE TOWER FACILITY "AS IS, WHERE IS, WITH ALL FAULTS."

18. NOTICES. All notices, demands, approvals, requests and other communications shall be in writing to such party at the address listed in the introductory paragraph of this Agreement (and in each case, in the event of notice to Licensor, with a copy of such notice to City of Conroe, attention: Finance and Administration, 300 W. Davis, Conroe, Texas 77301, or at such other address as such party shall designate by notice to the other party hereto in accordance with this section 18 (the "Notice Address") and may be personally delivered; mailed, via United States certified mail, return receipt requested; or transmitted by overnight courier for next Business Day delivery, and, if not delivered personally, shall be deemed to be duly given or made 2 Business

Days after deposit with the applicable carrier or courier. Notices will be deemed to have been given upon either receipt or rejection.

19. ASSIGNMENT; SUBLEASING. Licensee may not assign this Agreement as a whole, or any portion of Licensee's rights, title, and interests hereunder without Licensor's prior written consent; provided, however, that Licensor's consent will not be required for an assignment to (1) any person or entity which is directly or indirectly (through one or more subsidiaries) controlled by, controlling or under common control with Licensee, (2) is the successor or surviving entity by a merger or consolidation of such entity, or (3) purchases substantially all the assets of Licensee (collectively, "Permitted Affiliate"). In no event may Licensee sublet, sublease, or permit any other similar use of the Tower Facility or Licensed Space by any other party. Any permitted assignee shall expressly assume, and become bound by, all of Licensee's obligations under this Agreement. Licensor may freely assign, transfer, or sublease this Agreement and, in such event, Licensor shall be relieved of all of its obligations under this Agreement from and after the date of such assignment, transfer, or sublease. Licensee shall pay Licensor an reasonable hourly fee, which may include attorney time if necessary, in each instance in which Licensee requests Licensor to consent to an assignment of this Agreement or in which Licensee seeks an estoppel certificate, nondisturbance agreement, subordination agreement or other similar agreement to defray the administrative cost incurred by Licensor to process such requests, prepare and process any necessary documentation, and modify its database and other information systems to reflect any such agreement. Such fee is due upon receiving such bill by licensee and failure to pay such fee is considered a default of this Agreement. Notwithstanding anything to the contrary, Licensor may condition its consent to any assignment, on among other things, (1) requiring that the assignee execute a new form of license agreement so long as the Monthly License Fee and Initial and Renewal Terms of such agreement are consistent with those set forth in this Agreement, and (2) requiring the assignee to demonstrate that it maintains at the time of such assignment, as evidenced by current financial statements provided to Licensor, a financial position reasonably demonstrating the ability of such assignee to meet and perform the obligations of Licensee hereunder through the unexpired balance of the then current Initial Term or Renewal Term. Any purported assignment by Licensee in violation of the terms of this Agreement shall be void. This Agreement shall be binding upon the successors and permitted assigns of both Parties.

### 20. RESERVED.

21. DEFAULT. The occurrence of any of the following instances shall be considered to be a default or a breach of this Agreement by Licensee: (1) any failure of Licensee to pay the Monthly License Fee, or any other charge for which Licensee has the responsibility of payment under this Agreement, within 10 days of the date following written notice to Licensee from Licensor, or its designee, of such delinguency, it being understood, however, that Licensor is obligated to provide such notice only one time for each defaulting issue, and the second instance of the failure to pay the Monthly License Fee or any other charge shall be an immediate default without notice to Licensee if not paid within 10 Business Days of the date when due; (2) any failure of Licensee to perform or observe any term, covenant, provision or condition of this Agreement which failure is not corrected or cured by Licensee within 30 days of receipt by Licensee of written notice from Licensor, or its designee, of the existence of such a default; except such 30 day cure period shall be extended as reasonably necessary to permit Licensee to complete a cure so long as Licensee commences the cure within such 30 day cure period and thereafter continuously and diligently pursues and completes such cure; (3) failure of Licensee to abide by the interference provisions as set forth in section 11; (4) Licensee shall become bankrupt, insolvent or file a voluntary petition in bankruptcy, have an involuntary petition in bankruptcy filed against Licensee which cannot be or is not dismissed by Licensee within 60 days of the date of the filing of the involuntary petition, file for reorganization or arrange for the appointment of a receiver or trustee in bankruptcy or reorganization of all or a substantial portion of Licensee's assets, or Licensee makes an assignment for such purposes for the benefit of creditors; (5) this Agreement or Licensee's interest herein or Licensee's interest in the Tower Facility are executed upon or attached by any legal proceeding; (6) the imposition of any lien on the Approved Equipment except as may be expressly authorized by this License, or an attempt by Licensee or anyone claiming through Licensee to encumber Licensor's interest in the Tower Facility, and the same shall not be dismissed or otherwise removed within 10 Business Days of written notice from Licensor to Licensee.

- 22. REMEDIES. In the event of a default or a breach of this Agreement by Licensee and after the Licensee's failure to cure the same within the time allowed Licensee to cure such default, if applicable, then Licensor may, in addition to all other rights or remedies Licensor may have hereunder at law or in equity, (1) terminate this Agreement by giving written notice to the Licensee, stating the date upon which such termination shall be effective, accelerating and declaring to be immediately due and payable the then present value of all Monthly License Fees and other charges or fees which would have otherwise been due Licensor absent a breach of the Agreement by Licensee, discounted by an annual percentage rate equal to 3%, (2) terminate electrical power to the Approved Equipment, and/or (3) remove the Approved Equipment without being deemed liable for trespass or conversion and store the same at Licensee's sole cost and expense for a period of 30 days after which the Approved Equipment, other than Hazardous Materials, will be deemed conclusively abandoned if not claimed by Licensee. Licensor shall not be responsible for any damage to Licensee's equipment resulting from removal. Licensee shall pay all reasonable attorney's fees, court costs, removal and storage fees, and other items of cost reasonably incurred by Licensor in recovering the Monthly License Fee or other fee or charge. Licensee shall not be permitted to claim the Approved Equipment until Licensor has been reimbursed for removal, storage fees, and any other fees due and owing under the terms of this Agreement. No endorsement or statement on any check or letter accompanying a check for payment of any monies due and payable under the terms of this Agreement shall be deemed an accord and satisfaction, and Licensor may accept such check or payment without prejudice to its right to recover the balance of such monies or to pursue any other remedy provided by law or in this Agreement. Licensor shall accept any such partial payment for the account of Licensee. Past due amounts under this Agreement will bear interest from the date upon which the past due amount was due until the date paid at the maximum rate allowed by law. In addition, Licensee shall be assessed a late payment fee equal to 25% of the then-current Monthly License Fee for any payment or reimbursement due to Licensor under this Agreement which is overdue by ten (10) days or more and such fee shall be assessed for each 30 day period thereafter that any such amount (or portion thereof) remains unpaid.
- 23. GOVERNMENTAL APPROVALS; PERMITS. In the event that any governmental permit, approval or authorization required for Licensor's use of, operation of, or right to license space to Licensee at the Tower Facility is terminated or withdrawn by any governmental authority or third party as part of any governmental, regulatory, or legal proceeding, Licensor may terminate this Agreement. Licensee hereby agrees that in the event of a governmental or legal order requiring the removal of the Approved Equipment from the Tower, the modification of the Tower, or the removal of the Tower, Licensee shall remove the Approved Equipment promptly, but in no event later than the date required by such order, at Licensee's sole cost and expense. Licensor shall cooperate with Licensee in Licensee's efforts to obtain any permits or other approvals that may be necessary for Licensee's installation and operation of the Approved Equipment, provided that Licensor shall not be required to expend any funds or undertake any liability or obligation in connection with such cooperation. Licensor may elect to obtain such required approvals or permits on Licensee's behalf, at Licensee's sole cost and expense. In no event may Licensee encourage, suggest, participate in or permit the imposition of any restrictions or additional obligations whatsoever on the Tower Facility or Licensor's current or future use or ability to license space at the Tower Facility as part of or in exchange for obtaining any such approval or permit. In the event that Licensee's shelter or cabinets are installed above a third-party or Licensor-owned shelter or building, Licensee shall be solely responsible for obtaining any required approvals, or

permits in connection with such shelter or cabinet installation, excepting the consent of other users at the Tower Facility.

### 24. REPLACEMENT OF TOWER/RELOCATION OF APPROVED EQUIPMENT.

- (a) Replacement of Tower. Licensor may, at its election, replace or rebuild the Tower or a portion thereof. Such replacement will (1) be at Licensor's sole cost and (2) not result in an interruption of Licensee's communications services beyond that which is necessary to replace the new Tower. Licensee may establish a temporary facility on the Tower Facility to provide such services as Licensee deems necessary during any such construction by Licensor so long as adequate space is then available. The location of such temporary facilities shall be subject to Licensor's approval. At the request of either Party, Licensor and Licensee to the new Tower Facility.
- 25. EMMISIONS. If antenna power output ("RF Emissions") is presently or hereafter becomes subject to any restrictions imposed by the FCC or other governmental agency for RF Emissions standards on Maximum Permissible Exposure ("MPE") limits, or if the Tower Facility otherwise becomes subject to federal, state or local rules, regulations, restrictions or ordinances, Licensee shall comply with Licensor's reasonable requests for modifications to the Approved Equipment which are reasonably necessary for Licensor to comply with such limits, rules, regulations, restrictions or ordinances and Licensor shall use commercially reasonable efforts to cause all other licensees of the Tower Facility to promptly comply. If Licensor requires an engineering evaluation or other power density study be performed to evaluate RF Emissions compliance with MPE limits, then all reasonable costs of such an evaluation or study shall be paid proportionately by Licensee and all other licensees of the Tower within 30 days of Licensor's request therefor. If said study or a study sponsored by any governmental agency indicates that RF Emissions at the Tower Facility do not comply with MPE limits, then Licensee and Licensor, each for itself, shall immediately take any and all steps necessary to ensure that it is individually in compliance with such limits, up to and including cessation of operation, until a maintenance program or other mitigating measures can be implemented to comply with MPE and in addition, Licensor shall use commercially reasonable efforts to cause all other licensees of the Tower to take similar steps necessary to ensure that they are individually in compliance with such limits.
- 26. **ENVIRONMENTAL.** Licensee covenants that it will not use, store, dispose, or release any Hazardous Substances on the Property in violation of Applicable Law. Licensee agrees to indemnify and save harmless Licensor, to the extent permitted by law and to the extent appropriations have been set aside by Licensee's Board of Directors therefore, against any and all Claims, liabilities, causes of action, Damages, orders, judgments, and clean-up costs arising from Licensee's breach of any the covenants contained in this section 26. The obligations of Licensee to indemnify Licensor pursuant to this section 26 shall survive the termination or expiration of this Agreement. The indemnities contained herein expressly extend back to the date Licensee first used or occupied this Tower Facility which date precedes the Effective Date hereof.

### 27. SUBROGATION.

(a) Waiver. Licensor and Licensee waive all rights against each other and any of their respective consultants and contractors, agents and employees, for Damages caused by perils to the extent covered by the proceeds of the insurance provided herein, except such rights as they may have to the insurance proceeds. All insurance policies required under this Agreement shall contain a waiver of subrogation provision under the terms of which the insurance carrier of a Party waives all of such carrier's rights to proceed against the other Party. Licensee's insurance policies shall provide such waivers of subrogation by endorsement. The Licensee shall require by appropriate agreements, written where legally required for validity, similar waivers from its contractors and subcontractors. A waiver of subrogation shall be effective as to a person or entity even though that person or entity would otherwise have a duty of indemnification, contractual or otherwise, did not pay the insurance premium directly or indirectly, and whether or not the person or entity had an insurable interest in the property damaged.

- (b) Mutual Release. Notwithstanding anything in this Agreement to the contrary, Licensor and Licensee each release the other and its respective affiliates, employees and representatives from any Claims by them or any one claiming through or under them by way of subrogation or otherwise for damage to any person or to the Tower Facility and to the fixtures, personal property, improvements and alterations in or on the Tower Facility that are caused by or result from risks insured against under any insurance policy carried by each and required by this Agreement, provided that such releases shall be effective only if and to the extent that the same do not diminish or adversely affect the coverage under such insurance policies and only to the extent of the proceeds received from such policy.
- 28. **GOVERNING LAW, VENUE, SEVERABILITY**. This Agreement shall be governed by the laws of the State of Texas. Any litigation in any way relating to this Agreement shall be brought in State Court in a District Court in Montgomery County, Texas. If any provision of this Agreement is found invalid or unenforceable under judicial decree or decision, the remaining provisions of this Agreement shall remain in full force and effect. Any approval, consent, decision, or election to be made or given by a Party may be made or given in such Party's sole judgment and discretion, unless a different standard (such as reasonableness or good faith) is provided for explicitly.
- 29. **FINANCING AGREEMENT**. Licensee may, upon written notice to Licensor, mortgage or grant a security interest in the Approved Equipment to any such mortgagees or holders of security interests including their successors and assigns. No such security interest shall extend to, affect or encumber in any way the interests or property of Licensor.
- 30. MISCELLANEOUS. Upon Licensor's written request, Licensee shall promptly furnish Licensor with complete and accurate information in response to any reasonable request by Licensor for information about any of the Approved Equipment or utilities utilized by Licensee at the Tower Facility or any of the channels and frequencies utilized by Licensee thereon. Either Licensor or Licensee may be referred to herein as a "Party" and both Licensor and Licensee together may be referred to herein as the "Parties". Upon the termination or expiration of this Agreement, Licensee shall immediately upon the request of Licensor deliver a release of any instruments of record evidencing such Agreement. Notwithstanding the expiration or earlier termination of the Agreement, sections 15, 16, 17, and 26 shall survive the expiration or earlier termination of the Agreement. No waiver of any of the provisions of this Agreement shall constitute a waiver of any other provision herein (whether or not similar), nor shall such waiver constitute a continuing waiver unless expressly agreed to in writing by the affected Party. This Agreement constitutes the entire agreement of the Parties hereto concerning the subject matter herein and shall supersede all prior offers, negotiations and agreements, whether written or oral. No revision of the Agreement shall be valid unless made in writing and signed by authorized representatives of both Parties. This Agreement may be executed in any number of counterparts, each of which shall be an original, but all of which together shall constitute but one instrument. The Parties agree that a scanned or electronically reproduced copy or image of this Agreement shall be deemed an original and may be introduced or submitted in any action or proceeding as a competent evidence of the execution, terms and existence of this Agreement notwithstanding the failure or inability to produce or tender an original, executed counterpart of this Agreement and without the requirement that the unavailability of such original, executed counterpart of this first be proven. Licensor hereby certifies that Licensor is not in default or breach of any of its obligations under any existing license, lease or other written or oral agreements between Licensee (including any predecessor in interest

to Licensee) and Licensor (including any predecessor in interest to Licensor) entered into for this Tower Facility, and that as of the Effective Date Licensee has no claims against Licensor under any such agreements.

31. **CONFIDENTIALITY**. Neither Party shall use the other's name, service mark or trademark in any public announcement or advertisement without the prior written consent of the other Party, which may be withheld in such Party's sole and absolute discretion.

The offer of license expressed in this Agreement shall automatically expire and become void if two unaltered counterparts of this Agreement, executed by Licensee, are not delivered to Licensor within 30 days of the Effective Date.

#### ATTACHED EXHIBITS:

Exhibit A: List of Approved Equipment and location of the Licensed Space Appendix I: Definitions Appendix II: Insurance

### Exhibit A List of Approved Equipment and location of Licensed Space

### Appendix I Defined Terms

**Affiliate(s):** Any corporation, partnership, limited liability company or other entity that (1) is controlled directly or indirectly (through one or more subsidiaries) by Licensee, or (2) is the successor or surviving entity by a merger or consolidation of Licensee pursuant to Applicable Law, (3) purchases all or substantially all of the assets of Licensee. For purposes of this definition, "*control*" means the possession of the right through the ownership of 50% or more of the shares with voting rights to effectively direct the business decisions of the subject entity.

Agreement: defined in the introductory paragraph.

Annual Escalator: defined in section IV on page 1.

**Applicable Law:** All applicable statutes, ordinances, laws, regulations and directives of any federal, state or local governmental unit, authority or agency having jurisdiction over a Licensed Space or affecting the rights and obligations of Licensor or Licensee under this Agreement, including without limitation, the Communications Act of 1934, as amended from time to time, FCC Rules and Regulations, and the rules, regulations and written policies and decisions of the FAA.

Application: defined in section IV on page 1.

Application Fee: defined in section IV on page 1.

**Approved Equipment:** the communications system, including antennas, radio equipment, cabling and conduits, shelter and/or cabinets and other personal property owned or operated by Licensee at the Licensed Space, as defined in the Exhibit A or B to this Agreement.

**Business Day:** a day other than a Saturday, Sunday or legal holiday for commercial banks under the laws of the United States or the State of Texas.

**Claims:** demands, claims, suits, actions, proceedings or investigations brought against a Person by an unrelated or unaffiliated Person.

**Commencement Date:** defined in section IV on page 1.

Connection Fee: defined in section IV on page 1.

Construction Drawings: defined in section 3.

**CPI**: The Consumer Price Index as published by the United States Department of Labor, Bureau of Labor Statistics. If such index is discontinued or revised, such other government index or computation with which it is replaced shall be used in lieu thereof.

**Damages:** debts, liabilities, obligations, losses, damages, excluding consequential or punitive damages, costs and expenses, interest (including, without limitation, prejudgment interest), penalties, reasonable legal fees, court costs, disbursements and costs of investigations, deficiencies, levies, duties and imposts.

Easement: defined in section 2.

Effective Date: defined in the introductory paragraph.

**FAA:** the United States Federal Aviation Administration or any successor federal agency established for the same or similar purpose.

**FCC:** the United States Federal Communications Commission or any successor federal agency established for the same or similar purpose.

**FCC Rules and Regulations:** All of the rules, regulations, public guidance, written policies and decisions governing telecommunications generally and wireless telecommunications specifically as promulgated and administered by the FCC, which on the Effective Date includes, but is not limited to, those administered by the Wireless Telecommunications Bureau of the FCC and more specifically referenced as the Code of Federal Regulations, title 47, parts 0 through 101, as amended.

Final Rule: defined in subsection 11(g).

**Ground Space**: The portion of the Tower Facility licensed for use by Licensee to locate a portion of the Approved Equipment thereon, in the square footage amount depicted on <u>Exhibit B</u> of each Agreement. In no event shall the Ground Space include the air space or rights above the Approved Equipment located in the Ground Space.

**Hazardous Substances:** Any hazardous material or substance which is or becomes defined as a hazardous substance, pollutant or contaminant subject to reporting, investigation or remediation pursuant to Applicable Law; any substance which is or becomes regulated by any federal, state or local governmental authority; and any oil, petroleum products and their by-products.

Holdover Fee: defined in subsection 6(c).

Indemnified Party: any Person entitled to Indemnification under section 15 hereof.

Index: defined in section 1.

**Initial Term**: defined in subsection 6(a).

**Interference**: defined in subsection 11(a)(i).

Labeling Fee: defined in Section 9.

Licensed Frequencies: defined in subsection 11(a)(ii).

**Licensed Space:** Location of the Approved Equipment on the Tower and at the Ground Space as more specifically described in Exhibits A and B attached hereto.

Licensed User: defined in subsection 11(a)(iii).

Licensee: defined in the introductory paragraph.

Licensor: defined in the introductory paragraph.

Maintenance Expenses: defined in section 7.

Monthly License Fee: defined in subsection 5(a).

MPE: defined in section 25.

Notice Address: defined in section 18.

**NTP (Notice to Proceed):** Written notice from Licensor to Licensee acknowledging that all required documentation for the construction and installation of the Approved Equipment has been received and approved by Licensor and Licensee is authorized to commence its installation of the Approved Equipment at the Licensed Space, as more particularly set forth in section 10(a) of this Agreement.

Party(ies): defined in section 30.

Permitted Affiliate: defined in section19.

Permitted Frequencies: defined in section III on page 1.

**Priority User:** defined in subsection 11(a)(iv).

**Relocation Application Fee:** defined in section IV on page 1.

Remittance Address: defined in section II of page 1.

**Renewal Term(s)**: defined in subsection 6(b).

RF Emissions: defined in section 25.

Site Inspection Fee: defined in section IV on page 1.

**SSIS:** defined in subsection 10(b).

**SSIS Fee**: defined in subsection 10(b).

**Structural Analysis Fee**: defined in subsection 10(b).

Subsequent User: defined in subsection 11 (a)(v).

**Term:** Initial Term and each Renewal Term which is effected pursuant to section 6 of this Agreement.

**Tower:** A communications or broadcast tower owned and operated by Licensor and located at the Tower Facility.

**Tower Facility:** Certain real property owned, leased, subleased, licensed or managed by Licensor shown on page 1 of this Agreement, on which a Tower owned, leased, licensed or managed by Licensor is located.

**Unlicensed Frequencies:** defined in subsection 11(a)(vi).

Unlicensed User: defined in subsection 11(a)(vii).

Utility Fee: defined in section IV on page 1.

Work: defined in subsection 10(a).

### Appendix II Insurance

- A. LICENSOR shall maintain in full force during the term of this Agreement the following insurance:
  - 1. Worker's Compensation Insurance with statutory limits in accordance with all applicable state and federal laws, and Employers' Liability Insurance with minimum limits of \$500,000.00 per accident/occurrence, or in accordance with all applicable state and federal.
  - 2. Commercial General Liability Insurance (Bodily Injury and Tower Facility Damage), the limits of liability of which shall not be less than \$1,000,000.00 per occurrence.
- B. LICENSEE shall maintain in full force during the term of this Agreement and shall cause all contractors or subcontractors performing Work on any Licensed Site prior to the commencement of any such Work on behalf of Licensee to maintain the following insurance:
  - 1. Worker's Compensation Insurance with statutory limits in accordance with all applicable state and federal laws, and Employers' Liability Insurance with minimum limits of \$500,000.00 per accident/occurrence, or in accordance with all applicable state and federal laws.
  - 2. Commercial General Liability Insurance (Bodily Injury and Tower Facility Damage), the limits of liability of which shall not be less than \$1,000,000.00 per occurrence.

The above insurance maintained by Licensee shall provide that LICENSOR will receive not less than 30 days written notice prior to any cancellation of, or material change in coverage. The insurance specified in this Item B shall contain a waiver of subrogation against LICENSOR and shall name LICENSOR as additional insured, and shall be primary over any insurance coverage in favor of LICENSOR but only with respect to and to the extent of the insured liabilities assumed by LICENSEE under this Agreement and shall contain a standard cross-liability endorsement.

C. Notwithstanding the foregoing insurance requirements, (a) the insolvency, bankruptcy, or failure of any insurance company carrying insurance for either Party, or failure of any such insurance company to pay Claims accruing, shall not be held to waive any of the provisions of this Agreement or relieve either Party from any obligations under this Agreement, and (b) the Licensor reserves the right, from time to time, to increase the required liability limits described above in Items A and/or B in accordance with then-current customary insurance requirements in the tower industry nationally.



To: Board of Directors From: Melissa Miller

**Date:** January 24, 2017

Re: Purchase of New Ventilators

### Consider and act on the purchase of forty-five (45) O-Two Medical Technologies E700 Series Transport Ventilators.

We are seeking approval to purchase 45 budgeted Series E700 Transport Ventilators. MCHD received three (3) bids in response to our RFP. The bids were evaluated and ranked. All respondents ranked equally with the exception of price. MCHD recommends the purchase of 45 E700 Transport Ventilators with E-vent Smart Mounts for \$ 215,550.00 to be made through the low bidder Henry Shein Inc. This purchase is \$ 76,950.00 under the budgeted price of \$ 292,500.00.

MCHD New Ventilator 2017 RFP Ranking					
Proposal Evaluation Form					
	Penn Care, Inc.	Bound Tree Medical	Henry Schein, Inc.		
Scale 0-2; No Mention [0] to Exceeds Requirements [2]					
Proposal Evaluation Factors					
Meet Minimum Requirements	1	1	1		
Meet product specifications	1	1	1		
Demonstrated Proposers Experience in Supplying Requested Product	2	2	2		
Meeting MCHD's Required Deadline for delivery	2	2	2		
Pricing	1	0	2		
Total Score	7	6	8		

Fiscal Impact:

Yes	No	N/A	
X			Budgeted item?
X			Within budget?
	X		Renewal contract?
	Χ		Special request?

Re:	HCAP Report
Date:	January 24, 2017
From:	Ade Moronkeji
To:	Board of Directors

#### **HCAP Applications**

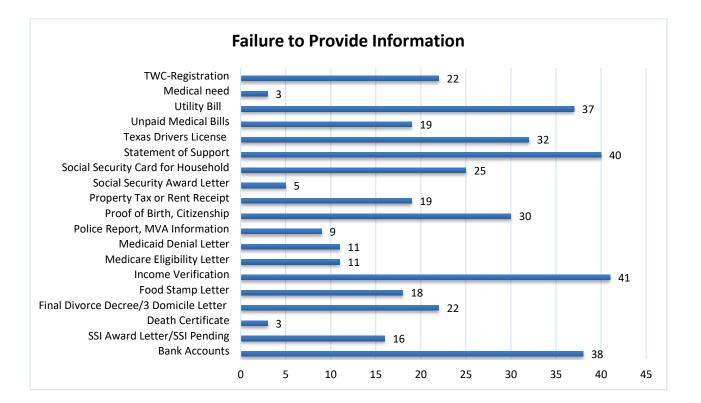
We have received and processed a total of 752 applications fiscal year to date. For this reporting month, we have a 37% denial rate. Denials are based a number of factors:

- Eligible for another payer source (Medicare, Medicaid, Market Place, etc.)
- Above 133% of FPIL
- Failure to complete application/provide information

Month	Apps. Received	Apps. Approved	Pending Apps	Deni	als
Dec - 16	238	28	122	88	37%
Nov - 16	253	42	104	107	42%
Oct - 16	261	53	119	89	34%
Sep - 16	288	46	129	113	40%
Aug - 16	311	62	122	127	41%
Jul - 16	253	45	124	84	34%
Jun - 16	278	53	112	113	41%
May - 16	218	35	92	91	42%
Apr - 16	286	41	169	76	27%
Mar-16	288	58	138	92	32%
Feb-16	280	45	158	77	28%

For the month of December, we recorded a total of 85 cases that were denied due to failure to provide additional information. The table below represents the breakdown of the documents that clients were unable to provide for eligibility determination.

- To: Board of Directors
- From: Ade Moronkeji
- **Date**: January 24, 2017
- Re: HCAP Report



To: Board of Directors

From:Ade MoronkejiDate:January 24, 2017

Re: HCAP Report

#### Analysis of applications received from local hospitals

	CRMC	Tomball	Kingwood	Memorial Hermann	St. Luke's
Dec - 16	45	5	9	2	1
Nov - 16	13	4	4	5	1
Oct - 16	17	8	10	5	3
Sep - 16	16	13	1	3	7
Aug - 16	25	7	7	2	8
Jul - 16	16	15	2	9	2
Jun - 16	27	11	5	7	0
May - 16	15	3	2	4	1
Apr - 16	24	9	6	13	9
Mar - 16	17	8	0	3	24
Feb - 16	24	9	4	14	13
Jan -16	14	7	3	23	11

### Status of hospital applications

	Approv	als	Denials		Pending Cases		Scheduled Appointments	
Dec - 16	2	3.2%	32	51.6%	28	45.2%	0	0%
Nov - 16	1	3.7%	12	44.4%	12	44.4%	2	7.4%
Oct -16	0	0%	25	58%	17	40%	1	2.3%
Sep - 16	0	0%	18	45%	22	55%	0	0%
Aug – 16	2	4.1%	26	53.1%	21	42.9%	0	0%
Jul - 16	0	0%	22	50%	22	50%	0	0%
Jun - 16	2	4%	22	44%	19	38%	7	14%
May - 16	1	4%	0	0%	23	92%	1	4%
Apr- 16	1	1.6%	19	31.1%	40	65.6%	1	1.6%
Mar- 16	2	3.8%	25	48.1%	22	42.3%	3	5.8%
Feb- 16	4	6.3%	20	31.3%	37	57.8%	3	4.7%
Jan - 16	8	13.8%	36	62.1%	12	20.7%	2	3.4%

To: Board of Directors

From: Ade Moronkeji

Date: January 24, 2017

Re: HCAP Report

**Census:** As of July 1, 2011, new applicants are required to be  $\leq$ 133% of FPIL to qualify for HCAP, the 2 clients above 133% were grandfathered into the program.

	HCAP Clients as of December 30, 2016 = 478 versus December 30, 2015 = 507												
FPIL Range 0-21% 21-50% 50-100% 100-150% Inmates 133-15						3-150%							
	FY 2016	302	63%	43	9%	98	21%	14	3%	21	4%	2	<1
	FY 2015	315	62%	51	10%	119	23%	11	2%	11	2%	2	<1

Clients who have reached the Maximum Annual Benefits of \$60,000 or 30 inpatient days

- a. FY 16/17 = 0
- b. FY 15/16 = 10
- c. FY 14/15 = 10

**Medicaider Program:** This program allows clients to be screened for 24 programs that can potentially assist them in healthcare coverage provided by multiple organizations in the county and state. MCHD provides Lone Star Family Health Center and Interfaith Community Clinic with 2 Medicaider licenses each.

For the month of December, of the 22 new cases screened and referred to HCAP:

- 13 did not respond/apply
- 8 were denied
- 1 was approved

To: Board of Directors

From:	Ade Moronkeji

Date: January 24, 2017

Re: HCAP Report

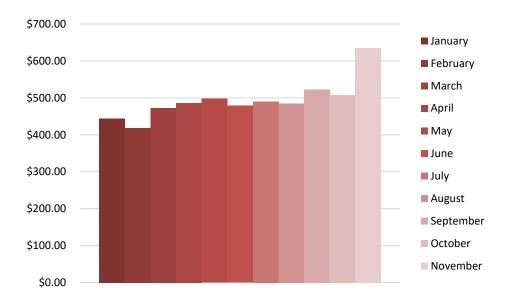
### **Prescription Benefits Services:**

Month	Applying Clients	Total Applications	Monthly Savings (AWP-16% + Dispensing Fee)
Dec-16	38	50	\$35,675.36
Nov-16	37	51	\$27,166.37
Oct-16	26	34	\$16,889.50
Sep-16	30	43	\$13,092.12
Aug-16	31	43	\$17,797.25
Jul-16	30	45	\$19,889.11
Jun-16	30	35	\$10,872.07
May-16	42	60	\$58,407.11
Apr-16	39	50	\$129,108.73
Mar-16	39	50	\$59,698.80
Feb-16	45	55	\$33,676.62
Jan-16	39	47	\$13,538.43
Dec-15	33	50	\$19,090.02

\*Patient assistance programs are run by pharmaceutical companies to provide free medications to people who cannot afford to buy their medicine.

Re:	HCAP Report
Date:	January 24, 2017
From:	Ade Moronkeji
To:	Board of Directors

### Coast2Coast Prescription Card Year-to-Date Royalty



\*We have not received the revenue for December

To: Board of Directors

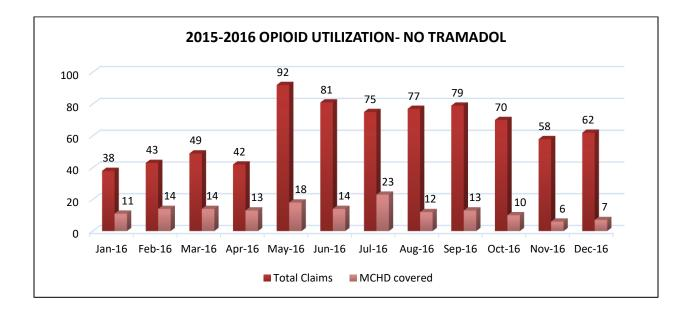
From: Ade Moronkeji

**Date**: January 24, 2017

Re: HCAP Report

### Opioid

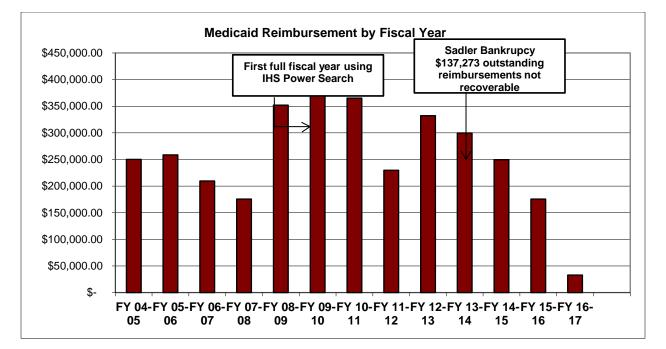
The total number of claims with no tramadol for December is 62 (73%). However, only 7 (11%) of these opioid claims were covered by MCHD. This is comparable to the previous month.

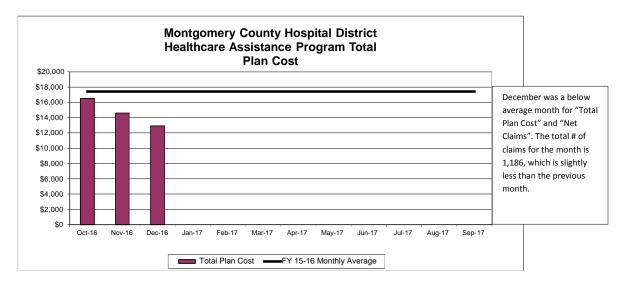


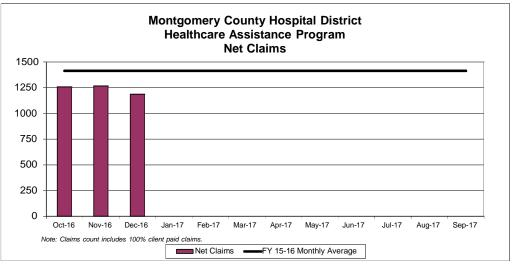
Re:	HCAP Report
Date:	January 24, 2017
From:	Ade Moronkeji
To:	Board of Directors

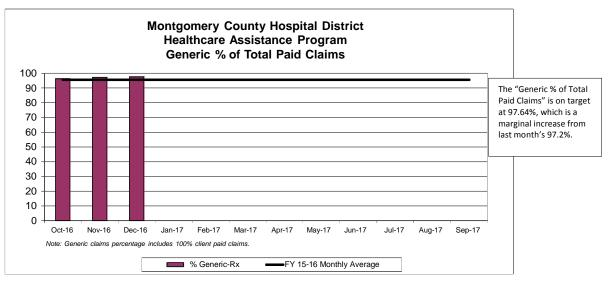
#### **Medicaid Reimbursement**

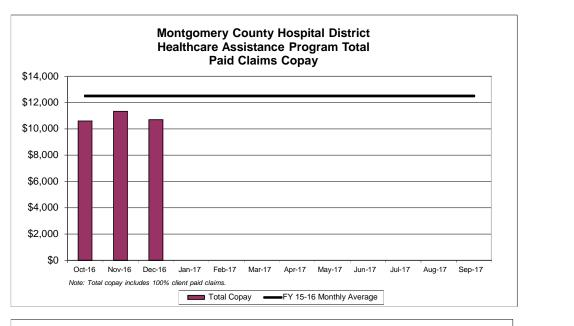
For FY 16-17 we have collected \$32,948.93 in Medicaid reimbursement. In December 10 clients were found to eligible for Medicaid and \$11,654.17 has been requested in reimbursement from the providers.

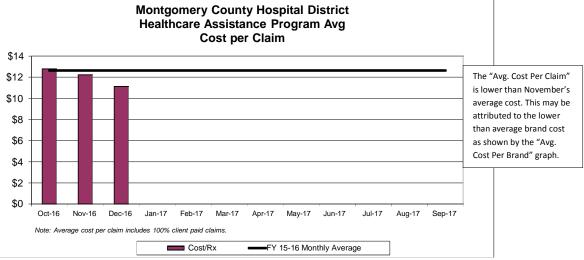


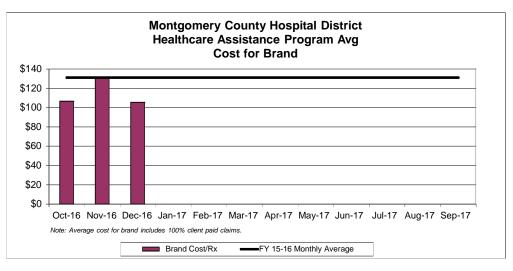


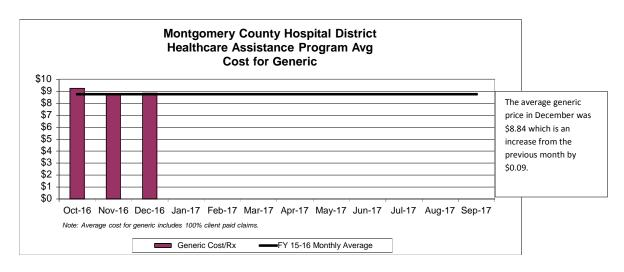


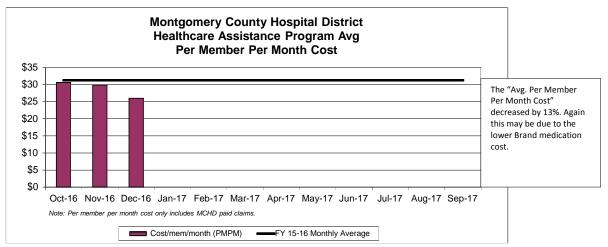












### Top 25 Therapy Classes by - MCHD Paid Claims From 12/01/2016 to 12/31/2016

Rank	Therapy Class	Total Billed
1	Anticonvulsants - Misc.	\$2,000.59
2	Insulin	\$994.69
3	Sympathomimetics	\$904.80
4	Steroid Inhalants	\$540.51
5	Proton Pump Inhibitors	\$504.75
6	Central Muscle Relaxants	\$486.21
7	Tetracyclines	\$448.85
8	HMG CoA Reductase Inhibitors	\$387.07
9	Fibric Acid Derivatives	\$365.15
10	Bronchodilators - Anticholinergics	\$333.66
11	Gout Agents	\$329.51
12	Local Anesthetics - Topical	\$306.66
13	Calcium Channel Blockers	\$277.80
14	Heparins And Heparinoid-Like Agents	\$262.94
15	Rectal Steroids	\$205.87
16	Angiotensin II Receptor Antagonists	\$205.52
17	Antihypertensive Combinations	\$204.25
18	Opioid Agonists	\$203.82
19	Thyroid Hormones	\$201.50
20	Prostatic Hypertrophy Agents	\$200.58
21	Beta Blockers Cardio-Selective	\$199.20
22	5-HT3 Receptor Antagonists	\$198.35
23	Herpes Agents	\$196.62
24	Selective Serotonin Reuptake Inhibitors (SSRIs)	\$171.35
25	Serotonin-Norepinephrine Reuptake Inhibitors (SNRIs)	\$168.84
	Grand Total	\$10,299.09



### Savings Summary Report From 12/01/2016 to 12/31/2016

Report: RPT-068 Date: 01/10/2017

### Pharmacy Solutions 120501 Mc

Montgomery Co IHCP-Retail

: ALL														
		%of	Calculated	Average	Avg	Avg	Savings		s Submitted Amounts Amt Amt Saved Pct		Savings vs Full AWP Pri		Price Saved	Pct
	# of RXs	All RXs	Total Cost	Cost/RX	Qty	Days	Requested	Saved	per RX	Saved	Full AWP	Saved	Per RX	Saved
Totals:	1191	100%	\$21,492	\$18.05	51.5	26.5	\$27,361	\$5,869	\$4.93	21.45%	\$109,680	\$88,188	\$74.05	80.40%
New RXs:	655	55.00%	\$13,436	\$20.51	58.0	24.4	\$16,600	\$3,164	\$4.83	19.06%	\$62,757	\$49,321	\$75.30	78.59%
Refill RXs:	536	45.00%	\$8,056	\$15.03	43.5	29.1	\$10,761	\$2,704	\$5.05	25.13%	\$46,923	\$38,867	\$72.51	82.83%
Generic RXs:	1159	97.31%	\$16,263	\$14.03	52.3	26.6	\$21,154	\$4,891	\$4.22	23.12%	\$103,207	\$86,944	\$75.02	84.24%
Brand Equiv RXs:	0	0%					\$0	\$0	\$0.00	0.00%				
Brand RXs:	32	2.69%	\$5,229	\$163.42	20.3	25.0	\$6,207	\$978	\$30.55	15.75%	\$6,473	\$1,244	\$38.87	19.21%
laintenance RXs:	851	71.45%	\$15,078	\$50.32	17.7	29.4	\$18,724	\$3,647	\$4.29	19.48%	\$79,366	\$64,288	\$75.54	81.00%
Non-Maint RXs:	340	28.55%	\$6,414	\$18.87	54.3	19.4	\$8,636	\$2,222	\$6.53	25.73%	\$30,314	\$23,899	\$70.29	78.84%
							1							

Savings vs. Submitted Amounts Savings vs. Full AWP Price This section compares amounts requested by the pharmacy with amounts actually billed to the plan. This section compares the full AWP price of the drug against the amount billed to the plan

Type indicate the network type of the pharmacy. Values are Retail, Mail, or All. All dollar amounts are based of Drug cost only. Brand Equiv RXs refers to brands drugs filled when a generic equivilant was available

Note

This report is based of invoice close dates.



#### Top 25 Pharmacy Dispensing - by Dollar Amount From 12/01/2016 to 12/31/2016

onk	Pharmacy Name	NABP	Br Cnt	and RXs. Amount	Gene Cnt	ric RXs. Amount	Brd E Cnt	quiv. RXs. Amount	Total		Percent o By RX		Avg Day	Avg Cost		DAW
										Count		-	Supply	Per RX		
1	WALMART PHARMACY 10-	4567472	8	\$664.51	101	873.77	0	0.00	\$1,538.28	109		11.77	26.0	\$14.11	11	
2	KROGER PHARMACY	4523064	3	\$488.45	77	843.83	0	0.00	\$1,332.28	80	6.79	10.19	23.6	\$16.65	9	
3	WALMART PHARMACY 10-	4592300	2	\$55.70	154	1,270.51	0	0.00	\$1,326.21	156	13.23	10.15	26.0	\$8.50	5	
4	WALMART PHARMACY 10-	4517148	4	\$591.71	56	625.69	0	0.00	\$1,217.40	60	5.09	9.31	27.9	\$20.29	0	
5	KROGER PHARMACY	4522997	1	\$423.80	37	274.62	0	0.00	\$698.42	38	3.22	5.34	25.9	\$18.38	3	(
6	WALMART PHARMACY 10-	4528052	1	\$333.66	40	359.07	0	0.00	\$692.73	41	3.48	5.30	26.4	\$16.90	0	
7	WALMART PHARMACY 10-	4565113	2	\$294.13	29	322.42	0	0.00	\$616.55	31	2.63	4.72	29.5	\$19.89	0	(
8	LONE STAR COMMUNITY	4534219	1	\$47.50	91	449.96	0	0.00	\$497.46	92	7.80	3.81	28.6	\$5.41	0	
9	KROGER PHARMACY	4523088	0	\$0.00	16	485.09	0	0.00	\$485.09	16	1.36	3.71	28.8	\$30.32	0	
10	KROGER PHARMACY	4569527	1	\$0.00	70	446.28	0	0.00	\$446.28	71	6.02	3.41	25.6	\$6.29	7	(
11	WALMART PHARMACY 10-	4540870	1	\$0.00	30	409.11	0	0.00	\$409.11	31	2.63	3.13	28.1	\$13.20	3	(
12	CVS PHARMACY	4536528	1	\$0.00	24	339.81	0	0.00	\$339.81	25	2.12	2.60	23.6	\$13.59	4	(
13	KROGER PHARMACY	4511704	0	\$0.00	30	320.88	0	0.00	\$320.88	30	2.54	2.45	24.3	\$10.70	1	(
14	BROOKSHIRE BROTHERS	4594974	0	\$0.00	20	313.75	0	0.00	\$313.75	20	1.70	2.40	26.7	\$15.69	0	(
15	HEB PHARMACY	4534790	0	\$0.00	27	279.96	0	0.00	\$279.96	27	2.29	2.14	25.5	\$10.37	3	(
16	SAMS PHARMACY	4517960	0	\$0.00	16	250.23	0	0.00	\$250.23	16	1.36	1.91	29.6	\$15.64	0	(
7	CVS PHARMACY	4564440	0	\$0.00	22	248.88	0	0.00	\$248.88	22	1.87	1.90	27.7	\$11.31	0	
8	WALMART PHARMACY 10-	4567042	0	\$0.00	28	243.44	0	0.00	\$243.44	28	2.37	1.86	25.5	\$8.69	1	
9	HEB PHARMACY	4527909	1	\$0.00	15	227.26	0	0.00	\$227.26	16	1.36	1.74	24.7	\$14.20	3	(

Total Dollars: % Total By RX: %Total by Ant: Avg. Qty:

s: Total calculated price for all RXs for Pharmacy (including copay) Percentage of RXs by Pharmacy vs. total RXs Percentage of dollars by Pharmacy vs. total dollars (including copay) ty: Average quantity dispensed in each RX by Pharmacy 
 Avg Day Supply:
 Average Number of days supply dispensed by Pharmacy for each RX

 Avg. Cost Per R:
 Average total price for each RX by Pharmacy (including member copay)

 Clit
 Total # of C-II Controller RXs dispensed from Pharmacy

 DAW Ovrd:
 Total # of DAW 1 (Physician) and DAW 2 (Member) Overrides

Note

This report is based on Rc Dispensing Date. Totals could change if claims or reversals are subsequently submitted and the dispensing dates are within this range. Invoices are based on period close dates and may not balance to these arrounts



#### Top 25 Pharmacy Dispensing - by Dollar Amount From 12/01/2016 to 12/31/2016

Report : RPT-157 Printed : 01/10/2017 Page: 2

Rank	Pharmacy Name	NABP	Bi Cnt	rand RXs. Amount	Gene Cnt	ric RXs. Amount	Brd E Cnt	quiv. RXs. Amount	Total Billed C	Rx Count	Percent o By RX		Avg Day Supply	Avg Cost Per RX		DAW Ovrd
20	TEXAS PROFESSIONAL	4550617	1	\$55.94	10	161.00	0	0.00	\$216.94	11	0.93	1.66	28.2	\$19.72	0	0
21	BROOKSHIRE BROTHERS	4599126	0	\$0.00	22	215.10	0	0.00	\$215.10	22	1.87	1.65	22.4	\$9.78	2	0
22	PINECROFT PHARMACY	5900611	1	\$0.00	10	176.67	0	0.00	\$176.67	11	0.93	1.35	30.0	\$16.06	3	0
23	RANDALLS PHARMACY #3054	4587690	0	\$0.00	8	124.15	0	0.00	\$124.15	8	0.68	0.95	30.0	\$15.52	0	0
24	MEDICAP PHARMACY	4524369	0	\$0.00	29	119.36	0	0.00	\$119.36	29	2.46	0.91	25.9	\$4.12	4	0
25	KROGER PHARMACY #359	5909190	0	\$0.00	16	101.28	0	0.00	\$101.28	16	1.36	0.77	30.0	\$6.33	7	0
				SUBTOTA	LFOR	FOP25 :			\$12,437.52	1006			670.28	\$341.65		
			SUBTOTA	L FOR ALL OT					\$633.34	173			700.94	\$79.66		
				тс	TAL FC	OR PLAN :			\$13,070.86	1179			1,371.22	\$421.31		
				тс	OTAL FO	OR GROUP :			\$13,070.86	1179			1,371.22	\$421.31		



#### Top 25 Physician Dispensing - by Dollar Amount From 12/01/2016 to 12/31/2016

ank	Physician Name	Br Cnt	and RXs. Amount	Gene Cnt	ric RXs. Amount		uiv. RXs. Amount	Total Billed	Rx Count	Percent of By RX		Avg Day Supply	Avg Cost Per RX		DAW Ovrd
1	BLAYLOCK, HEATHER	2	\$581.18	65	568.02	0	0.00	\$1,149.20	67	5.68	8.79	24.7	\$17.15	0	
2	DESAI, ASHESH	2	\$333.66	4	371.63	0	0.00	\$705.29	6	0.51	5.40	26.0	\$117.55	0	
3	NGUYEN, CHANH	0	\$0.00	65	617.15	0	0.00	\$617.15	65	5.51	4.72	27.1	\$9.49	1	
4	WILLIS, BRANCH	2	\$409.57	14	62.36	0	0.00	\$471.93	16	1.36	3.61	25.5	\$29.50	0	
5	PATRINELY, PATRICIA	2	\$27.55	76	422.15	0	0.00	\$449.70	78	6.62	3.44	27.4	\$5.77	2	
6	SHARPLESS, GARY	1	\$272.46	13	92.28	0	0.00	\$364.74	14	1.19	2.79	27.6	\$26.05	0	
7	FERNANDES, LAURA	1	\$329.51	4	2.90	0	0.00	\$332.41	5	0.42	2.54	30.0	\$66.48	0	
8	PERRI, ANTHONY	0	\$0.00	6	315.32	0	0.00	\$315.32	6	0.51	2.41	30.0	\$52.55	0	
9	SPRINTZ, MICHAEL	1	\$0.00	13	314.43	0	0.00	\$314.43	14	1.19	2.41	24.8	\$22.46	3	
0	AWASUM, SERGE-ALAIN	0	\$0.00	5	298.27	0	0.00	\$298.27	5	0.42	2.28	20.4	\$59.65	0	
1	ADELEYE, VICTORIA	0	\$0.00	29	293.82	0	0.00	\$293.82	29	2.46	2.25	30.0	\$10.13	0	
2	PATEL, NIMESH	0	\$0.00	5	268.56	0	0.00	\$268.56	5	0.42	2.05	30.0	\$53.71	0	
3	TIRUKKOVALLURI, SRILAKSHMI	0	\$0.00	1	262.94	0	0.00	\$262.94	1	0.08	2.01	5.0	\$262.94	0	
4	BILLAL, SHAZIA	3	\$256.58	1	0.00	0	0.00	\$256.58	4	0.34	1.96	26.8	\$64.15	3	
5	WILLIS, JONATHAN	1	\$250.93	0	0.00	0	0.00	\$250.93	1	0.08	1.92	30.0	\$250.93	0	
6	ANUGWOM, CHINASA	0	\$0.00	57	247.18	0	0.00	\$247.18	57	4.83	1.89	27.8	\$4.34	8	
7	EMERICK, CAROLYN	0	\$0.00	6	236.42	0	0.00	\$236.42	6	0.51	1.81	25.2	\$39.40	0	
8	MACDOUGALL, DANIEL	0	\$0.00	14	220.22	0	0.00	\$220.22	14	1.19	1.68	29.1	\$15.73	0	
9	NGUYEN, THAI	0	\$0.00	3	197.94	0	0.00	\$197.94	3	0.25	1.51	30.0	\$65.98	0	

Total Dollars: % Total By RX: %Total by Ant: Avg. Qty:

Iotal calculated price for all RXs for Physician (including copay)
 Percentage of RXs by Physician vs. total RXs
 Percentage of dollars by Physician vs. total dollars (including copay)
 Average quantity dispensed in each RX by Physician

 Avg Day Supply:
 Average Number of days supply dispensed by Physician for each RX

 Avg. Cost Per Rc:
 Average total price for each RX by Physician (including member copay)

 CII:
 Total # of CII Controlled RXs written by Physician

 DAW Ovrd:
 Total # of DAW 1 (Physician) and DAW2 (Member) Overrides

Note

This report is based on Rc Dispensing Date. Totals could change if claims or reversals are subsequently submitted and the dispensing dates are within this range. Invoices are based on period close dates and may not balance to these arrounts



#### Top 25 Physician Dispensing - by Dollar Amount From 12/01/2016 to 12/31/2016

Report : RPT-156 Printed : 01/10/2017 Page: 2

Rank	Physician Name	Bi Cnt	rand RXs. Amount	Gene Cnt	ric RXs. Amount	Brd E Cnt	quiv. RXs. Amount	Total Billed (	Rx Count	Percent o By RX	of Totals By Amt	Avg Day Supply	Avg Cost Per RX	C-II	DAW Ovrd
20	LE, DAVID	1	\$55.94	7	134.18	0	0.00	\$190.12	8	0.68	1.45	27.5	\$23.77	0	0
21	BONDS, LAURA	0	\$0.00	4	169.29	0	0.00	\$169.29	4	0.34	1.30	27.5	\$42.32	0	0
22	LIN, LINDA	1	\$158.94	1	9.99	0	0.00	\$168.93	2	0.17	1.29	25.0	\$84.47	0	0
23	KREIT, CAMIL	0	\$0.00	19	163.52	0	0.00	\$163.52	19	1.61	1.25	30.0	\$8.61	7	0
24	GILL, SHAZIA	0	\$0.00	1	160.97	0	0.00	\$160.97	1	0.08	1.23	30.0	\$160.97	0	0
25	DEWITZ, SCOTT	0	\$0.00	16	160.33	0	0.00	\$160.33	16	1.36	1.23	30.0	\$10.02	4	0
			SUBTOTA	L FOR 1	FOP25 :			\$8,266.19	446			667.31	\$1,504.1	2	
	SU	втота	L FOR ALL OT					\$4,804.67	733			4,461.14	\$1,569.1		
			TO	TAL FO	OR PLAN :			\$13,070.86	1179			5,128.45	\$3,073.2	26	
			тс	TAL FO	OR GROUP :			\$13,070.86	1179			5,128.45	\$3,073.2	26	



**Pharmacy Solutions** 

Top 25	Therapy Classes by- Dollar Amount
Fr	om 12/01/2016 to 12/31/2016

Report:	RPT-147
Printed:	01/10/2017
Page:	1

0501		Montgomery Co IHCP-Retail								
TAIL		Montgomery Co IHCP-Retail								
Rank	Code	Drug Class	Retail Rxs	Mail Rxs	Avg Days	Avg Rx Cost	Rx Cnt	Total Billed	Percent o By Rx	f Totals By Ar
1	7260	*Anticonvulsants - Misc.**	46	0	29.35	\$51.74	46	\$2,379.81		10
2	2710	*Insulin**	4	0	30.00	\$261.17	4	\$1,044.69	.34	
3	3940	*HMG CoA Reductase Inhibitors**	80	0	30.00	\$11.97	80	\$957.54	4 6.79	4
4	4420	*Sympathomimetics**	12	0	23.00	\$79.76	12	\$957.11	1.02	4
5	6599	*Opioid Combinations**	58	0	18.83	\$15.57	58	\$903.01	4.92	
6	7510	*Central Muscle Relaxants**	39	0	28.46	\$19.98	39	\$779.13	3 3.31	3
7	8515	*Platelet Aggregation Inhibitors**	20	0	30.00	\$38.04	20	\$760.76	6 1.7	
8	4927	*Proton Pump Inhibitors**	38	0	30.00	\$18.99	38	\$721.57	3.22	3
9	3320	*Beta Blockers Cardio-Selective**	57	0	29.74	\$9.86	57	\$562.13	3 4.83	2
10	4440	*Steroid Inhalants**	2	0	30.00	\$280.26	2	\$560.51	.17	2
11	3920	*Fibric Acid Derivatives**	19	0	29.21	\$29.22	19	\$555.16	5 1.61	2
12	3400	*Calcium Channel Blockers**	42	0	30.00	\$12.50	42	\$524.90	3.56	2
13	0400	*Tetracyclines**	6	0	30.00	\$82.24	6	\$493.46	6.51	2
14	6510	*Opioid Agonists**	25	0	22.40	\$18.19	25	\$454.68	3 2.12	1
15	2799	*Antidiabetic Combinations**	3	0	30.00	\$150.88	3	\$452.63	.25	1
16	2810	*Thyroid Hormones**	40	0	30.00	\$11.06	40	\$442.33		1
17	8673	*Ophthalmic Integrin Antagonists**	1	0	30.00	\$432.65	1	\$432.65		1
18	5816	*Selective Serotonin Reuptake Inhibitors (SSRIs)**	35	0	30.00	\$11.13	35	\$389.55		1
19	4410	*Bronchodilators - Anticholinergics**	3	0	20.00	\$124.67	3	\$374.02		1
20	6800	*Gout Agents**	4	0	30.00	\$88.29	4	\$353.15		1
21	3699	*Antihypertensive Combinations**	23	0	30.00	\$14.75	23	\$339.16	6 1.95	1
22	9085	*Local Anesthetics - Topical**	2	0	20.50	\$160.83	2	\$321.66		1
23	6110	*Amphetamines**	2	0	30.00	\$158.56	2	\$317.12	2.17	1
24	3610	*ACE Inhibitors**	63	0	29.37	\$4.87	63	\$306.87		1
25	5420	*Urinary Antispasmodics - Beta-3 Adrenergic Agonists**	1	0	30.00	\$301.62	1	\$301.62	.08	1
		SUBTOTAL FOR TOP 25 :	625	0	700.85	\$2,388.78	625	\$15,685.22		
		SUBTOTAL FOR ALL OTHER CLASSES :	554	0	2,346.54	\$2,891.90	554	\$8,063.80		
		TOTAL FOR PLAN:	1179	0	3,047.39	\$5,280.68	1179	\$23,749.02		
		TOTAL FOR GROUP :	1179	0	3,047.39	\$5,280.68	1179	\$23,749.02		
		No	ote							
Avg Rx Total I	Cost: A	Theraputic Classification for the drug class werage amount per script for the drug cost and dispense fee only Total amount of the drug cost and dispense fee			nsing dates are	ate. Totals could within this range. not balance to thes	Invoices a	re based on perio		

### AGENDA ITEM # 16

Consider and act on Healthcare Assistance Program claims from Non-Medicaid 1115 Waiver providers processed by Boon-Chapman (Mrs. Wagner, Chair-Indigent Care Committee)

### Montgomery County Hospital District Summary of Claims Processed Through (TPA) Boon-Chapman For the Period 12/16/2016 through 01/19/17

Disbursement Date	Board Reviewed	•	ts Made to All Other dors (Non-UPL)
December			
December 1, 2016	Yes	\$	82,586.25
December 8, 2016	Yes	\$	44,466.70
December 15, 2016	Yes	\$	35,919.79
December 22, 2016	No	\$	-
December 28, 2016	No	\$	86,698.33
Total November Payments - MTD		\$	249,671.07
Monthly Budget - December 2016		\$	410,951.00
January			
January 5, 2017	No	\$	77,478.20
January 12, 2017	No	\$	23,600.95
January 19, 2017	No	\$	66,478.33
January 26, 2017	No	\$	-
Total December Payments - MTD		\$	167,557.48
Monthly Budget - December 2016		\$	410,951.00

Note: Payments made may differ from the amounts shown in the financial statements due to accruals and/or other adjustments.

# AGENDA ITEM #17

Consider and act on ratification of voluntary contributions to the Medicaid 1115 Waiver program of Healthcare Assistance Program claims processed by Boon Chapman.

# Montgomery County Hospital District Summary of Claims Processed Through (TPA) Boon-Chapman For the Period 12/01/2016 through 12/31/2016

Disbursement Date	Value of Services Provided by CRMC and Affiliated Providers		
December Voluntary Contribution for Medicaid 1115 Waiver Program	\$	255,885.00	
Budgeted Amount December 2016	\$	255,885.00	
Over / (Under) Budget	\$	-	

# AGENDA ITEM # 17

#### Montgomery County Hospital District

Financial Dashboard for December 2016

(dollars expressed in 000's)

	Dec 2016	Dec 2015	Var	Var %		Legend
Cash and Investments	31,277	26,034	5,243	20.1%	Green	Favorable Variance
					Red	Unfavorable Variance

		December	2016		Year to Date				
Income Statement	Act	Bud	Var	Var %	Act	Bud	Var	Var %	
Revenue									
Tax Revenue	16,144	15,103	1,041	6.9%	18,815	18,395	420	2.3%	
EMS Net Revenue	532	969	(437)	-45.1%	1,493	2,877	(1,384)	-48.1%	
Other Revenue	114	184	(70)	-38.0%	413	525	(112)	- <b>21.3%</b>	
Total Revenue	16,790	16,256	534	3.3%	20,721	21,797	(1,076)	-4.9%	
Expenses									
Payroll	2,263	2,219	44	2.0%	6,538	6,681	(143)	<b>-2.1%</b>	
Operating	1,184	1,271	(87)	-6.8%	2,823	3,547	(724)	-20.4%	
Indigent Healthcare	505	667	(162)	-24.3%	1,431	2,001	(570)	-28.5%	
Total Operating Expenses	3,952	4,157	(205)	-4.9%	10,792	12,229	(1,437)	-11.8%	
Capital	764	505	259	51.3%	1,032	902	130	14.4%	
Total Expenditures	4,716	4,662	54	1.2%	11,824	13,131	(1,307)	-10.0%	
Revenue Over / (Under) Expenses	12,074	11,594	480	4.1%	8,897	8,666	231	2.7%	

Tax Revenue: Tax Revenue exceeds budget by \$420k YTD.

EMS Net Revenue: EMS Net Revenue is running below budget YTD. Year-to-date billable trips are running higher than the same period last year (approximately 102 per day compared to 94); however, the provision for bad debt is running greater than expected. This is related to the "tail" of the previous higher fee schedule that was in place until the end of September. Most of the bad debt write-offs pertaining to the previous fee schedule have been processed. EMS Net Revenue should begin to trend more closely to budget in January and February.

Other Revenue: Year-to-date, other revenue is less than budget primarily due to 1115 Waiver revenue. We are experiencing lower than expected billable encounters due to a larger "carry-over" of patients from the previous delivery year to the current year. These patients are not requiring as high a level of care as a newly enrolled patient. This process is cyclical and is expected to level out over the course of the year.

Payroll: Overall, Payroll is \$143k under budget year-to-date. At this time, several departments are under budget primarily due to having open positions. In addition, Health & Benefits is less than budget. To the contrary, the TCDRS Plan expense is \$41k higher than budget YTD. This is primarily a timing issue.

Operating Expenses: Generally, Operating Expenses are under budget year-to-date across the board.

Indigent Care Expenses: In general, Indigent Healthcare Expenses are running less than budget due to fewer clients utilizing the HCAP program than anticipated in the budget.

Capital Expenditures: Year-to-date, Capital Expenditures are \$129k more than budget. This variance mainly originates in Building Improvements and is related to FY 2016 activity. This will be adjusted in January. Capital expenditures for vehicles are less than budget YTD due to timing of ambulance remounts and the purchase of a Community Paramedicine van.

# Montgomery County Hospital District Balance Sheet

# As of December 31, 2016

		Fund 10 12/31/2016	Fund 14 12/31/2016	Total 12/31/2016
ASSETS				
Cash and Equivalents				
10-000-10100	Petty Cash-AdmBS	\$1,950.00	\$0.00	\$1,950.00
10-000-11101	Capital Replacement-WF-BS	\$91,914.54	\$0.00	\$91,914.54
10-000-11401	Operating Account-WF-BS	\$2,106,029.83	\$0.00	\$2,106,029.83
10-000-11451	HCAP Disbursement-WF-BS	\$6,827.30	\$0.00	\$6,827.30
10-000-11701	Tax Revenue-WF-BS	\$1,603,897.48	\$0.00	\$1,603,897.48
10-000-13100	Texpool-District-BS	\$9,354,959.93	\$0.00	\$9,354,959.93
10-000-13300	Investments-WF Bank-BS	\$3,727,084.02	\$0.00	\$3,727,084.02
10-000-13400	TexStar Investment Pool-BS	\$9,344,936.71	\$0.00	\$9,344,936.71
10-000-13500	Investments-Raymond James, IncBS	\$6,501,521.09	\$0.00	\$6,501,521.09
10-000-13600	Investments-WF-Spec. Liquidity Fund-BS	\$3,090,959.42	\$0.00	\$3,090,959.42
	Total Cash and Equivalents	\$35,830,080.32	\$0.00	\$35,830,080.32
Receivables				
10-000-14100	A/R-EMS Billings-BS	\$8,070,419.60	\$0.00	\$8,070,419.60
10-000-14200	Allowance for Bad Debts-BS	(\$4,210,726.19)	\$0.00	(\$4,210,726.19)
10-000-14300	A/R-Other-BS	\$9,073,344.74	\$0.00	\$9,073,344.74
10-000-14305	A/R Employee-BS	\$28,878.25	\$0.00	\$28,878.25
10-000-14525	Receivable from Component Unit-BS	\$144,065.00	\$0.00	\$144,065.00
10-000-14700	Taxes Receivable-BS	\$19,079,398.14	\$0.00	\$19,079,398.14
10-000-14750	Allowance for bad debt-tax rev-BS	(\$356,277.00)	\$0.00	(\$356,277.00)
	Total Receivables	\$31,829,102.54	\$0.00	\$31,829,102.54
Other Assets				
10-000-14800	Deposits-BS	\$108,996.00	\$0.00	\$108,996.00
10-000-14900	Prepaid Expenses-BS	\$147,548.79	\$0.00	\$147,548.79
10-000-15000	Inventory-BS	\$607,430.24	\$0.00	\$607,430.24
14-000-18100	Deferred Compensation-BS	\$0.00	\$145,420.39	\$145,420.39
	Total Other Assets	\$863,975.03	\$145,420.39	\$1,009,395.42
	TOTAL ASSETS	\$68,523,157.89	\$145,420.39	\$68,668,578.28
LIABILITIES				
Current Liabilities				
10-000-20500	Accounts Payable-BS	\$808,419.11	\$0.00	\$808,419.11
10-000-20600	Accounts Payable-Other-BS	\$67,122.08	\$0.00	\$67,122.08
10-000-21000	Accrued Expenditures-BS	\$1,764,654.49	\$0.00	\$1,764,654.49
10-000-21400	Accrued Payroll-BS	\$385,934.36	\$0.00	\$385,934.36
10-000-21525	P/R-United Way Deductions-BS	\$5,608.95	\$0.00	\$5,608.95
10-000-21585	P/R-Flexible Spending-BS-BS	\$2,259.93	\$0.00	\$2,259.93
10-000-21590	P/R-Premium Cancer/Accident-BS	\$93.99	\$0.00	\$93.99
10-000-21595	P/R-Health Savings-BS-BS	\$6,965.04	\$0.00	\$6,965.04
10-000-21650	TCDRS Defined Benefit Plan-BS	\$357,815.54	\$0.00	\$357,815.54
14-000-23100	Due to Participants-BS	\$0.00	\$145,420.39	\$145,420.39
	Total Current Liabilities	\$3,398,873.49	\$145,420.39	\$3,544,293.88
Deferred Liabilities				
10-000-23000	Deferred Tax Revenue-BS	\$18,723,121.14	\$0.00	\$18,723,121.14
10-000-23000 10-000-23200	Deferred Tax Revenue-BS Deferred Revenue-BS	\$18,723,121.14 \$54,642.81	\$0.00 \$0.00	\$18,723,121.14 \$54,642.81

# Montgomery County Hospital District Balance Sheet

# As of December 31, 2016

		Fund 10 12/31/2016	Fund 14 12/31/2016	Total 12/31/2016
CAPITAL				
10-000-30225	Assigned - Open Purchase Orders-BS	\$632,450.00	\$0.00	\$632,450.00
10-000-30400	Nonspendable - Inventory-BS	\$607,430.24	\$0.00	\$607,430.24
10-000-30700	Nonspendable - Prepaids-BS	\$147,548.79	\$0.00	\$147,548.79
10-000-30802	Restricted - NACCHO Grant Funds Remaining-BS	\$1,204.81	\$0.00	\$1,204.81
10-000-32001	Committed - Uncompensated Care-BS	\$7,580,000.00	\$0.00	\$7,580,000.00
10-000-32002	Committed - Capital Replacement-BS	\$1,890,760.00	\$0.00	\$1,890,760.00
10-000-32003	Committed - Capital Maintenance-BS	\$170,583.00	\$0.00	\$170,583.00
10-000-32004	Committed - Catastrophic Events-BS	\$5,000,000.00	\$0.00	\$5,000,000.00
10-000-39000	Unassigned Fund Balance-MCHD-BS	\$30,316,543.61	\$0.00	\$30,316,543.61
	TOTAL CAPITAL	\$46,346,520.45	\$0.00	\$46,346,520.45
	TOTAL LIABILITIES AND CAPITAL	\$68,523,157.89	\$145,420.39	\$68,668,578.28

#### Montgomery County Hospital District Preliminary Income Statement - Actual vs. Budget

#### For the Period Ended December 30, 2016

		Current Month Actual	Current Month Budget	Current Month Variance	YTD Actual	YTD Budget	YTD Variance	Total Annual Budget	% YTD Annual Budget	Annual Budget Remaining
Revenue										
Tax Revenue 40000	Ten Denema	16 007 200 40	15 042 272 00	1,043,927.49	19 (99 (0( 21	19 215 014 00	472 792 21	25 072 441 00	51.95%	17 284 744 70
40100	Tax Revenue Delinquent Tax Revenue	16,087,299.49 42,803.48	15,043,372.00 42,793.00	1,043,927.49	18,688,696.21 96,459.65	18,215,914.00 136,500.00	472,782.21 (40,040.35)	35,973,441.00 404,245.00	23.86%	17,284,744.79 307,785.35
40100	Penalties and Interest	13,575.82	16,578.00	(3,002.18)	29,641.61	42,464.00	(12,822.39)	323,218.00	9.17%	293,576.39
Total Tax Revenue		16,143,678.79	15,102,743.00	1,040,935.79	18,814,797.47	18,394,878.00	419,919.47	36,700,904.00	51.27%	17,886,106.53
EMS Net Revenue										
43100	EMS - Advanced Life Support Revenue	1,683,302.88	1,415,976.00	267,326.88	4,807,189.41	4,202,251.00	604,938.41	16,671,974.00	28.83%	11,864,784.59
43200	EMS - Basic Life Support Revenue	360,534.47	380,533.00	(19,998.53)	1,088,286.60	1,129,324.00	(41,037.40)	4,480,470.00	24.29%	3,392,183.40
43300	Transfer Service Fees	29,797.27	71,149.00	(41,351.73)	73,366.58	211,152.00	(137,785.42)	837,722.00	8.76%	764,355.42
43400	Non-Transport Fees	34,523.41	24,599.00	9,924.41	104,496.30	73,004.00	31,492.30	289,636.00	36.08%	185,139.70
43500 43520	Contractual Allowance Provision for Bad Debt	(539,105.20) (1,065,494.35)	(567,677.00) (378,451.00)	28,571.80 (687,043.35)	(1,546,129.29) (3,103,582.60)	(1,684,719.00) (1,123,145.00)	138,589.71 (1,980,437.60)	(6,683,940.00) (4,455,956.00)	23.13% 69.65%	(5,137,810.71) (1,352,373.40)
43520	Recovery of Bad Debt - EMS	28,701.27	23,177.00	5,524.27	69,835.51	69,531.00	304.51	278,124.00	25.11%	208,288.49
Total EMS Net Revenue	Recovery of Bad Debt - EWB	532,259.75	969,306.00	(437,046.25)	1,493,462.51	2,877,398.00	(1,383,935.49)	11,418,030.00	13.08%	9,924,567.49
			,	(10,,010120)	-,	_,,	(1,000,000,000,00)			,,,,,,,,,,,,,,,,,,,,,,,,,,,,,,,,,,,,,,,
Other Revenue										
41100	Investment Income - MCHD	6,666.37	6,667.00	(0.63)	34,062.01	20,001.00	14,061.01	80,004.00	42.58%	45,941.99
41250	Interest Income - EMS Billings	14.12	110.00	(95.88)	172.96	330.00	(157.04)	1,320.00	13.10%	1,147.04
41300	Tobacco Settlement Proceeds	0.00	0.00	0.00	0.00	0.00	0.00	400,000.00	0.00%	400,000.00
41400	Weyland Bldg. Land Lease	8,265.51	8,266.00	(0.49)	8,265.51	8,266.00	(0.49)	33,064.00	25.00%	24,798.49
41500	Miscellaneous Income	3,869.15	2,000.00	1,869.15	10,951.23	6,000.00	4,951.23	149,000.00	7.35%	138,048.77
41510 41600	Rx Discount Card Royalties Tenant Rent Income	507.50 7,481.25	400.00 7,751.00	107.50 (269.75)	1,515.00 22,443.75	1,200.00 23,253.00	315.00 (809.25)	4,800.00 93,012.00	31.56% 24.13%	3,285.00 70,568.25
41000	P.A. Processing Fees	290.00	270.00	(269.75) 20.00	820.00	23,253.00 810.00	(809.25)	3,240.00	25.31%	2,420.00
42200	Contract Revenue (Net)	290.00	270.00	0.00	0.00	0.00	0.00	29,220.00	0.00%	29.220.00
43750	1115 Waiver - Paramedicine	43,200.00	100,000.00	(56,800.00)	183,900.00	300,000.00	(116,100.00)	1,200,000.00	15.33%	1,016,100.00
43800	Education/Training Revenue	3,510.00	1,300.00	2,210.00	5,775.00	3,900.00	1,875.00	64,800.00	8.91%	59.025.00
43910	Stand-By Fees	1,200.00	0.00	1,200.00	28,050.00	28,000.00	50.00	28,000.00	100.18%	(50.00)
43920	EMS - Trauma Fund Income	0.00	12,000.00	(12,000.00)	0.00	12,000.00	(12,000.00)	12,000.00	0.00%	12,000.00
43950	Ambulance Supplemental Payment Program	0.00	0.00	0.00	0.00	0.00	0.00	2,500,000.00	0.00%	2,500,000.00
44000	Management Fee Revenue	8,333.33	8,333.00	0.33	24,999.99	25,000.00	(0.01)	100,000.00	25.00%	75,000.01
45100	Dispatch Fees	7,965.00	7,000.00	965.00	23,196.00	21,000.00	2,196.00	219,000.00	10.59%	195,804.00
45150	MDC Revenue - First Responder	0.00	3,000.00	(3,000.00)	0.00	3,000.00	(3,000.00)	44,000.00	0.00%	44,000.00
46300	Inter Local 800 Mhz	0.00	0.00	0.00	0.00	0.00	0.00	100,000.00	0.00%	100,000.00
46500	VHF Project Revenue	22,868.31	22,868.00	0.31	68,604.93	68,604.00	0.93	274,416.00	25.00%	205,811.07
49010	Sale of Assets	0.00	4,000.00	(4,000.00)	0.00	4,000.00	(4,000.00)	24,000.00	0.00%	24,000.00
Total Other Revenue		114,170.54	183,965.00	(69,794.46)	412,756.38	525,364.00	(112,607.62)	5,359,876.00	7.70%	4,947,119.62
Total Revenue		16,790,109.08	16,256,014.00	534,095.08	20,721,016.36	21,797,640.00	(1,076,623.64)	53,478,810.00	38.75%	32,757,793.64
Expenses										
Payroll Expenses										
51100	Regular Pay	1,117,721.30	1,220,069.00	(102,347.70)	3,267,711.83	3,605,355.00	(337,643.17)	14,612,005.00	22.36%	11,344,293.17
51200	Overtime Pay	411,151.61	404,526.00	6,625.61	1,109,702.65	1,193,497.00	(83,794.35)	4,815,370.00	23.05%	3,705,667.35
51300	Paid Time Off	155,963.56	0.00	155,963.56	496,177.60	106,100.00	390,077.60	106,100.00	467.65%	(390,077.60)
51400	Stipend Pay	45,914.50	27,101.00	18,813.50	103,659.89	80,458.00	23,201.89	321,703.00	32.22%	218,043.11
51500	Payroll Taxes	112,420.20	124,716.00	(12,295.80)	343,901.58	368,504.00	(24,602.42)	1,491,643.00	23.06%	1,147,741.42
51650	TCDRS Plan	192,528.52	136,273.00	56,255.52	450,577.64	409,292.00	41,285.64	1,636,159.00	27.54%	1,185,581.36
51700	Health & Dental	227,573.60	306,000.00	(78,426.40)	765,797.67	918,000.00	(152,202.33)	3,831,983.00	19.98%	3,066,185.33
Total Payroll Expenses		2,263,273.29	2,218,685.00	44,588.29	6,537,528.86	6,681,206.00	(143,677.14)	26,814,963.00	24.38%	20,277,434.14
Operating Expenses										
52000	Accident Repair	(16,465.89)	452.00	(16,917.89)	(15,465.89)	1,356.00	(16,821.89)	5,424.00	-285.14%	20,889.89
52100	Accounting/Auditing Fees	0.00	2,000.00	(2,000.00)	1,500.00	2,000.00	(500.00)	50,000.00	3.00%	48,500.00
52200	Advertising	0.00	500.00	(500.00)	288.75	1,200.00	(911.25)	5,126.00	5.63%	4,837.25
52300	Bank Charges	1,650.83	0.00	1,650.83	4,074.98	0.00	4,074.98	0.00	0.00%	(4,074.98)
52350 52500	Credit Card Processing Fee	2,651.97	3,200.00	(548.03)	7,584.65	9,600.00	(2,015.35)	39,600.00	19.15% 29.57%	32,015.35
52500	Bio-Waste Removal	3,754.15	3,407.00	347.15	12,088.13	10,221.00	1,867.13	40,884.00	29.37%	28,795.87

#### Montgomery County Hospital District Preliminary Income Statement - Actual vs. Budget

#### For the Period Ended December 30, 2016

best best			Current	Current	Current				Total	% YTD	Annual
15:00         Iback-Material Levene         1,07:00         27:23         11/06:00         15:25:00         44:110         55:25:00         44:110         55:25:00         44:110         55:25:00         44:110         65:25:00         10:05:10         <						YTD	YTD	YTD			
5270         Loninen Licenci program         100,584         10,780         12,847.0         12,147.0         (P17.5)         35.250         31,950.7         21,220.5           5278         Commun Program         12,305.2         23,300         (12,123.8)         51,262.0         10,305.0         12,305.0         11,550.2           5278         Compute Minimener         73,550.0         500.00         12,310.0         12,310.0         35,552.00         19,975.5         35,552.00         19,995.5         35,552.00         19,995.5         35,552.00         19,995.5         35,552.00         19,995.5         35,552.00         19,995.5				8			8		8		
12725         Capial Large Spense         282,998,58         282,998,59         413,672,71         417,680,00         (0.7),79         1129,686,00         143,795         612,701           2000         Constant Autonames         7,514,60         (12,10,484,70)         44,962,77         45,764,000         113,744,130         153,753,00         14,745         153,753,00         14,745         153,753,00         14,745         153,753,00         14,745         153,753,754           2010         Compute Subfuses         7,514,60         17,713,77         150,600,55         153,860,0         9,753,75         151,860,0         153,753,75         151,860,0         153,753,75         153,753,75         153,753,753,754           2010         Compute Subfuses         7,726,700         1,727,77         153,550         1,729,77         153,550         1,200,00         1,83,754         1,72,757         1,738,750         1,738,70         1,7								,			- )
1500         Collector, Press <sup>1</sup> 15.79:54         15.79:54         15.79:54         15.79:54         15.89:37         45.01:00         (13.17.45)         15.99:30         14.51:00         13.51:00 <td></td>											
12580         Caramania Jingano, Januari, J											
Shillo         Comparts Shillower         Comparts Shillower         Statistical Science         Sta											
Sibio         Comparts Software         64,083.7         48,976.00         11,711.7         11,866.36         120,601.00         9,997.36         71,1561.00         19,198         57,255.56           Sitio         Comparts Software A, Cap.         735.00         7,755.00         7,755.00         12,002.00         16,053.00         3,007.00         3,1378         22,001.00         3,1378         22,001.00         3,1378         22,001.00         3,1378         22,001.00         3,1378         22,001.00         3,1378         22,001.00         3,1378         22,001.00         3,1378         22,001.00         3,1378         22,001.00         3,1378         22,001.00         3,001.00         0,0					· · · · ·	,	· · ·				
5305         Comparts Signific Advances         \$3,760,00 <td></td> <td></td> <td>· · · · ·</td> <td></td> <td></td> <td>· · ·</td> <td>· · ·</td> <td></td> <td>· · ·</td> <td></td> <td>· · · · · · · · · · · · · · · · · · ·</td>			· · · · ·			· · ·	· · ·		· · ·		· · · · · · · · · · · · · · · · · · ·
53100       Compart SequexNon-Cup.       7.265.63       7.755.00       (27237)       12.06.08       (24038)       5507.28       94.85%       22.00.183         53100       Construct Objectors-Loc Approximation       86.35.43       7.755.00       17.015.20       7.7015.20       7.			· · · · ·			· · ·	· · ·	· · · ·			
51310       Conferences Yee, Trovt, and Mach       1921.67       220.000       1,701.67       370.130       62.137.01       192.818.00       18.8270       123.000         5130       Construct Oblighton-Text Card Apartial       83.1500       72.000.00       61.53.00       83.0000       53.000       61.53.00       83.0000       53.000       62.0000       15.000       15			· · · · ·			· · ·	,	· · · ·			
5330         Constrained Nightgenes-Date Mathematics         18,15.00         72,000.00         16,153.00         28,000.00         16,53.00         18,053.00         20,000.00         16,053.00         20,000.00         16,053.00         20,000.00         16,053.00         20,000.00         16,053.00         20,000.00         16,053.00         20,000.00         16,053.00         20,000.00         16,053.00         20,000.00         10,000.00         0,000.00											
5330         Comman Deligiptione. Oher         0.00	53310		88,153.00	72,000.00	16,153.00	88,153.00	72,000.00		288,000.00	30.61%	199,847.00
5350         Causaner Propers, Damage         0.00         100.00         100.00         0.00.00         120.000         0.120.00         0.120.00         0.120.00         120.00           5350         Causaner Reliners         7.0150         8.770.00         (7.371.01)         2.27540         7.521.00         (61.02.0)         113.04.00         5.224.81         5.206.12           5360         Depasable Liner         Total Start         1.334.73         1.375.00         (7.371.01)         6.224.51         5.224.51         1.516.73         8.346.20         1.237.54           5400         DepasAble Media Expenser         1.364.73         1.375.00         (7.972.13)         1.622.595.00         (2.252.50.0)         1.516.73         8.345.23           5400         Darable Media Expenser         0.00         0.00         0.00         2.230.00         0.00         1.347.00         1.347.56         1.520.00         1.507.00	53320	Contractual Obligations-Tax Collector Assessor	53.95	300.00	(246.05)	52,627.94	47,300.00	5,327.94	50,000.00	105.26%	(2,627.94)
5350         Custeme Relations         2         2         2         6         7 <th7< th="">         7</th7<>	53330	Contractual Obligations- Other	0.00	0.00	0.00	0.00	0.00	0.00	6,720.00	0.00%	6,720.00
53800Dieposch Linen7,10.098,770.03(1,729.80)22,78.80(5,00.20)(5,00.20)(10,23.010)(10,23.0									· ·		· · · · ·
5500         Dugsophie         83,742.33         91,005.00         (7,22,67)         32,447.35         (90,282.10)         (11,22,91.84)         17,796         90,622.10           5400         DuesSubscriptions         13,141.71         77,230         (5,064.85)         (4,133.19)         (22,065.81)         51,107.300         82,116         42,874         44,078.12         32,424         (14,07.87)         12,123.24         (14,07.87)         12,123.24         12,107.95         12,123.24         12,107.95         12,123.24         12,107.95         12,123.24         12,103.14         12,123.24         12,103.14         12,123.24         12,103.14         12,123.24         12,103.14         12,123.14         12,103.14         12,112.15         14,112.15         12,112.15         14,112.15         12,112.15         12,112.15         12,112.15         12,112.15         12,112.15         12,112.15         12,112.15         12,112.15         12,112.15         12,112.15<			· · · · ·		· · · · ·	,	· · ·		· ·		· · · · ·
9400         Dag Supplies         I.3.304.73         II.2.37.30         I.2.2.37.3         S.2.2.4.5.0         (12.709.34)         (15.4.809.50)         20.95%         I.2.37.4.7           5400         Darable Medial Equipment         16.681.04         9.200.00         7.481.40         3.2.431.91         16.02.631.00         12.37.4.34         14.378.91           5400         Darable Medial Equipment         16.681.04         9.200.00         7.481.40         3.2.431.16         10.00         0.00         0.00         0.00         0.00         0.00         0.00         0.00         0.00         0.00         0.00         0.00         0.00         0.00         0.00         0.00         0.00         0.00         0.00         1.481.01         3.3.871.41         (2.106.13)         9.9.43.14         2.6.61%         3.9.46.14           54500         Fuginpent Rest         16.00         2.500.00         (15.06)         0.00         1.6.00.00         1.5.9.9         1.5.9.9.9         1.5.9.9.9         1.5.9.9.9         1.5.9.9.9         1.3.9.9.9.2.1.2.1.2.1.2.1.2.1.2.1.2.1.2.1.2											
54100         Dussiskkerigions         118/16.17         77.23.00         (59.03)         4.493.19         26.259.00         (22.065.81)         51.073.00         8.21%         4.6479.81           5400         Durble Modella Equipment         16.681.44         9.200.00         0.00         0.00         0.00         0.00         0.00         0.00         0.00         0.00         225.000.00         12.05.81         23.40.00         12.55.81         23.40.00         0.000         0.00 <td></td> <td>1 11</td> <td></td> <td></td> <td></td> <td>· · ·</td> <td>· · ·</td> <td></td> <td>· · ·</td> <td></td> <td></td>		1 11				· · ·	· · ·		· · ·		
54200Danck Medical Equipment[16,88].449,290,007,891,042,27,219100,240,00(127,220,81)243,04,0013,47%210,230,8154300Encion Exprenses6,01,141,440,000,486,040,75,624,20,000(46,438)27,970,00013,72%25,56,035450Encion Exprenses6,01,141,440,001,310,0051,810,112,53,87,14(2,106,13)90,90,11,1456,61639,462,135450Equipment Rental148,33200,00(1,68,0)30,814,412,000,00(6,81,48,11)14,900,0066,90,000,00%6,000,0054500Hazacokou Wate Renoval160,00225,00(50,00)20,000(1,950,00)2,660,000,00%4,660,0054000Hazacokou Wate Renoval160,0022,470,000,0015,217,6815,250,002,474,0000,498,22,3257,1460,002,288,003,944,22,3255010Laundy Service & Parchace4,70,644,715,000,142,27,183,1250,003,585,000,002,640,0055000Logais-Pointing10,81,61,419,141,4001,42,57,183,1250,001,357,3612,210,402,14783,22,35,5555500Mainamace-Contract Expressic4,776,944,715,001,42,27,422,46,1233,153,00(1,373,76)12,314,831,294,001,357,374,24,70,394,44,70,394,44,70,394,44,70,394,44,70,394,44,70,394,44,70,394,44,70,394,44,70,394,44,70,394,44,70,39											)- · · ·
5430         Election Express         0.00         0.00         0.00         0.00         275,000,00         0.075         275,000,00         0.075         275,000,00         0.075         275,000,00         0.075         275,000,00         0.075         275,000,00         0.075         275,000,00         0.075         275,000,00         0.075         275,000,00         0.075         275,000,00         0.075         275,000,00         0.075         275,000,00         0.075         275,000,00         0.075         <											
5450Engloyse Recognition691.14(1.440.0040.78.204.47.20(1.24.38)9.29.70.00(1.32.48)9.25,76.385450Engloyse Recognition12.88.212.200.00(1.54.68)3.05.412.200.00(65.68)2.90.00.100.006.56.88.4214.00.000.20.9911.59.4254700Fuel - Aura0.007.25.00(1.68)3.00.01(1.50.000.65.88.429.00.00.100.000.006.50.000.006.50.000.006.50.000.200.000.006.50.000.200.000.000.200.000.000.200.000.000.200.000.000.200.000.000.200.000.007.850.200.000.007.850.200.000.007.850.200.000.007.850.200.000.007.850.200.000.											
54400Empigence Recognition26,884.0925,754.00(1),130.0951,814.1035,871.4(2,106.13)99,481.4195,661%39,426.1354500Fuel-Nor-Auto37,266.3241,667.00(4,600.68)98,312.5812,500.10(26,688.42)50,000.4011,945.4554700Fuel-Nor-Auto0.00500.00(500.00)0.00(1,500.00)60,000.000.0060,00054800Hazardos Wate Removal66,01.0122,500(6,500.)23,000(4,902.35)51,51,500.00(4,902.35)51,51,500.00(2,902.00)22,600.0022,500.00(2,902.00)(2,902.00)22,600.0022,807.5055,500Maintenance-Contract Guipment2,485.9222,877.56(20,805.82)37,71,12.0823,47%42,852.9055,500Maintenance-Contract Guipment2,485.9222,877.56(20,805.82)37,71,12.0822,97%24,478.4442,475.0013,418.4013,484.0013,484.4114,535.7101,502.0057,41.48.0014,464.1415,557.00(1,571.55)10,014.7814,469.83.1055000Maintenance-Contract Guipment2,274.442,200.006,027.006,027.006,257.00(2,571.58)10,014.7814,469.83.1055000Maintena											
54500Fuil - Auto148.32200.00(51.68)3.005.412.400.00(605.41)14.600.0020.59%11.594.5954700Fuil - Auto37.265.2241.670.00(4.000.80)98.12.8815.500.00(5.500.00)0.0000.0006.000.000.00%6.00%0.00%6.00%0.00%6.00%0.00%6.00%0.00%6.00%0.00%6.00%0.00%6.00%0.00%6.00%0.00%0.00%0.00%0.00%0.00%0.00%0.00%0.00%0.00% <td< td=""><td></td><td>1 5</td><td></td><td></td><td></td><td></td><td></td><td></td><td></td><td></td><td></td></td<>		1 5									
54700         Fuel - Non-Auto         37,266.32         41,667,00         (4,400,65)         98,312.58         12,5001,00         (26,688.42)         500,004,00         19,66%         401,691,42           54725         Fuel - Non-Auto         16,000         225,00         (5,500)         280,00         (5,700)         (395,00)         2,600,00         10,77%         2,220,00           55905         Insurance         68,08119         77,5000         (5,418,81)         152,517,78         157,500         (4,802,82)         547,140,00         24,878         39,422,32           55100         Laundy Service & Purchase         47,76,94         4,750,00         20,818         2,475,00         (9,805,82)         67,250,00         21,81%         552,808           55600         Legal Fees         1,843,77         30,750,00         (2,806,22)         66,644,72         120,488,94         (3,344,22)         47,488,84         14,02%         408,544,23           55600         Maintenance C antrate Equipment         2,447,900         (7,177,33)         10,41,648         12,431,48         12,924,834         (2,53,441,22)         47,548,84         14,02%         408,544,23         53,71,128         2,97%         52,550           55600         Maintenance C antrate Equipment         2,346,9			· · · · ·	· · · ·	,	· · ·	· · ·		· · ·		· · · · · · · · · · · · · · · · · · ·
9425         Fuel - Non-Auto         0.00         500.00         0.000         1.500.00         (1,500.00)         6,000.00         0.007%         5,202.00           54600         Interest Expense         66,081.19         73,500.00         (5,418.81)         152,517.68         157,500.00         (4,982.32)         547,140.00         27,888         394,622.32           55100         Lansex Christics         479,45         450.00         20,475.00         53,18         5,000.00         26,078         3,096.42           55500         Leases/Contracts         479,45         4,750.00         (28,683.8)         61,750.00         22,478         3,096.42           55500         Maintenance & Repriss-Buildings         11,683.77         39,750.00         (28,562.6)         66,447.2         20,488.94         (15,440.25)         377,112.08         29,77%         32,257.60           5500         Maintenance A Repriss-Buildings         13,48.77         39,750.00         (20,528.64)         112,341.83         127,982.08         (15,640.25)         377,112.08         29,77%         22,470.25           5500         Maagement Fees         30,901.68         48,770.00         (15,91.20)         5,544.00         7,147.80         29,77%         24,770.25           5500         <		1 1					· · · · ·		· ·		
5480         Hazarlous Waste Renoval         160.00         225.00         (65.00)         220.00         (675.00)         (795.00)         2,400.00         10.77%         3,220.00           55900         Insurnse         66,081.19         73,000         (54.18)         152.17.88         157.000         (24.82.3)         547.400         0.28         74,440.00         47.18%         39,425.23           55100         Lanandy Service & Purchase         47.76.34         40.00         1.63.27         25.47.42         0.03.00         (21.875.6)         175.400         21.81%         52.808.23           55500         Legal Feas         10.168.77         93.730.00         (28.066.23)         164.413         127.92.000         21.81%         52.808.23           55500         Maintenance Contract Expirament         23.48.92         22.877.56         (20.86.23)         11.43.31         127.92.00         12.81%         45.28.082           55500         Maintenance Contract Expirament         23.477.5         20.32.66.23         11.43.31         127.92.00         13.44.22         47.54.89.4         14.02.1         40.82.44.70.25           55500         Maines Bancé Contract Expirament         23.09.00         (17.73.3)         104.316.54         13.32.70.00         18.32.40.00 <t< td=""><td></td><td></td><td></td><td></td><td></td><td>· · ·</td><td></td><td></td><td></td><td></td><td></td></t<>						· · ·					
54000Interest Expense64,081,1973,500.00(5,418.81)152,517.68157,500.00(4,982.32)547,140,0027.88%394,623.2255100Lanardy Service & Purchase479.45440.0029.451,303.581,200.0053.585.000.0022.81%52.580.2555500Legase Contrates479.45472.50051.91414.669.1824.475.00(8,805.82)67.250.0021.81%52.580.8255500Maintenance Repairs-Pluidings11.68.37739.750.00(26.66.24)21.0848.94(15.344.22)475.448.9414.02%408.844.2255500Maintenance Contract Enginemat2.348.9222.877.56(20.528.64)11.2341.83127.982.48(15.94.025)57.11.24829.771.12.08											
55100Lause/Soriac & Parchase479.54470.0029.451,30.581,20.0053.585000.0028.07%3,696.4255500Legal Fes10,81.679,184.001,632.742,867.42430,550.00(1,875.76)112,200.0022.47%49,523.7655600Mainenance-Comtrat Equipment2,484.9222,877.56(20,528.64)112,341.83127,982.08(15,640.25)377.112.0829.77%408,524.7755700Maale-Business and Tavel3,041.6678,000(7,173.2)10,415.94413,537.00(159.120)5,584.007,41%408,417.0255000Meala-Business and Tavel3,16780.00(7,18.4)445.01(1,59.120)5,584.007,41%469,81055000Meeting Expenses65.7771,298.00(610.23)1,585.553,374.00(1,59.120)5,584.007,41%5,548.12056200Office Supprish2,377.741,298.00(610.23)1,585.555,520.002,58.352,208.0012,51%12,297.6556400Office Supprish2,377.841,380.001,38.848,805.355,520.002,58.352,208.0036.50%14,021.6556500Other ServicesDSRIP0,000,000,000,000,000,000,000,002,59.852,50.002,58.352,50.002,58.352,50.002,58.352,50.002,58.352,50.002,58.352,50.0012,59.651,60.505,56.500,00.000,00	54900	Insurance	68,081.19	73,500.00		152,517.68			547,140.00	27.88%	394,622.32
55400Legal Fœs10,816,744,725,0051,9414,669,182,4475,00(9,805,82)67,250,0021,81%95,258,0855500Maintenance & Repairs-Buildings11,683,7739,700(28,066,23)66,644,72120,488,44(23,844,22)475,488,9414,02%408,844,22)5560Maintenance-Catenact Equipment2,248,92(20,538,64)112,341,83127,982,00(53,244,22)475,488,9414,02%408,844,2055700Management Fœs30,901,6848,079,00(17,177,32)104,316,94143,537,00(39,220,06)574,148,0018,17%469,831,0655000Meeting Expenses435,7712,900,00(57,24)4,560,10513,64,007,344,785,558,1007,445,7812,514,8512,514,8512,514,8512,514,8512,514,8512,514,8512,515,8514,850,0012,515,8514,850,0012,515,8514,850,0012,515,8514,850,0012,515,8514,850,0012,515,8514,850,0012,515,8514,950,0012,514,8512,907,6514,950,0014,950,0014,950,0012,515,8514,950,0012,515,8514,950,0014,955,0014,950,0014,955,0014,950,0014,955,0014,950,0012,515,8514,950,0014	55025	Interest Expense	24,762.09	24,762.00	0.09	35,216.28	35,216.00	0.28	74,640.00	47.18%	39,423.72
55500         Legal Fees         10.816.74         9.14.00         1.632.74         28.674.24         30.550.00         (1.813.7.6)         12.200.00         23.47%         9.93.827.6           55600         Maintenance-Contrat Equipment         2.348.92         22.576.0         (23.06.33)         66.64.47.2         12.48.894         (53.84.22)         47.548.94         14.02%         40.83.842.21           55700         Maasgement Fees         30.901.68         48.079.00         (71.173.32)         104.31.66.41.43.57.00         (35.20.06)         57.84.00         18.17%         46.98.31.06           55000         Meals - Business and Tarvel         34.16         78.00         (71.173.4)         45.50.0         2.027.00         (1.591.20)         5.84.00         7.44.8         41.85.55           56100         Meinge Reinabursements         657.77         1.298.00         (67.23)         1.58.85         5.75.00         1.85.85         5.52.00.0         1.85.85         5.52.00.0         1.85.85         5.52.00.0         1.64.97.5         1.29.57.65           56300         Other Services         90.22         2.07.04         2.60.00         1.29.87.65         1.65.50         1.48.50.00         1.53.57.60         0.60.0         0.00         0.00         0.61.0         7.50.00	55100	Laundry Service & Purchase	479.45	450.00	29.45	1,303.58	1,250.00	53.58	5,000.00	26.07%	3,696.42
5560Maintenance & Regnins-Buildings11, 63, 7739, 7000(28, 06, 63, 37)66, 64, 4212, 04, 88, 94(33, 84, 42, 2)475, 488, 9414, 02%408, 844, 22, 557055700Management Fees30, 901, 6848, 079, 00(17, 177, 32)104, 316, 64(143, 537, 00(39, 220, 06)574, 148, 0018, 17%460, 831, 6655900Meals - Business and Travel34, 16780, 00(57, 13, 4)456, 195, 154, 00(15, 23, 8)0, 22, 160, 002, 256%15, 655, 14, 85, 0012, 518, 100, 123, 154, 0012, 358, 1012, 597, 16, 555, 14, 555, 14, 555, 14, 555, 14, 555, 14, 555, 14, 555, 14, 555, 16, 555, 14, 555, 16, 555, 16, 555, 16, 555, 16, 555, 16, 16, 15, 16, 555, 16, 16, 15, 16, 555, 16, 16, 16, 16, 16, 16, 16, 16, 16, 16			· · · · ·			,	· · ·		· ·		· · · · · · · · · · · · · · · · · · ·
5560Maintenance-Contract Equipment2.248.922.248.75.6(20.528.64)112.341.83(12.7982.08)(15.640.25)377,112.0829.79%29.79%26.467.02555700Meals - Business and Travel34.16786.00(751.84)435.802.027.00(1.591.20)5.854.007.44%5.418.2056100Meeting Expenses435.76493.00(57.24)4.560.195.154.00(93.81)20.21.60022.56%15.653.8156200Mileage Keinbursements2.07.71.298.000(640.23)1.888.355.52.0001.258.8530.014.781.58.7%2.251.8556300Olfe Surplies2.207.442.800.00(1.405.05)5.164.136.925.00(1.760.87)27.700.0018.67%2.24.86%56550Other Services - DSRIP0.000.000.000.000.000.000.006.47.67.902.47.69.0056600Oxygen & Gases6.436.755.200.00186.7518.862.8519.322.81(4.99.96)7.562.6812.49.4%5.67.39.656700Paging System3.765.502.100.001.86.7518.862.8519.322.81(4.99.96)3.000.002.24.94%5.67.39.657000Printing Services - DSRIP0.000.001.665.505.453.426.820.00(1.36.58)18.865.002.24.94%3.63.23.157000Printing Services3.765.502.100.001.86.754.43.45.794.44.74.93(8.81.181.411.92.31.36.0318.45.73				.,		- /	/		,		,
55700         Management Fees         30,901.68         48,079.00         (17,177.32)         104,316.94         143,537.00         (39,220.06)         574,148.00         18,17%         4496,983.10           55900         Meeting Expenses         433.76         493.00         (57.24)         455.019         5,154.00         (1,591.30)         5,554.00         7.45%         5,555.00           5600         Office Supplies         2,207.44         2,500.00         (292.56)         4,763.20         7,514.78         (2,751.58)         30,014.78         15.87%         22,55.87           56400         Office Supplies         2,207.44         2,500.00         (1,205.55)         14.55.01         12,700.00         18.64%         22,251.88           56500         Other Services         90.29         2,308.00         (1,405.05)         5,164.13         6,925.00         1,676.08         14,021.65           56600         Oxygen & Gauses         6,43.67.5         6,200.00         1,000         0.00         0.00         0.00         0.00         2,076.00         2,476.90         2,476.70.00         2,476.70.00         2,476.70.306           56600         Oxygen & Gauses         3,765.50         2,100.00         1,655.51         691.00         7,500.00         684.79 <td></td> <td></td> <td></td> <td></td> <td></td> <td>· · ·</td> <td>· · ·</td> <td></td> <td></td> <td></td> <td></td>						· · ·	· · ·				
55900MealsBusiness and Travel44 16786.00(751.48)435.802.027.00(1,591.20)5,854.007.44%5,418.2056100Midage Reimbursements657.771.298.00(640.23)1.858.353,754.00(1,895.65)14.856.0012.51%12.997.6556300Olifke Supplies2.207.142.200.00(292.56)4,763.207,514.78(2,751.58)30.014.8015.87%25.251.5856500Olifke Stupplies2.207.141.298.00(1,405.05)5,144.136.925.00(1,760.87)27,700.0018.64%22,535.8756500Other Services - DSRIP0.000.000.000.000.000.000.006.476,79.000.674.99.0056600Oxygen & Gases6436.756,250.00186.7518.862.8519.322.81(459.96)7,562.6824.94%56,763.9657000Paging System34.55.02.500.00186.7518.862.8519.322.81(459.96)7,526.8124.94%56,763.9657000Postage2.319.802.500.0016.65.508.184.997,500.00684.9930.000.0022.30%2.309.0057000Printing Services - Dustoreed (Depoi)1.522.863.955.00(160.26.79)442.474.93(88,118.14)1.923.136.9318.43%1.568.780.1457225Radio Repair - Parts3.652.803.050.00(1.605.50)5.453.426.820.00(3.899.31)41.475.0018.97%3.0224.3357250 <t< td=""><td></td><td></td><td></td><td></td><td></td><td></td><td></td><td></td><td></td><td></td><td></td></t<>											
56100         Meeting Expenses         435.76         493.00         (57.24)         4.560.19         5,154.00         (593.81)         20.216.00         22.85%         15,653.11           56200         Mileage Reimbursments         657.77         1.298.00         (640.23)         1.858.35         3.754.00         (1,855.55)         14,856.00         12.51%         12.997.65           56400         Otifice Supplies         2.207.44         2.500.00         (222.56)         4,763.20         7,514.78         (2,77.83.00)         36.014.78         12.997.655           56500         Other Services - DSRIP         0.00											
55200Mileage Reimbursements677.771.298.00(640.23)1.858.353.754.00(1.895.65)14.856.0012.51%12.997.6556300Office Supplies2,207.442,500.00(292.56)4,763.207,514.78(2,751.8)30,014.7818.7%22,251.5856500Other Services902.952,308.00(1,405.05)5,164.136,925.00(1,760.87)27,700.0018.64%22,535.8756500Other Services - DSRIP0.000.000.000.000.000.000.00624.769.0056600Oxygen & Gases6,436.756,250.00186.7518,862.8519,322.81(459.96)75,526.8124.94%56,763.9656700Paging System345.50250.00(180.20)8,184.997,500.00684.9930,000.0027.28%2,1815.0157000Printing Services3,765.502,100.001.665.505,453.426,820.00(1,366.58)18,86.3028.91%13,411.5857200Radio Repairs - Outsourced (Depot)1,532.863,955.00(2,062.14)7,842.6911,742.00(3,899.31)41,475.0018.91%33,632.3157200Radio Repair - Parts3,025.303,025.000.000.000.0000.0000.0000.0000.0003.020.0012,97%33,632.3157200Radio Repair - Parts3,033.701,850.001,1075.001.065.3111,742.00(1,81.81)44,475.0018.91%33,632.31							· · ·				· · · · ·
5300Office Supplies2,207,442,500,00(292,56)4,763,207,514,78(2,751,58)30,014,7815,87%2,251,5856400Other Services3,178,841,840,001,338,848,058,355,520,002,538,3522,080,0016,05%14,021,6556500Other Services902,952,308,00(1,405,05)5,164,136,925,00(1,706,87)27,700,0018,64%22,535,5756500Other ServicesD,000.000.000.000.000.00624,769,000.00%624,769,0056700Paging System345,50250,00186,7518,862,5519,222,81(459,96)75,626,8124,94%5,673,9656700Paging System2,319,802,500,00186,7518,862,8519,220,81(459,96)3,000,0027,23%2,181,50157000Printing Services3,765,502,100,001,665,505,453,426,820,00(1,366,58)18,865,0028,91%13,411,5857100Professional Fees3,625,002,00,001,665,505,453,426,820,00(1,366,58)18,865,0028,91%13,411,5857250Radio Repairs - Parts3,625,002,00,001,665,505,453,426,820,00(1,366,58)18,865,0028,91%3,623,1157250Radio Repairs - Parts3,625,000,000,000,00500,00(500,00)4,000,0020,00%4,000,0057300Renuir/Investigate3,033,701,8		0 1						· · · ·			
56400         Oil & Lubricants         3,178,84         1,840.00         1,338,84         8,058,35         5,520.00         2,538,35         22,080.00         36,50%         14,021.65           56500         Other Services         902.95         2,308.00         (1,405.05)         5,114.13         6,925.00         (1,760.87)         27,700.00         18,64%         22,353,87           56500         Other Services         DSRIP         0.00         0.00         0.00         0.00         0.00         624,769.00         0.00%         624,769.00         0.00%         624,769.00         0.00%         624,769.00         0.00%         624,769.00         0.00%         624,769.00         0.00%         624,769.00         0.00%         624,769.00         0.00%         624,769.00         0.00%         624,769.00         0.500         75,626.81         24.94%         56,703.96         5550         0.00         150.00         (1,802.0)         8,184.99         7,500.00         684.99         30,000.00         22,03%         2,303.00         12,815.01           57000         Professional Fees         3,765.550         2,100.00         1,665.50         5,453.42         6,820.00         (1,366.58)         18,845%         1,568,780.11         13,41.58           57220						· · ·					· · · · ·
56500Other Services902.952,308.00(1,405.05)5,164.136,925.00(1,760.87)27,700.0018,64%22,535.8756550Other Services - DSRIP0.000.000.000.000.000.000.00624,769.0056600Oxygen & Gases6,436.756,250.00186.7518,862.8519,322.81(459.96)75,626.8124,94%56,763.9656700Paging System345.502,500.00186.7518,862.80(1,366.58)30,000.0023,03%2,309.005900Prottage2,319.802,500.00(180.20)8,184.997,500.00684.9930,000.0027,28%21,815.0157000Professional Fees157,233.37147,931.829,301.55354,356.79442,474.93(88,118,14)1,923,136.9318,43%1,568,780.1457200Radio Repairs - Outsourced (Depot)1,528.863,595.00(2,062.14)7,826.9911,742.00(3,899.31)41,475.0018,91%33,623.3157250Radio Repair - Parts3,625.803,023.70600.8010,065.1411,104.47(499.33)44,874.9425,07%30,224.3357500Rent11,076.0011,075.001,8033,228.0033,225.0030.002,200.009,5679.0057650Rent11,076.0011,075.001,606.901,964.676,416.00(4,451.33)34,640.005,68%32,599.3357700Shop Fools19,40.235,600.00(3,659.77)9			,								- ,
56550Other Services - DSRIP0.000.000.000.000.000.00624,769.0056600Oxygen & Gases6,436.756,250.00186.7518,862.8519,322.81(459.96)7,5026.8124,94%56,763.9656700Paging System345.50250.0095.50691.00750.00(59.96)3,000.0022.03%2,309.0056900Postage2,319.802,500.00(180.20)8,184.997,500.00684.9930,000.0027.28%21,815.0157000Printing Services3,765.502,100.001,665.505,453.426,820.00(1.366.58)18,865.0028.91%13,411.5857100Professional Fees157,233.37147,931.829,301.55354,356.79442,474.93(8,8118.14)1,923,136.9318.43%1,568,780.1457225Radio Repairs - Outsourced (Depot)1,532.863,595.00(2,062.14)7,842.6911,742.00(3,899.31)41,475.0018.91%33,622.3157250Radios0.000.000.000.00500.00(500.00)4,000.000.00%4,000.0057500Rent11,075.001,183.704,348.205,550.00(1,201.80)22,200.0019.59%17,851.8057725Shop Supplies19,402.35,600.00(1,669.90)1,964.676,416.00(4,451.33)34,564.005.68%32,599.3357700Shap Tools354.871,623.00(1,268.13)790.444,640.00<					,	· · ·	· · ·	· · · · ·	· · · ·		
56600Oxygen & Gases6,436.756,250.00186.7518,862.8519,322.81(459.96)75,62.8124,94%56,763.9656700Paging System345.50250.0095.50691.00750.00(59.00)3,000.0027.28%21,815.0156700Portage2319.802,00.00(180.20)8,184.997,500.00684.9930.000.0027.28%21,815.0157000Printing Services3,765.502,100.001,665.505,453.426,820.00(1,366.58)18,865.0028.91%13,411.5857100Professional Fees157,233.37147,931.829,301.55354,356.79442,474.93(88,118.14)1,923,136.9318.43%1,568,780.1457200Radio Repairs - Outsourced (Depot)1,532.863,025.00600.8010,605.1411,104.47(499.33)40,829.4725.97%30,224.3357205Radios0.000.000.000.00500.00(1,01.80)22,00.0019,59%17,851.8057300Rent11,076.0011,075.001.0033,228.0033,025.0031,029.0025.00%99,672.0057650Repair-Equipment765.102,372.00(1,666.90)1,964.676,416.00(4,451.33)34,564.005.68%32,599.3357705Shop Supplies1,940.235,600.00(3,659.77)9,613.6325,212.45(15,598.82)74,598.4512.89%64,948.8257705Small Equipment Furniture1,459.372											
56900Postage2,319.802,500.00(180.20)8,184.997,500.00684.9930,000.0027.28%21,815.0157000Printing Services3,765.502,100.001,665.505,453.426,820.00(1,866.58)18,865.0028.91%13,411.5857100Professional Fees157,233.37147,931.829,301.55354,356.79442,474.93(88,118.14)1923,136.9318.43%1,568.780.1457200Radio Repairs - Outsourced (Depot)1,532.863,595.00(2,062.14)7,842.6911,742.00(3,899.31)41,475.0018.91%33,632.3157225Radio Repair - Parts3,625.803,025.00600.8010,605.1411,104.47(499.33)40,829.4725.97%30,224.3357250Radios0.000.000.000.00500.00(500.00)4,000.0057300Rent11,076.0011,075.001.0033,228.0033,225.003.00132,900.0025.00%57500Rent11,076.0011,075.001.0033,228.0033,225.003.00132,900.0025.00%57500Repair-Equipment765.102,372.00(1,666.90)1.964.6764.160.00(4,451.33)34,564.005.60%57750Shop Supplices1,940.235,600.00(3,659.77)9,613.6325,212.45(15,598.82)74,598.4512.89%64,984.8257750Small Equipment & Furniture14,593.725,405.009,188.7219,858.8345,4	56600	Oxygen & Gases	6,436.75	6,250.00	186.75	18,862.85	19,322.81	(459.96)	75,626.81	24.94%	56,763.96
57000Printing Services3,765.502,100.001,665.505,453.426,820.00(1,366.58)18,865.0028,91%13,411.5857100Professional Fees157,233.37147,931.829,301.55354,356.79442,474.93(88,118.14)1,923,136.9318,43%1,568,760.1457200Radio Repairs - Outsourced (Depot)1,532.863,025.00(2,062.14)7,842.6911,742.00(3,899.31)41,475.0018,91%33,623.3157250Radios0.000.000.000.00500.00(500.00)4,000.000.00%4,000.0057300Recrui/Investigate3,033.701,850.001,183.704,348.205,550.00(1,201.80)22,200.0019,59%17,818.0057500Rent11,076.0011,075.001.0033,225.0033,023.00122,000.0025,00%25,00%30,672.0057650Repair-Equipment765.102,372.00(1,606.90)1,964.676,416.00(4,451.33)34,564.005.68%32,599.3357700Shop Supplies1,940.235,600.00(3,659.77)9,613.6325,124.5618,916.004.18%18,125.6657725Shog Supplies1,940.235,600.00(150.00)0.00400.002,650.000.00%2,650.0057800Special Events Supplies0.00150.00(150.00)0.00450.00(450.00)2,650.000.00%2,650.0057800Special Events Supplies0.0015	56700	Paging System	345.50	250.00	95.50	691.00	750.00	(59.00)	3,000.00	23.03%	2,309.00
57100Professional Fees157,233.37147,931.829,301.55354,356.79442,474.93(88,118.14)1,923,136.9318.43%1,568,780.1457200Radio Repairs - Outsourced (Depot)1,532.863,595.00(2,062.14)7,842.6911,742.00(3,899.31)41,475.0018.91%33,632.3157225Radios Repair - Parts3,625.803,025.00600.8010,065.1411,104.47(499.33)40,829.4725.97%30,224.3357250Radios0.000.000.000.00500.00(500.00)4,000.000.00%30,224.3357300Recruit/Investigate3,033.701,850.001,183.704,348.205,550.00(1,201.80)22,200.009.59%17,851.8057500Rent11,076.0011,075.001.0033,228.0033,225.003.00132,900.0025.00%99,672.0057650Repair-Equipment765.102,372.00(1,606.90)1,964.676,416.00(4,451.33)34,564.005.68%32,599.3357700Shop Supplies1.940.235,600.00(3,659.77)9613.6325,212.45(15,598.82)74,598.4512.87%64,984.8257750Small Equipment & Furniture14,593.725,405.009,188.7219,858.8345,437.56(25,578.73)157,957.5612.57%138,098.7357800Special Events Supplies0.00150.00(150.00)0.00450.00(450.00)2,650.000.00%2,650.005	56900	Postage	2,319.80	2,500.00	(180.20)	8,184.99	7,500.00	684.99	30,000.00	27.28%	21,815.01
57200Radio Repairs - Outsourced (Depot)1,532.863,595.00(2,062.14)7,842.6911,742.00(3,899.31)41,475.0018.91%33,632.3157225Radio Repair - Parts3,625.803,025.00600.8010,605.1411,104.47(499.33)40,829.4725.97%30,224.3357250Radios0.000.000.000.00500.00(500.00)4,000.000.00%4,000.0057300Recruit/Investigate3,0371,850.001,183.704,348.205,550.00(1,201.80)22,200.0025.00%99,672.0057500Rent11,076.0011,075.001.0033,228.0033,225.003.00132,900.0025.00%99,672.0057650Repair-Equipment765.102,372.00(1,606.90)1,964.676,416.00(4,451.33)34,564.005.68%32,599.3357700Shop Tools354.871,623.00(1,268.13)790.344,064.00(3,273.66)18,916.004.18%18,12.6657750Small Equipment & Furniture14,593.725,405.009,188.7219,858.8345,437.56(25,578.73)157,957.5612.57%138,098.7357800Special Events Supplies0.00150.00(150.00)0.00450.00(450.00)2,650.000.00%2,650.0057900Station Supplies2,718.006,556.00(3,838.00)10,068.4218,850.002,650.000.00%3,000.0058100Supplementa Food0.00<		8	· · · · ·	· · · · · · · · · · · · · · · · · · ·		,			· · ·		· · · · · · · · · · · · · · · · · · ·
57225Radio Repair - Parts3,625.803,025.00600.8010,605.1411,104.47(499.33)40,829.4725.97%30,224.3357250Radios0.000.000.000.00500.00(500.00)4,000.000.00%4,000.0057300Recruit/Investigate3,033.701,850.001,183.704,348.205,550.00(1,201.80)22,200.0019.59%17,851.8057500Rent11,076.0011,075.001.0033,228.0033,225.00(3,01.83)34,564.005,68%32,599.3357700Shop Tools765.102,372.00(1,606.90)1,964.676,416.00(4,451.33)34,564.005,68%32,599.3357700Shop Tools354.871,623.00(1,268.13)790.344,064.00(3,273.66)18,916.004.18%18,125.6657755Shop Supplies1,940.235,600.00(3,659.77)9,613.6325,212.45(15,598.82)74,598.4512.89%64,984.8257750Small Equipment & Furniture14,593.725,405.009,188.7219,858.8345,437.56(25,578.73)157,957.5612.57%138,098.7357800Special Events Supplies0.00150.00(150.00)0.00450.00(450.00)2,650.000.00%2,650.0057900Station Supplies0.000.000.000.003,000.003,000.003,000.003,000.003,000.003,000.003,000.003,000.003,000.003,000.00<											
57250Radios0.000.000.000.00500.00(500.00)4,000.000.00%4,000.0057300Recruit/Investigate3,033.701,850.001,183.704,348.205,550.00(1,201.80)22,200.0019.59%17,851.8057500Rent11,076.0011,075.001.0033,228.0033,225.003.00132,900.0025.00%99,672.0057650Repair-Equipment765.102,372.00(1,606.90)1,964.676,416.00(4,451.33)34,564.005.68%32,599.3357700Shop Tools354.871,623.00(1,268.13)79.344,064.00(3,273.66)18,916.004.18%18,125.6657725Shop Supplies1,940.235,600.00(3,659.77)9,613.6325,212.45(15,598.82)74,598.4512.89%64,984.8257750Small Equipment & Furniture14,593.725,405.009,188.7219,858.8345,437.56(25,578.73)157,957.5612.57%138,098.7357800Special Events Supplies0.00150.00(150.00)0.00450.00(450.00)2,650.000.00%2,650.0057900Station Supplies2,718.006,556.00(3,838.00)10,068.4218,859.46(3,21.04)73,993.4613.61%63,920.0458100Supplemental Food0.000.000.000.003,000.00(3,000.003,000.000,00%3,000.0058200Telephones-Cellular6,162.827,287.0		1 (1)	· · · · ·						· · · ·		· · · · · · · · · · · · · · · · · · ·
57300Recruit/Investigate3,033.701,850.001,183.704,348.205,550.00(1,201.80)22,200.0019.59%17,851.8057500Rent11,076.0011,075.001.0033,228.0033,225.003.00132,900.0025.00%99,672.0057650Repair-Equipment765.102,372.00(1,606.90)1,964.676,416.00(4,451.33)34,564.005.68%32,593.357700Shop Tools354.871,623.00(1,268.13)790.344,064.00(3,273.66)18,916.004.18%18,523.6357725Shop Supplies1,940.235,600.00(3,659.77)9,613.6325,212.45(15,598.82)74,598.451.28%64,984.8257750Small Equipment & Furniture14,593.725,405.009,188.7219,858.8345,437.56(25,578.73)157,957.5612.57%138,098.7357800Special Events Supplies0.00150.00(150.00)0.00450.00(450.00)2,650.000.00%2,650.0057900Station Supplies2,718.00656.00(3,838.00)10,068.4218,589.46(8,221.04)73,993.4613.61%63,925.0458100Supplemental Food0.000.000.000.003,000.00(3,000.003,000.000,00%3,000.0058200Telephones-Cellular6,162.827,287.00(1,124.18)19,642.9222,071.00(2,428.08)88,545.0022.18%68,902.08			- )				· · · ·				
57500Rent11,076.0011,075.001.0033,228.0033,225.003.00132,900.0025.00%99,672.0057650Repair-Equipment765.102,372.00(1,606.90)1,964.676,416.00(4,451.33)34,564.005.68%32,599.3357700Shop Tools354.871,623.00(1,268.13)790.344,064.00(3,273.66)18,916.004.18%18,125.6657725Shop Supplies1,940.235,600.00(3,659.77)9,613.6325,212.45(15,598.82)74,598.4512.89%64,984.8257750Small Equipment & Furniture14,593.725,405.009,188.7219,858.8345,437.56(25,578.73)157,957.5612.57%138,098.7357800Special Events Supplies0.00150.00(150.00)0.00450.00(450.00)2,650.000.00%2,650.0057900Station Supplies2,718.006,556.00(3,838.00)10,068.4218,589.46(8,521.04)73,993.4613.61%63,925.0458100Supplemental Food0.000.000.000.003,000											
57650Repair-Equipment765.102,372.00(1,606.90)1,964.676,416.00(4,451.33)34,564.005.68%32,599.3357700Shop Tools354.871,623.00(1,268.13)790.344,064.00(3,273.66)18,916.004.18%18,125.6657725Shop Supplies1,940.235,600.00(3,659.77)9,613.6325,212.45(15,598.82)74,598.4512.89%64,984.8257750Small Equipment & Furniture14,593.725,405.009,188.7219,858.8345,437.56(25,578.73)157,957.5612.57%138,098.7357800Special Events Supplies0.00150.00(150.00)0.00450.002,650.002,650.0057900Station Supplies2,718.006,556.00(3,838.00)10,068.4218,589.46(8,521.04)73,993.4613.61%63,925.0458100Supplemental Food0.000.000.003,000.003,000.000,00%3,000.003,000.003,000.0058200Telephones-Cellular6,162.827,287.00(1,124.18)19,642.9222,071.00(2,428.08)88,545.0022.18%68,902.08											
57700Shop Tools354.871,623.00(1,268.13)790.344,064.00(2,273.66)18,916.004.18%18,125.6657725Shop Supplies1,940.235,600.00(3,659.77)9,613.6325,212.45(15,598.82)74,598.4512.89%64,984.8257750Small Equipment & Furniture14,593.725,405.009,188.7219,858.8345,437.56(25,578.73)157,957.5612.57%138,098.7357800Special Events Supplies0.00150.00(150.00)0.00450.002,650.000.00%2,650.0057900Station Supplies2,718.006,556.00(3,838.00)10,068.4218,589.46(8,521.04)73,993.4613.61%63,925.0458100Supplemental Food0.000.000.003,000.003,000.000,00%3,000.003,000.003,000.003,000.0058200Telephones-Cellular6,162.827,287.00(1,124.18)19,642.9222,071.00(2,428.08)88,545.0022.18%68,902.08											
57725Shop Supplies1,940.235,600.00(3,659.77)9,613.6325,212.45(15,598.82)74,598.4512.89%64,984.8257750Small Equipment & Furniture14,593.725,405.009,188.7219,858.8345,437.56(25,578.73)157,957.5612.57%138,098.7357800Special Events Supplies0.00150.00(150.00)0.00450.00(450.00)2,650.000.00%2,650.0057800Station Supplies2,718.006,566.00(3,838.00)10,068.4218,89.46(8,521.04)73,993.4613.61%63,925.0458100Supplemental Food0.000.000.003,000.00(3,000.00)3,000.000,00%3,000.0058200Telephones-Cellular6,162.827,287.00(1,124.18)19,642.9222,071.00(2,428.08)88,545.0022.18%68,902.08											· · · · ·
57750Small Equipment & Furniture14,593.725,405.009,188.7219,858.8345,437.56(25,578.73)157,957.5612.57%138,098.7357800Special Events Supplies0.00150.00(150.00)0.00450.00(450.00)2,650.000.00%2,650.0057900Station Supplies2,718.006,556.00(3,838.00)10,068.4218,589.46(8,521.04)73,993.4613.61%63,925.0458100Supplemental Food0.000.000.003,000.00(3,000.00)3,000.000.00%3,000.0058200Telephones-Cellular6,162.827,287.00(1,124.18)19,642.9222,071.00(2,428.08)88,545.0022.18%68,902.08							· · ·		· ·		· · · · ·
57800         Special Events Supplies         0.00         150.00         (150.00)         0.00         450.00         (450.00)         2,650.00         0.00%         2,650.00           57900         Station Supplies         2,718.00         6,556.00         (3,838.00)         10,068.42         18,589.46         (8,521.04)         73,993.46         13.61%         63,925.04           58100         Supplemental Food         0.00         0.00         0.00         3,000.00         (3,000.00)         3,000.00         3,000.00           58200         Telephones-Cellular         6,162.82         7,287.00         (1,124.18)         19,642.92         22,071.00         (2,428.08)         88,545.00         22.18%         68,902.08											
57900Station Supplies2,718.006,556.00(3,838.00)10,068.4218,589.46(8,521.04)73,993.4613.61%63,925.0458100Supplemental Food0.000.000.000.003,000.003,000.003,000.003,000.003,000.0058200Telephones-Cellular6,162.827,287.00(1,124.18)19,642.9222,071.00(2,428.08)88,545.0022.18%68,902.08		1 1	· · · · ·		,	· · ·	· · ·				· · · · · · · · · · · · · · · · · · ·
58100         Supplemental Food         0.00         0.00         0.00         0.00         3,000.00         3,000.00         3,000.00         3,000.00           58200         Telephones-Cellular         6,162.82         7,287.00         (1,124.18)         19,642.92         22,071.00         (2,428.08)         88,545.00         22.18%         68,902.08											
58200 Telephones-Cellular 6,62.82 7,287.00 (1,124.18) 19,642.92 22,071.00 (2,428.08) 88,545.00 22.18% 68,902.08						· · ·					
58310         Telephones-Service         10,828.08         13,871.00         (3,042.92)         41,041.55         41,613.00         (571.45)         166,452.00         24.66%         125,410.45		Telephones-Cellular						(2,428.08)			
	58310	Telephones-Service	10,828.08	13,871.00	(3,042.92)	41,041.55	41,613.00	(571.45)	166,452.00	24.66%	125,410.45

#### Montgomery County Hospital District Preliminary Income Statement - Actual vs. Budget

#### For the Period Ended December 30, 2016

		Current Month Actual	Current Month Budget	Current Month Variance	YTD Actual	YTD Budget	YTD Variance	Total Annual Budget	% YTD Annual Budget	Annual Budget Remaining
58320	Telephones - Long Distance	643.99	700.00	(56.01)	2,092.12	2,100.00	(7.88)	8,400.00	24.91%	6,307.88
58500	Training/Related Expenses-CE	4,964.91	7,048.00	(2,083.09)	41,634.48	58,709.00	(17,074.52)	180,321.00	23.09%	138,686.52
58550	Tuition Reimbursement	0.00	4,583.00	(4,583.00)	902.40	13,749.00	(12,846.60)	54,996.00	1.64%	54,093.60
58600	Travel Expenses	375.00	199.00	176.00	1,215.00	473.00	742.00	1,295.00	93.82%	80.00
58700	Uniforms	11,245.89	16,725.00	(5,479.11)	30,551.82	103,281.10	(72,729.28)	253,806.10	12.04%	223,254.28
58800	Utilities	28,658.89	35,465.00	(6,806.11)	91,608.65	106,395.00	(14,786.35)	425,580.00	21.53%	333,971.35
58900	Vehicle-Batteries	1,983.20	1,741.00	242.20	1,902.36	5,225.00	(3,322.64)	20,900.00	9.10%	18,997.64
59000	Vehicle-Outside Services	1,963.13	1,800.00	163.13	5,433.13	5,400.00	33.13	21,600.00	25.15%	16,166.87
59050	Vehicle-Parts	26,668.49	20,833.00	5,835.49	55,500.93	63,533.68	(8,032.75)	251,030.68	22.11%	195,529.75
59100	Vehicle-Registration	25.50	208.00	(182.50)	327.72	624.00	(296.28)	2,496.00	13.13%	2,168.28
59150	Vehicle-Tires	8,337.12	4,500.00	3,837.12	17,151.84	13,500.00	3,651.84	54,000.00	31.76%	36,848.16
59200	Vehicle-Towing	131.50	275.00	(143.50)	789.50	825.00	(35.50)	3,300.00	23.92%	2,510.50
51800	Unemployment Ins.	(4,149.42)	1,451.00	(5,600.42)	(1,247.42)	4,353.00	(5,600.42)	17,412.00	-7.16%	18,659.42
59350	Worker's Compensation Insurance	45,903.61	46,025.00	(121.39)	156,353.57	135,245.00	21,108.57	543,223.00	28.78%	386,869.43
Total Operating Expenses		1,184,377.03	1,270,562.38	(86,185.35)	2,823,100.38	3,547,192.46	(724,092.08)	13,686,808.46	20.63%	10,863,708.08
Indigent Care Expenses										
53350	1115 Medicaid Waiver - Uncompensated Care	255,885.00	255,885.00	0.00	767,655.00	767,655.00	0.00	3,070,620.00	25.00%	2,302,965.00
57850	Specialty Healthcare Providers	248,827.31	410,951.00	(162,123.69)	663,134.90	1,232,853.00	(569,718.10)	4,931,412.00	13.45%	4,268,277.10
Total Indigent Care Expenses	Specially Healtheare Hoviders	504,712,31	666,836.00	(162,123.69)	1,430,789.90	2,000,508.00	(569,718.10)	8,002,032.00	17.88%	6,571,242.10
Total margent care Expenses			000,050100	(102,125105))	1,150,705150	2,000,00000	(00),/10110)	0,002,002100	1,100,10	0,071,212110
Total Operating, Payroll and Indig	ent Care Expenses	3,952,362.63	4,156,083.38	(203,720.75)	10,791,419.14	12,228,906.46	(1,437,487.32)	48,503,803.46	22.25%	37,712,384.32
Capital Expenditures										
52753	Capital Purchases / Building Improvements	248,367.98	48,398.73	199,969.25	301,442.38	132,490.74	168,951.64	144,490.74	208.62%	(156,951.64)
52754	Capital Purchases / Equipment	136,911.39	110,182.00	26,729.39	283,504.03	261,478.71	22,025.32	4,251,031.39	6.67%	3,967,527.36
52755	Capital Purchases - Vehicles	378,570.00	346,572.00	31,998.00	447,000.40	508,430.00	(61,429.60)	1,101,358.00	40.59%	654,357.60
Total Capital Expenditures		763,849.37	505,152.73	258,696.64	1,031,946.81	902,399.45	129,547.36	5,496,880.13	18.77%	4,464,933.32
Total Expenditures		4,716,212.00	4,661,236.11	54,975.89	11,823,365.95	13,131,305.91	(1,307,939.96)	54,000,683.59	21.89%	42,177,317.64
Revenue over Expenses		12,073,897.08	11,594,777.89	479,119.19	8,897,650.41	8,666,334.09	231,316.32	(521,873.59)	-1704.94%	(9,419,524.00)

# AGENDA ITEM # 18

#### Montgomery County Hospital District Accounts Receivable Analysis

					Days in Ac	counts Rece	eivable					
	Jan-16	Feb-16	Mar-16	Apr-16	Mav-16	Jun-16	Jul-16	Aug-16	Sep-16	Oct-16	Nov-16	Dec-16
A/R Balance	7,773,952		7,701,266	8,012,303	8,281,971	8,013,130	8,221,172			7,656,005	7,335,944	6,704,057
Total 6-Mo Charges	13,702,999	13,564,338	13,486,730	13,510,828	13,776,238	13,919,148	14,099,135	14,202,225	14,335,007	13,516,962	12,719,662	11,982,934
Avg Charge / Day *	76,128	75,357	74,926	75,060	76,535	77,329	78,329	78,901	79,639	75,094	70,665	66,572
A/R Days	102	108	103	107	108	104	105	105	104	102	104	101

. . . .... aivahl

\* Beginning in August 2015, A/R Balance excludes liens related to motor vehicle accidents. \*\* Avg Charge / Day is calculated using the most current six months' charges divided by 180 days.

			Accounts	Receivable /	Aging by Do	llars			
				Da	ys				
Month	Current	31-60	61-90	91-120	121-180	>180	Total	> 90 Days	> 120 Days
Jan-16	2,187,679	1,358,267	1,093,930	1,159,592	804,346	2,216,838	8,820,652	4,180,776	3,021,184
Feb-16	2,371,037	1,489,207	1,142,082	1,034,474	995,140	2,180,030	9,211,970	4,209,644	3,175,170
Mar-16	2,169,626	1,573,993	1,167,157	1,046,120	669,972	2,226,505	8,853,373	3,942,597	2,896,477
Apr-16	2,365,098	1,461,178	1,262,070	1,021,237	772,950	2,325,185	9,207,718	4,119,372	3,098,135
May-16	2,297,571	1,549,051	1,210,982	1,172,576	866,740	2,378,629	9,475,549	4,417,945	3,245,369
Jun-16	2,271,060	1,483,382	1,256,968	1,067,821	740,076	2,429,648	9,248,955	4,237,545	3,169,724
Jul-16	2,293,888	1,469,203	1,250,635	1,171,468	808,669	2,421,729	9,415,592	4,401,866	3,230,398
Aug-16	2,267,913	1,457,394	1,228,351	1,150,498	952,086	2,481,015	9,537,257	4,583,599	3,433,101
Sep-16	2,370,593	1,479,829	1,259,041	1,104,487	672,920	2,618,972	9,505,842	4,396,379	3,291,892
Oct-16	1,534,929	1,621,005	1,289,311	1,137,078	715,502	2,646,634	8,944,460	4,499,214	3,362,136
Nov-16	1,552,311	882,923	1,388,049	1,194,727	920,253	2,705,994	8,644,257	4,820,974	3,626,247
Dec-16	1,610,539	906,978	731,335	1,134,409	898,865	2,786,539	8,068,665	4,819,813	3,685,404

#### Accounts Receivable Aging by Percentage

				Da	ys				
Month	Current	31-60	61-90	91-120	121-180	>180	Total	> 90 Days	> 120 Days
Jan-16	25%	15%	12%	13%	9%	25%	100%	47%	34%
Feb-16	26%	16%	12%	11%	11%	24%	100%	46%	34%
Mar-16	25%	18%	13%	12%	8%	25%	100%	45%	33%
Apr-16	26%	16%	14%	11%	8%	25%	100%	45%	34%
May-16	24%	16%	13%	12%	9%	25%	100%	47%	34%
Jun-16	25%	16%	14%	12%	8%	26%	100%	46%	34%
Jul-16	24%	16%	13%	12%	9%	26%	100%	47%	34%
Aug-16	24%	15%	13%	12%	10%	26%	100%	48%	36%
Sep-16	25%	16%	13%	12%	7%	28%	100%	46%	35%
Oct-16	17%	18%	14%	13%	8%	30%	100%	50%	38%
Nov-16	18%	10%	16%	14%	11%	31%	100%	56%	42%
Dec-16	20%	11%	9%	14%	11%	35%	100%	60%	46%

# Montgomery County Hospital District Accounts Payable Analysis

				Days			\$ Total
Month	Current	31-60	61-90	> 90	Credits	Total	minus Credits
Dec-15	-	31,918	-	2	(17)	31,903	31,920
Jan-16	-	-	-	2	(17)	(15)	2
Feb-16	-	-	-	2	(17)	(15)	2
Mar-16	671,699	-	-	2	(17)	671,684	671,701
Apr-16	4,427	-	-	-	(9,831)	(5,403)	4,427
May-16	612,407	-	-	2	(685)	611,724	612,409
Jun-16	199,874	-	-	2	(556)	199,319	199,876
Jul-16	361,091	-	-	2	(556)	360,536	361,093
Aug-16	54,773	-	6	2	(23)	54,758	54,781
Sep-16	521,120	8,015	-	8	(27)	529,116	529,143
Oct-16	758,881	-	-	8	(17)	758,872	758,889
Nov-16	49,417	-	-	8	(17)	49,408	49,425
Dec-16	783,987	-	-	8	(17)	783,979	783,995

## Accounts Payable Aging by Dollars

# Accounts Payable Aging by Percentage without Credits

			Days	
Month	Current	31-60	61-90	> 90
Dec-15	0%	100%	0%	0%
Jan-16	0%	0%	0%	100%
Feb-16	0%	0%	0%	100%
Mar-16	100%	0%	0%	0%
Apr-16	100%	0%	0%	0%
May-16	100%	0%	0%	0%
Jun-16	100%	0%	0%	0%
Jul-16	100%	0%	0%	0%
Aug-16	100%	0%	0%	0%
Sep-16	98%	2%	0%	0%
Oct-16	100%	0%	0%	0%
Nov-16	100%	0%	0%	0%
Dec-16	100%	0%	0%	0%

# AGENDA ITEM # 18

#### Montgomery County Hospital District Payer Mix

Payer	Jan-16	Feb-16	Mar-16	Apr-16	May-16	Jun-16	Jul-16	Aug-16	Sep-16	Oct-16	Nov-16	Dec-16	12-Month Total
Medicare	1,628,293	1,556,673	1,597,482	1,708,155	1,686,842	1,807,664	1,618,720	1,657,519	1,574,675	861,573	903,217	1,004,559	17,605,372
Medicaid	332,625	376,096	421,251	380,282	405,370	445,783	413,213	436,813	432,302	210,125	186,970	231,846	4,272,676
Insurance	681,277	686,206	675,095	722,808	764,166	744,980	769,098	691,850	705,226	380,350	367,303	381,829	7,570,188
Facility Contract	67,642	45,590	61,976	46,822	74,814	65,727	57,939	38,881	37,419	24,751	21,822	15,854	559,237
Bill Patient	929,743	996,205	1,005,464	1,056,702	997,964	969,417	1,019,343	1,043,221	1,109,594	560,504	512,911	501,389	10,702,457
Total	3,639,580	3,660,770	3,761,268	3,914,769	3,929,156	4,033,571	3,878,313	3,868,284	3,859,216	2,037,303	1,992,223	2,135,477	40,709,930

Payer	Jan-16	Feb-16	Mar-16	Apr-16	May-16	Jun-16	Jul-16	Aug-16	Sep-16	Oct-16	Nov-16	Dec-16	12-Month %
Medicare	44.7%	42.5%	42.5%	43.6%	42.9%	44.8%	41.7%	42.8%	40.8%	42.3%	45.3%	47.0%	43.2%
Medicaid	9.1%	10.3%	11.2%	9.7%	10.3%	11.1%	10.7%	11.3%	11.2%	10.3%	9.4%	10.9%	10.5%
Insurance	18.7%	18.7%	17.9%	18.5%	19.4%	18.5%	19.8%	17.9%	18.3%	18.7%	18.4%	17.9%	18.6%
Facility Contract	1.9%	1.2%	1.6%	1.2%	1.9%	1.6%	1.5%	1.0%	1.0%	1.2%	1.1%	0.7%	1.4%
Bill Patient	25.5%	27.2%	26.7%	27.0%	25.4%	24.0%	26.3%	27.0%	28.8%	27.5%	25.7%	23.5%	26.3%
Total	99.9%	99.9%	99.9%	100.0%	99.9%	100.0%	100.0%	100.0%	100.1%	100.0%	99.9%	100.0%	100.0%

# AGENDA ITEM# 19

Board Mtg: 01/24/17

Presentation of Investment Report for the quarter ended December 31, 2016

#### Montgomery County Hospital District Investment Report Quarter Ended December 31, 2016

	Market						Market	Percentage	e Yield
	Value					Total	Value	Qtr Ended	Fiscal Year
Investment	 9/30/2016	 Additions	 Withdrawals	 Interest	In	crease (Decrease)	12/31/2016	12/31/2016	To Date
Woodforest Special Liquidity Fund - Capital Replacement Sinking Fund (13300)	\$ 3,721,294.72	\$ -	\$ -	\$ 5,789.30	\$	5,789.30	\$ 3,727,084.02	0.6200%	0.6200%
Woodforest Special Liquidity Fund - HCAP Catastrophic Fund (13600)	\$ 3,086,158.21	\$ -	\$ -	\$ 4,801.21	\$	4,801.21	\$ 3,090,959.42	0.6200%	0.6200%
Woodforest Securities - Certificate of Deposits (13500 + 13501)	\$ 6,503,338.51	\$ -	\$ (7,380.36)	\$ 5,562.94	\$	(1,817.42)	\$ 6,501,521.09	0.0400%	0.0400%
Texas Local Government Investment Pool (13100)	\$ 9,846,297.49	\$ 1,500,000.00	\$ (2,000,000.00)	\$ 8,662.44	\$	(491,337.56)	\$ 9,354,959.93	0.4039%	0.4039%
TexSTAR Local Government Investment Pool (13400)	\$ 9,335,751.96	\$ 1,500,000.00	\$ (1,500,000.00)	\$ 9,184.75	\$	9,184.75	\$ 9,344,936.71	0.4387%	0.4387%
Total	\$ 32,492,840.89	\$ 3,000,000.00	\$ (3,507,380.36)	\$ 34,000.64	\$	(473,379.72)	\$ 32,019,461.17		

This report and its attachments complies with the Investment Strategies and the Investment Policy of Montgomery County Hospital District, as well as Government Code Section 2256 ("Public Funds Investment Act") of the State of Texas.

Randy Johnson

Chief Executive Officer Investment Officer, Montgomery County Hospital District

D. Brett Allen, CPA

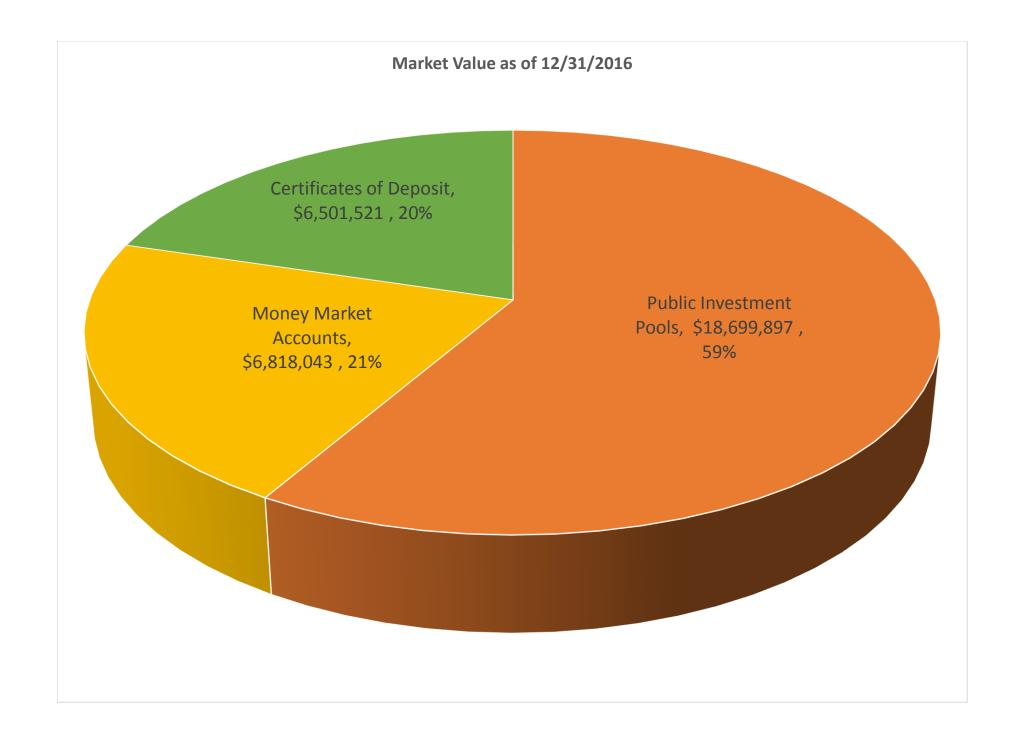
Chief Financial Officer Investment Officer, Montgomery County Hospital District

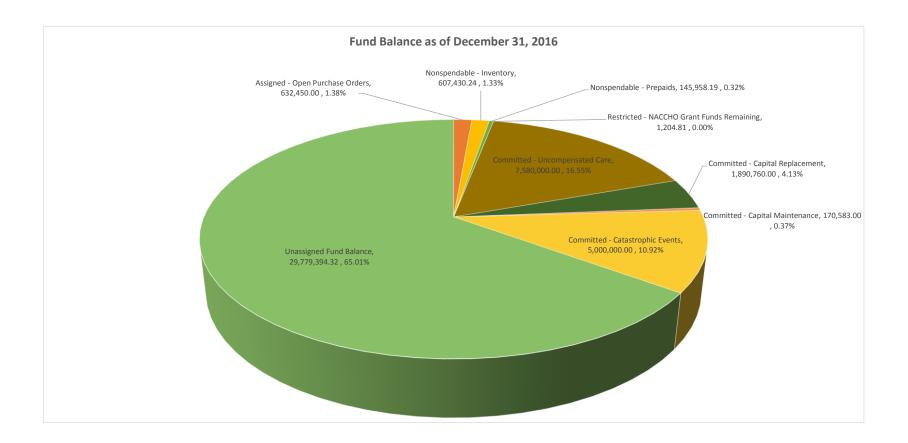
Chris Grice

Chris Grice, Treasurer, MCHD Board Investment Officer, Montgomery County Hospital District

#### Investment Report Quarter Ended December 31, 2016

					BOOK VALUE				MARKET	VALUE		
Investment	Fnd	Maturity Date	Book Value Book Value 9/30/2016	Additions	Deletions	Interest	Book Value 12/31/2016	 Market Value 9/30/2016	Net Book Activity	Market Value Change	Market Value 12/31/2016	Accrued Interest YTD
<u>General Fund</u> <u>Money Market Accounts</u> Woodforest Bank	01	N/A	<u>\$</u> 3,721,294.72	2 \$ -	<u>\$</u> -	<u>\$    5,789.30   </u> \$	3,727,084.02	\$ 3,721,294.72	5,789.30	<u>\$ - \$</u>	3,727,084.02	<u>\$                                    </u>
Woodforest Special Liquidity	01	N/A	\$ 3,086,158.2	<u>\$</u> -	<u>\$</u> -	<u>\$ 4,801.21</u>	3,090,959.42	\$ 3,086,158.21	6 4,801.21	<u>\$ - </u> \$	3,090,959.42	\$ 4,801.21
Certificates of Deposit Woodforest Securities	01	Various	<u>\$ 6,503,433.3</u>	<u> </u>	<u>\$ (1,339.6</u>	<u>1) \$   5,562.94  </u> \$	6,507,656.70	\$ 6,503,338.51	4,223.33	<u>\$ (6,040.75)</u> <u>\$</u>	6,501,521.09	<u>\$                                    </u>
Public Investment Pools Texpool	01	N/A	\$ 9,846,297.4	<u> </u>	0 <u></u> \$(2,000,000.0	<u>0)                                    </u>	9,354,959.93	\$ 9,846,297.49	6 (491,337.56)	<u>\$ - </u> \$	9,354,959.93	\$ 8,662.44
TexSTAR	01	N/A	\$ 9,335,751.9	<u>\$ 1,500,000.0</u>	0 \$ (1,500,000.0	<u>0)                                    </u>	9,344,936.71	\$ 9,335,751.96	9,184.75	<u>\$ - </u> \$	9,344,936.71	<u>\$ 9,184.75</u>
Total General Fund			\$ 32,492,935.7	<u>\$ 3,000,000.0</u>	0 <u>\$   (3,501,339.6</u>	<u>1)                                    </u>	32,025,596.78	\$ 32,492,840.89	6 (467,338.97)	<u>\$ (6,040.75)</u> <u>\$</u>	32,019,461.17	\$ 34,000.64
Grand Total			<u>\$ 32,492,935.7</u>	<u>\$ 3,000,000.0</u>	0 <u>\$ (3,501,339.6</u>	<u>1)                                    </u>	32,025,596.78	\$ 32,492,840.89	6 (467,338.97)	<u>\$ (6,040.75)</u> <u>\$</u>	32,019,461.17	\$ 34,000.64





#### Agenda Item # 20

## Montgomery County Hospital District

Budget Amendment - Fiscal Year Ending September 30, 2017 Supplement to the Amendment Presented to the Board on January 24, 2017

Department	Account	Description	Total	Notes	Impact
Total Increase / (Decrease)	in Revenue		0.00		
Administration EMS Materials Management Materials Management Materials Management Fleet Fleet Fleet Fleet	10-001-52300 10-007-57100 10-008-52754 10-008-52755 10-008-54200 10-010-52754 10-010-54700 10-010-57750 10-010-58600	Bank Charges Professional Fees Capital Purchases / Equipment Capital Purchases - Vehicles Durable Medical Equipment Capital Purchases / Equipment Fuel - Auto Small Equipment & Furniture Travel Expenses	22,200.00 36,500.00 (24,000.00) 24,000.00 (58,700.00) (6,000.00) (5,280.00) 6,000.00 5,280.00	Woodforest account analysis fee Baylor on-call Powerload coding to Vehicles Powerload coding to Vehicles Double budgeted Drivecam coding to Small Equipment Reclassification of expense Drivecam coding to Small Equipment Harris County toll road	increase expense increase expense decrease expense increase expense decrease expense decrease expense decrease expense increase expense increase expense
Total Increase / (Decrease)	in Expense		0.00		
Increase / (Decrease) Net F	evenue over Expe	enses	0.00		
FY 2017 Net Revenue over	Expenses		(521,876.59)		
FY 2017 Amended Net Rev	enue over Expens	es	(521,876.59)		

#### AGENDA ITEM: 20 CONSIDER AND ACT UPON RECOMMENDATIONS FOR AMENDMENTS TO BUDGET FOR FISCAL YEAR ENDING SEPTEMBER 30, 2017

#### **BUDGET AMENDMENT – SEPTEMBER 30, 2017**

THAT WHEREAS, therefore on September 6, 2016 the Board heard and approved the budget for the year 2016/2017 for the benefit of Montgomery County Hospital District; and

WHEREAS, to meet unusual and unforeseen conditions, which could not by reasonable and diligent thought and attention, have been included in the budget for 2016/17 adopted on September 6, 2016, or a line item transfer has been requested with no impact on the original budget, or a line item transfer has been requested with a positive impact on the original budget; and

WHEREAS, the Board by and through this budget amendment intends to reflect the funding provided and expenses incurred as a result of its operation and management of the Montgomery County Hospital District for the year 2016/2017 pursuant to its contractual responsibilities therefore.

NOW, THEREFORE, BE IT RESOLVED	• That upon motion of	, seconded
by	and duly carried by the following vote: AYES:	NAYS:,
the following amendment(s) to said budge	t is/are hereby authorized:	

Line	Account Number	Account Description	FY 2017 Annual Budget	FY 2017 Amended Budget	Increase / (Decrease) Net Revenue Over Expenses
1	10-001-52300	Bank Charges-Admin	0.00	22,200.00	22,200.00
2	10-007-57100	Professional Fees-EMS	256,000.00	292,500.00	36,500.00
3	10-008-52754	Capital Purchases-Equipment-Materials	780,000.00	756,000.00	(24,000.00
4	10-008-52755	Capital Purchases-Vehicles-Materials	0.00	24,000.00	24,000.00
5	10-008-54200	Durable Medical Equipment-Materials	243,064.00	184,364.00	(58,700.00
6	10-010-52754	Capital Purchases-Equipment-Fleet	144,095.00	138,095.00	(6,000.00
7	10-010-54700	Fuel-Auto-Fleet	500,004.00	494,724.00	(5,280.00
8	10-010-57750	Small Equipment & Furniture-Fleet	2,590.48	8,590.48	6,000.0
9	10-010-58600	Travel Expenses-Fleet	0.00	5,280.00	5,280.00
		Subtotal - Expenses	1,925,753.48	1,925,753.48	0.0
		Increase / (Decrease) Net Revenue over Expenses			0.0
		FY 2017 Annual Budget Change in Fund Balance			(521,873.59
		FY 2017 Amended Budget Change in Fund Balance			(521,873.59

#### AGENDA ITEM: 20 CONSIDER AND ACT UPON RECOMMENDATIONS FOR AMENDMENTS TO BUDGET FOR FISCAL YEAR ENDING SEPTEMBER 30, 2017

#### **BUDGET AMENDMENT – SEPTEMBER 30, 2017**

## BOARD MEETING DATE: January 24, 2017

**APPROVED BY:** 

Mark Cole, Vice Chairman

**Bob Bagley, Member** 

Sandy Wagner, Secretary

**Georgette Whatley, Member** 

Chris Grice, Treasurer

Kenn Fawn, Member

Brad Spratt, Member

AGENDA ITEM # 21

Consider and act on payment of District invoices (Mr. Grice, Treasurer-MCHD Board)

# TOTAL FOR INVOICES \$ 1,878,726.65

Vendor Name	Invoice Date	Invoice No.	Payment No.	Fayment Date	Invoice Description	Account No.	Account Description	Amount
ARON, NICOLE	1/13/2017	AAR011317	90332	1/13/2017	MONIES OWED TO EMPLOYEE	10-000-21400	Accrued Payroll-BS	\$602.07
							Totals for AARON, NICOLE:	\$602.07
BELL, LAUREN	12/6/2016	ABE120616	89694	12/7/2016	WELLNESS PROGRAM/PERSONAL TRAINING	10-025-54350	Employee Health\Wellness-Human	\$150.00
							Totals for ABELL, LAUREN:	\$150.00
DVANTAGE FINANCIAL SERVICES	1/2/2017	19950435	90256	1/11/2017	ACCT# 016-0803292-002 CANNON COPIER LEASE	10-015-55400	Leases/Contracts-Information Technology	\$141.93
						Totals f	or ADVANTAGE FINANCIAL SERVICES:	\$141.93
IKEN, MICHAEL COTY	12/6/2016	AIK120616	89696	12/7/2016	MILEAGE REIMBURSEMENT 12/02/16	10-009-56200	Mileage Reimbursements-OMD	\$24.30
	12/6/2016	AIK120616 \$23.92	89696	12/7/2016	MILEAGE REIMBURSEMENT 12/01/16	10-009-56200	Mileage Reimbursements-OMD	\$23.92
							Totals for AIKEN, MICHAEL COTY:	\$48.22
ALLDATA, LLC	1/1/2017	2002681931	90333	1/18/2017	REPAIR SERIES-OL1 ALL MAKES COVERAGE	10-010-54100	Dues/Subscriptions-Fleet	\$1,500.00
							Totals for ALLDATA, LLC:	\$1,500.00
ALLEN, BRETT	12/20/2016	ALL121616	89915	12/20/2016	REIMBURSEMENT - GTOT CONFERENCE PARKING	10-001-53150	Conferences - Fees, Travel, & Meals-Admin	\$19.01
							Totals for ALLEN, BRETT:	\$19.01
MAZON.COM LLC	12/5/2016	6006 12/20/16\$107.17	2287	12/14/2016	PRIME ACCOUNT RENEWAL	10-008-54100	Dues/Subscriptions-Mater	\$107.17
	12/10/2016	0398467 12/10/16	90258	1/11/2017	SUPPLIES	10-006-57750	Small Equipment & Furniture-Alarm	\$300.82
						10-008-56300	Office Supplies-Matls. Mgmt.	\$25.99
	12/10/2016	0398497 12/10/16-3	90258	1/11/2017	STATION SUPPLIES	10-004-57225	Radio Repair - Parts-Radio	\$67.20
						10-008-56300	Office Supplies-Matls. Mgmt.	\$390.57
						10-008-57900	Station Supplies-Mater	\$135.54
						10-008-58700	Uniforms-Matls. Mgmt.	\$937.00
						10-009-58500	Training/Related Expenses-CE-OMD	\$309.49
						10-016-57725	Shop Supplies-Facil	\$386.04
						10-025-54450	Employee Recognition-Human	\$69.94
						10-025-54450	Totals for AMAZON.COM LLC:	\$2,729.76
MERICAN AMBULANCE ASSOC.	12/5/2016	6006 12/20/16\$322.00	2288	12/14/2016	BOOKS FOR HENRIETTA	10-001-52600	Books/Materials-Admin	\$104.00
	12/5/2016	6006 12/20/16\$218.00	2288	12/14/2016	BOOKS/EMS	10-009-52600	Books/Materials-OMD	\$218.00
	12/21/2016	AME122116	90109	12/28/2016	2017 MEMBERSHIP RENEWAL	10-011-52700	Business Licenses-Billi	\$9,141.44
						Tota	Is for AMERICAN AMBULANCE ASSOC.:	\$9,463.44
AMERICAN TIRE DISTRIBUTORS INC	12/7/2016	S084552792	89782	12/14/2016	AMBULANCE TIRES	10-010-59150	Vehicle-Tires-Fleet	\$1,989.12
	12/15/2016	S085005739	90260	1/11/2017	AMBULANCE TIRES	10-010-59150	Vehicle-Tires-Fleet	\$2,179.44
	12/14/2016	S084945335	90260	1/11/2017	AMBULANCE TIRES	10-010-59150	Vehicle-Tires-Fleet	\$2,179.44
	1/5/2017	S085812431	90334	1/18/2017	AMBULANCE TIRES	10-010-59150	Vehicle-Tires-Fleet	\$1,551.36
			70554				AMERICAN TIRE DISTRIBUTORS INC:	\$7,899.36
AMERINET	12/5/2016	6006 12/20/16 \$62.62	2289	12/14/2016	FLOWERS	10-025-54350	Employee Health\Wellness-Human	\$62.62
	12/5/2016	6006 12/2016-\$62.62	2289	12/14/2016	FLOWERS	10-025-54350	Employee Health\Wellness-Human	\$62.62
	1/5/2017	6006 01/19 \$63.85		1/19/2017	FLOWER ORDER SARA RAMIREZ	10-025-54350	Employee Health/Wellness-Human	\$63.85
	1/5/2017	6006 01/19 \$ 119.84	2362	1/19/2017	FLOWER ORDER/DANIELL WILLIAMS	10-025-54350	Employee Health/Wellness-Human	\$119.84
	1/3/2017	0000 01/17 \$ 119.84	2362	1/17/2017	I LOWER O RDENDAMELE WILLIAMS	10-025-54550	Employee meanity enliess-numan	\$119.84

Vendor Name	Invoice Date		Payment No.	Payment Date	Invoice Description	Account No.	Account Description	Amount
	1/5/2017	6006 01/19 \$ 58.97	2362	1/19/2017	FLOWER ORDER KEVEN SOUSA AND FAMILY	10-025-54350	Employee Health\Wellness-Human	\$58.97
	1/5/2017	6006 01/19 \$ 62.62	2362	1/19/2017	FLOWER ORDER FAMILY OF ELLA LEE	10-025-54350	Employee Health\Wellness-Human	\$62.62
							Totals for AMERINET:	\$430.52
NDERSON, JORDAN	1/18/2017	AND011817		1/25/2017	EAGLES REGISTRATION FEE REIMBURSEMENT 01/18/17	10-000-14900	Prepaid Expenses-BS	\$230.00
							Totals for ANDERSON, JORDAN:	\$230.00
PCO INTERNATIONAL, INC.	12/16/2016	302019 01/2017	90261	1/11/2017	2017 APCO MEMBERSHIP DUES 26-50	10-006-54100	Dues/Subscriptions-Alarm	\$1,575.00
							Totals for APCO INTERNATIONAL, INC.:	\$1,575.00
PPLEONLINE	1/5/2017	1754 01/19 \$323.67	2363	1/19/2017	APPLE DEVELOPER ENTERPRISE PROGRAM - MEMBERSHII	10-015-53050	Computer Software-Information Technology	\$323.67
							Totals for APPLEONLINE:	\$323.67
RROW (VIDACARE)	12/5/2016	94419097	89916	12/20/2016	MEDICAL SUPPLIES	10-008-53900	Disposable Medical Supplies-Mater	\$1,884.80
	12/9/2016	94431763	90111	12/28/2016	EZ IO DRIVER	10-008-54200	Durable Medical Equipment-Mater	\$299.00
	12/9/2016	94431765	90111	12/28/2016	EZ-IO 25MM NEEDLES	10-008-53900	Disposable Medical Supplies-Mater	\$1,875.00
	12/19/2016	94457058	90186	1/4/2017	NEEDLES	10-008-53900	Disposable Medical Supplies-Mater	\$1,875.00
	12/9/2016	94431763 \$ 8.86	90186	1/4/2017	EZ-IO POWER DRIVER/BAL DUE SHIPPING	10-008-53900	Disposable Medical Supplies-Mater	\$8.86
							Totals for ARROW (VIDACARE):	\$5,942.66
SSOCIATION FOR PROF IN INFECTIO	1/17/2017	ASS011717	90335	1/18/2017	MEMBERSHIP & CHAPTER DUES	10-027-54100	Dues/Subscriptions-Emerg	\$225.0
					Totals for ASSOCIATION FC	or prof in Inf	ECTION CONTROL & EPIDEMIOLOGY:	\$225.00
T&T (105414)	12/5/2016	1754 12/2016 \$135.31	2290	12/14/2016	ACCT#2812598210 STATION 42 10/13/16-11/12/16	10-015-58310	Telephones-Service-Information Technology	\$135.31
	12/5/2016	1754 12/2016 \$138.87	2291	12/14/2016	ACCT#2812591182 STATION 30 10/13/16-11/12/16	10-015-58310	Telephones-Service-Information Technology	\$138.87
	12/5/2016	1754 12/2016 \$274.88	2292	12/14/2016	ACCT#2816893247 STATION 30 10/23/16-11/22/16	10-015-58310	Telephones-Service-Information Technology	\$274.88
	12/5/2016	1754 12/2016 \$279.54	2293	12/14/2016	ACCR#2816896865 STATION 31 10/23/16-11/22/16	10-015-58310	Telephones-Service-Information Technology	\$279.54
	12/13/2016	2812599426 12/13/16	90112	12/28/2016	STATION 41 12/13/16 - 01/12/17	10-015-58310	Telephones-Service-Information Technology	\$52.20
	12/21/2016	7131652005 12/21/16	90187	1/4/2017	T1-HISD 12/21/16 - 01/20/16	10-004-58310	Telephones-Service-Radio	\$238.10
	12/23/2016	2813670626 12/23/16	90188	1/4/2017	STATION 22 12/23/16-01/22/16	10-015-58310	Telephones-Service-Information Technology	\$235.7
	1/5/2017	1754 01/19 \$135.32	2364	1/19/2017	ACCT #2812598210 STATION 42	10-015-58310	Telephones-Service-Information Technology	\$135.32
	1/5/2017	1754 01/19 \$3.56	2365	1/19/2017	ACCT #2812591182 STATION 30	10-015-58320	Telephones - Long Distance-Information Tec	\$3.50
	1/5/2017	1754 01/19 \$274.92	2366	1/19/2017	ACCT #2816893247 STATION 30	10-015-58310	Telephones-Service-Information Technology	\$274.92
	1/5/2017	1754 01/19 \$279.58	2367	1/19/2017	ACCT #2816896865 STATION 31	10-015-58310	Telephones-Service-Information Technology	\$279.58
	1/5/2017	1754 01/19 \$135.32	2368	1/19/2017	ACCT #2812591182 STATION 30	10-015-58310	Telephones-Service-Information Technology	\$135.32
							Totals for AT&T (105414):	\$2,183.31
T&T (U-VERSE)	12/11/2016	145685137 12/11/16	89917	12/20/2016	STATION 24 12/12/16-1/11/16	10-015-58310	Telephones-Service-Information Technology	\$109.3
	12/22/2016	150883685 12/22/16	90189	1/4/2017	STATION 41 11/23/16-12/22/16	10-015-58310	Telephones-Service-Information Technology	\$110.3
	12/30/2016	145220893 12/30/16	90262	1/11/2017	STATION 42 12/01/16 - 12/31/16	10-015-58310	Telephones-Service-Information Technology	\$95.00
	1/5/2017	1754 01/19 \$100.34	2369	1/19/2017	ACCT #145685137 STATIO 24	10-015-58310	Telephones-Service-Information Technology	\$100.34
							Totals for AT&T (U-VERSE):	\$415.12
	12/15/2016	836735112X12232016	90113	12/28/2016	ACCT #836735112 11/16/16 - 12/15/16	10-015-58200	Telephones-Cellular-Information Technolog	\$79.58
AT&T MOBILITY-ROC (6463)	12/13/2010							
AT&T MOBILITY-ROC (6463)	12/10/2010					10-007-58200	Telephones-Cellular-EMS	\$37.99

Vendor Name	Invoice Date	e Invoice No.	Payment No.	Payment Date	Invoice Description	Account No.	Account Description	Amount
						10-015-58200	Telephones-Cellular-Information Technolog	\$79.58
							Totals for AT&T MOBILITY-ROC (6463):	\$283.54
AVESTA SYSTEMS, INC.	12/13/2016	12-16-11620	90114	12/28/2016	CANDIDATECARE FOR PEROID 12/12/16 - 01/11/17	10-025-57100	Professional Fees-Human	\$800.00
							Totals for AVESTA SYSTEMS, INC.:	\$800.00
AYRES, MITCH	1/4/2017	AYR010417 \$156.00	90336	1/18/2017	TUITION REIMBURSEMENT / FALL 2016	10-025-58550	Tuition Reimbursement-Human	\$156.00
							Totals for AYRES, MITCH:	\$156.00
BARBUSH RENTALS	12/5/2016	7809 12/2016 \$264.77	2294	12/14/2016	RENTAL CAR/K WEBB	10-011-53150	Conferences - Fees, Travel, & Meals-Billi	\$264.77
							Totals for BARBUSH RENTALS:	\$264.77
BAYLOR COLLEGE OF MEDICINE	12/16/2016	131660039-201611	90190	1/4/2017	MEDICAL DIRECTOR SALARY 11/01/16 - 11/30/16	10-009-57100	Professional Fees-OMD	\$19,171.61
						Tota	als for BAYLOR COLLEGE OF MEDICINE:	\$19,171.61
BEDAIR, ELIZABETH	12/6/2016	BED120616	89702	12/7/2016	WELLNESSPROGRAM/WEIGHT WATCHERS	10-025-54350	Employee Health\Wellness-Human	\$52.00
							Totals for BEDAIR, ELIZABETH:	\$52.00
BENTWATER ON THE NORTH SHORE,	12/13/2016	JAN 2017-002	89785	12/14/2016	STATION 44 RENT	10-000-14900	Prepaid Expenses-BS	\$1,201.00
						Totals for BENTWA	TER ON THE NORTH SHORE, LTD. (44):	\$1,201.00
BERG, GLORIA	1/18/2017	BER011817	90337	1/18/2017	PRESCRPTION SAFETY GLASSES REIMBURSEMENT	10-008-58700	Uniforms-Matls. Mgmt.	\$150.00
							Totals for BERG, GLORIA:	\$150.00
BLACK & VEATCH CORPORATION	12/16/2016	1237366	90338	1/18/2017	MICROWAVE NETWORK RFP ENGINERING EXPENSES	10-004-57100	Professional Fees-Radio	\$4,505.00
						Tota	s for BLACK & VEATCH CORPORATION:	\$4,505.00
BONDS JANITORIAL SERVICE	1/1/2017	2635 JAN	90339	1/18/2017	JANITORIAL SERVICES FOR JANUARY 2016	10-016-55600	Maintenance & Repairs-Buildings-Facil	\$6,136.55
							Totals for BONDS JANITORIAL SERVICE:	\$6,136.55
BOON-CHAPMAN (Prime DX)	12/7/2016	559	89789	12/14/2016	MEDICAL NECESSITY REVIEW NOVEMBER 2016	10-002-55700	Management Fees-PA	\$252.00
	12/14/2016	BOO121416	90119	12/28/2016	MEDICAL NECESSITY REVIEW DECEMBER 2016	10-002-55700	Management Fees-PA	\$20,720.50
	12/9/2016	558	90265	1/11/2017	CASE MANAGEMENT NOV 2016	10-002-55700	Management Fees-PA	\$3,531.25
	1/5/2017	564	90340	1/18/2017	MRIoA MEDICAL REVIEW DECEMBER 2016	10-002-55700	Management Fees-PA	\$229.15
	1/5/2017	565	90341	1/18/2017	MEDICAL NECESSITY REVIEWS DECEMBER 2016	10-002-55700	Management Fees-PA	\$315.00
	1/9/2017	566	90342	1/18/2017	CASE MANAGEMENT DECEMBER 2016	10-002-55700	Management Fees-PA	\$2,333.33
							Totals for BOON-CHAPMAN (Prime DX):	\$27,381.23
BOUND TREE MEDICAL, LLC	1/6/2017	70238134			CREDIT/ORIGINAL INV 82369629	10-008-54200	Durable Medical Equipment-Mater	(\$899.99)
	12/7/2016	82344844	89790	12/14/2016	MEDICAL SUPPLIES	10-008-54200	Durable Medical Equipment-Mater	\$605.84
	12/6/2016	82343304	89790	12/14/2016	MEDICAL SUPPLIES	10-008-54000	Drug Supplies-Mater	\$123.48
						10-008-53900	Disposable Medical Supplies-Mater	\$1,807.54
	12/5/2016	82341997	89790	12/14/2016	MEDICAL SUPPLIES	10-008-53900	Disposable Medical Supplies-Mater	\$1,150.00
	12/5/2016	82341996	89790	12/14/2016	MEDICAL SUPPLIES	10-008-53900	Disposable Medical Supplies-Mater	\$402.08
	12/9/2016	82347446	89790	12/14/2016	MEDICAL SUPPLIES	10-008-53900	Disposable Medical Supplies-Mater	\$1,645.80
	12/9/2016	82347447	89790	12/14/2016	MEDICAL SUPPLIES	10-008-54200	Durable Medical Equipment-Mater	\$1,907.79
			07770				* *	

Vendor Name	Invoice Date		Payment No.	Payment Date	Invoice Description	Account No.	Account Description	Amount
	12/8/2016	82346201	89790	12/14/2016	MEDICAL SUPPLIES	10-008-54000	Drug Supplies-Mater	\$282.00
	12/13/2016	82349768	90120	12/28/2016	MEDICAL SUPPLIES	10-008-54000	Drug Supplies-Mater	\$202.08
	12/14/2016	82351152	90120	12/28/2016	MEDICAL SUPPLIES	10-008-54200	Durable Medical Equipment-Mater	\$260.89
	12/14/2016	82351151	90120	12/28/2016	MEDICAL SUPPLIES	10-008-54000	Drug Supplies-Mater	\$202.08
	12/12/2016	82348570	90120	12/28/2016	MEDICAL SUPPLIES	10-008-54000	Drug Supplies-Mater	\$70.50
	12/19/2016	82354746	90191	1/4/2017	MEDICAL SUPPLIES	10-008-53900	Disposable Medical Supplies-Mater	\$51.60
	12/20/2016	82355974	90191	1/4/2017	MEDICAL SUPPLIES	10-008-53900	Disposable Medical Supplies-Mater	\$2,742.11
						10-008-54000	Drug Supplies-Mater	\$108.00
	12/20/2016	82355975	90191	1/4/2017	MEDICAL SUPPLIES	10-008-54000	Drug Supplies-Mater	\$5,004.00
	12/20/2016	82355973	90191	1/4/2017	MEDICAL SUPPLIES	10-008-54000	Drug Supplies-Mater	\$3,743.40
	12/16/2016	82353663	90191	1/4/2017	MEDICAL SUPPLIES	10-008-54200	Durable Medical Equipment-Mater	\$221.00
	12/30/2016	82365624	90343	1/18/2017	MEDICAL SUPPLIES	10-008-53900	Disposable Medical Supplies-Mater	\$1,604.58
	1/6/2017	82369629		2/6/2017	MEDICAL SUPPLIES	10-008-54200	Durable Medical Equipment-Mater	\$899.99
	1/10/2017	82372246		2/10/2017	MEDICAL SUPPLIES	10-008-53900	Disposable Medical Supplies-Mater	\$3,151.48
						10-008-54000	Drug Supplies-Mater	\$259.38
	1/9/2017	82371006		2/9/2017	MEDICAL SUPPLIES	10-008-53900	Disposable Medical Supplies-Mater	\$1,064.28
	1/10/2017	82372247		2/10/2017	MEDICAL SUPPLIES	10-008-53900	Disposable Medical Supplies-Mater	\$1,093.35
	1/11/2017	82373942		2/11/2017	MEDICAL SUPPLIES	10-008-54200	Durable Medical Equipment-Mater	\$1,440.26
	1/13/2017	61889708		2/13/2017	MEDICAL SUPPLIES	10-008-54200	Durable Medical Equipment-Mater	\$720.13
							Totals for BOUND TREE MEDICAL, LLC:	\$29,863.65
							· · · · · · · · · · · · · · · · · · ·	+_>,
BOWKER, JESSICA	12/29/2016	BOW122916	90185	12/29/2016	MONIES OWED TO EMPLOYEE-RETURNED UNIFORMS	10-008-58700	Uniforms-Matls. Mgmt.	\$1,663.32
,			20105				Totals for BOWKER, JESSICA:	\$1,663.32
								\$1,005.52
BRYANT, SHONA / BRYANT'S SIGNS	12/25/2016	1852	85263	1/21/2016	UNIT NUMBERS FOR NEW UNITS	10-010-52754	Capital Purchase - Equipment-Fleet	\$12.00
	12/20/2010	1002	85205	1/21/2010			or BRYANT, SHONA / BRYANT'S SIGNS:	\$12.00
						Totalo I		¢12.00
BUCKEYE INTERNATIONAL INC.	12/12/2016	108275	90121	12/28/2016	STATION SUPPLIES	10-008-57900	Station Supplies-Mater	\$150.20
	12/12/2010	100275	90121	12,20,2010			tals for BUCKEYE INTERNATIONAL INC.:	\$150.20
						10		¢150.20
C & R WATER SUPPLY, INC	12/5/2016	1754 12/20/16 \$3.50	2295	12/14/2016	ACCT# 1526 STATION 44 10/27/16-11/18/16	10-016-58800	Utilities-Facil	\$3.26
	12/5/2016	1754 12/20/16 \$82.72	2295	12/14/2016	ACCT# 1526 STATION 44 10/27/16-11/18/16	10-016-58800	Utilities-Facil	\$82.72
	12/5/2016	1754 12/20/16 \$ 90.6	2295	12/14/2016	ACCT# 1526 STATION 44 09/16/16-10/27/16	10-016-58800	Utilities-Facil	\$90.62
	12/5/2016	1754 12/20/16- \$3.50	2295	12/14/2016	ACCT# 1526 STATION 44 09/19/16-10/27/16	10-016-58800	Utilities-Facil	\$3.50
	1/5/2017	1754 01/19 \$85.98		1/19/2017	ACCT #1526 STATIO 44	10-016-58800	Utilities-Facil	\$85.98
	1/3/2017	1754 01/19 \$85.98	2371	1/19/2017	ACC1 #1520 STATIO 44	10-010-58800	Totals for C & R WATER SUPPLY, INC:	\$266.08
							TOTALS IOLO & R WATER SUFFLT, INC.	\$200.08
CANON FINANCIAL SERVICES	12/12/2016	16916703		1/4/2017		10.015.55400	Lesso (Contents Information Technologies	62 271 71
CANON FINANCIAL SERVICES	12/13/2016	10810702	90192	1/4/2017	SCHEDULE# 001-0735472-001 CONTRACT # DIR-TSL-3101	10-015-55400	Leases/Contracts-Information Technology	\$3,371.71
							Totals for CANON FINANCIAL SERVICES:	\$3,371.71
CAP FLEET UPFITTERS						10-010-57750	Small Equipment & Furniture-Fleet	\$2,975.40
						10-010-59050	Vehicle-Parts-Fleet	\$304.80
						10-010-57750	Small Equipment & Furniture-Fleet	\$100.00
	12/21/2016	523678	90193	1/4/2017	VEHICLE PARTS	10-010-59050	Vehicle-Parts-Fleet	\$591.75
	12/27/2016		90193	1/4/2017	VEHICLE PARTS	10-010-59050	Vehicle-Parts-Fleet	\$4,510.52
	12/2//2010	525171	90195	1/7/2017	- Line Li mano	10 010-57050	· emote i uno i feet	φτ,510.32

15500         869 122016 518.         22.6         12142016         STATION SIGNED EPEROPECT         10.016 5500         Mainesance & Repairs-Buildings-Facil         5100.04           125001         9900119 512.0         272         1190017         Montrel Light SWITE REPAR         10.016 5500         Mainesance & Repairs-Buildings-Facil         5100.04           120011         9900119 52.0         272         1190017         STATION SIGNEELINE PROJECT         10.016 5500         Mainesance & Repairs-Buildings-Facil         5350.0           130017         9900119 552.0         272         1190017         STATION SIGNEELINE PROJECT         10.016 5500         Mainesance & Repairs-Buildings-Facil         5350.0           130017         9900119 552.0         272         1190017         STATION SIGNEELINE PROJECT         10.016.5500         Mainesance & Repairs-Buildings-Facil         5350.0           130017         9900119 557.5         272         1190017         STATION SIGNEELINE PROJECT         10.016.5500         Mainesance & Repairs-Buildings-Facil         5350.0           1202016         5810069 122016         5979.0         1242016         STATION SIGNEELINE PROJECT         10.016.5500         Mainesance & Repairs-Buildings-Facil         5350.0           12130216         640069162 221316         5979.0         TATION SIGNEELINE PROJECT	Vendor Name	Invoice Date		Payment No.	Payment Date	Invoice Description	Account No.	Account Description	Amount
Description         OPEN OVERNMENT, NC:         13/2016         OPEN OVERNMENT, NC:         000157500         Compares Multissuace Information Techning         52/2016           13/2016         602027         9122         12/2016         PEN WIRE LOOKDANDER CALL         000157500         Compares Multissuace Information Techning         52/2016           13/2016         6017500         60202         11/1010         XARDENDORTER DESCRIPTION         00015700         Compares Multissuace Information Techning         53/2016           12/2016         6017500         601297         11/1010         XARDENDORTER DESCRIPTION         00015500         Compares Multissuace Multissua Multissua Mult		12/27/2016	523792	90266	1/11/2017	VEHICLE PARTS	10-010-59050	Vehicle-Parts-Fleet	\$1,474.00
101100         600174         91,22         102000         NP VR HPF VLOUXDED CADE         10110703         Compace Mathemano-Advanceme Lamber 1000000         1050000         ACC 100000000000000000000000000000000000								Totals for CAP FLEET UPFITTERS:	\$9,956.47
131100         6020741         9012         122000         MPTMPRPRINDMPDDCADE         HDD 5000         Computer Management demonstration of Marine         532000           1219200         601790         9020         111000         SATEACHLIPS NO DOW 1095         100.05500         Valids Pamer A Propersion of Marine         532.000           11000         601790         60199         100.05500         CompareS MaginSNG Cali Information of Marine         532.000           11000         601790         0.5500         CompareS MaginSNG Cali Information of Marine         530.000           11000         601790         0.5500         CompareS MaginSNG Cali Information of Marine         530.000           11000         601790         0.5500         CompareS MaginSNG Cali Information of Marine         600.0000           11000         6017900         100.000         S00.00000         S00.000000         Marine         A Rescharding-Fail         (170.49)           12001         1000000000000         2012001         7270         1000000         S00.00000000         Marine A Rescharding-Fail         (170.49)           12001         1000000000000000000000000000000000000	CDW GOVERNMENT, INC.	12/8/2016	GFR3846	89793	12/14/2016	LVO TOPSELLER 3YR PRIORITY	10-015-53000	Computer Maintenance-Information Technol	\$70.00
1214.00         622/27         91/27         122/28/14         AC DACK UNPRO 1007A UTS         0.01 9.507         Samil Experiment A framine Inframine I         555.00 <th< td=""><td></td><td>12/13/2016</td><td>GGQ0764</td><td></td><td>12/28/2016</td><td>HP 3YR HPE FOUNDATION CARE</td><td>10-015-53000</td><td>Computer Maintenance-Information Technol</td><td>\$4,250.00</td></th<>		12/13/2016	GGQ0764		12/28/2016	HP 3YR HPE FOUNDATION CARE	10-015-53000	Computer Maintenance-Information Technol	\$4,250.00
$ \begin{array}{cccccccccccccccccccccccccccccccccccc$		12/14/2016	GGZ4272		12/28/2016	APC BACK-UPS PRO 1000VA UPS	10-015-57750	Small Equipment & Furniture-Information T	\$840.00
1/10/17         GU227         9144         1/6/2017         ACRONE ELECTRONE CONTROL         0/0.05 5006         Composer Serious Information technology         53/30/0           1/6/01/01         GL20010         ACRONE PRO NEW ADGRE ACRORAT         10/01.0100         Composer Serious Information technology         53/30/0           CED         10/01/01         51/000         66/01/01         20/2016         66/01/01         50/00         Mainmance & Reprin Inhibitory Fail         51/000           10/01/01         52/000         66/01/2018         20/20         12/4/2016         FXLTDINS MICHINENCE         10/01/55/000         Mainmance & Reprin Inhibitory Fail         51/000           10/01/01         52/000         66/01/2018         20/20         12/4/2016         FXLTDINS MICHINENCE         10/01/55/00         Mainmance & Reprin Inhibitory Fail         51/000           10/01/01         50/00         Mainmance & Reprin Inhibitory Fail         51/000         51/000         51/000         55/000         Mainmance & Reprin Inhibitory Fail         53/000           10/01/01         50/00         Mainmance & Reprin Inhibitory Fail         50/000         50/000         Mainmance & Reprin Inhibitory Fail         50/000           10/01/01         50/01         Mainmance & Reprin Inhibitory Fail         50/010         50/000 <t< td=""><td></td><td>12/19/2016</td><td>GHT7570</td><td>90267</td><td>1/11/2017</td><td>LIND 72IN OUTPUT CABLE</td><td>10-010-59050</td><td>Vehicle-Parts-Fleet</td><td>\$261.47</td></t<>		12/19/2016	GHT7570	90267	1/11/2017	LIND 72IN OUTPUT CABLE	10-010-59050	Vehicle-Parts-Fleet	\$261.47
14207         0LS606         252017         ACRO DC PRO NEW ADORE ACROMAT         10-01-5100         Decisibility copression in the second seco		12/16/2016	GHP5621	90267	1/11/2017	SAMSUNG 24IN LED MONITOR	10-015-53100	Computer Supplies/Non-CapInformation T	\$1,720.00
CED         1252016         989 1265 \$170.49         CREDIT         10.916 5500         Mantenance & Regina Patinga Facil         (5170.49)           2ED         1252016         980 122016 \$170.4         1214216         KTATIONS SIGNETIANET         10.916 5500         Mantenance & Regina Patinga Facil         (5170.49)           1252016         980 122016 \$170.4         2266         1214216         KTATIONS SIGNETIANET KANCT         10.916 5500         Mantenance & Regina Patinga Facil         (5170.49)           152017         9800.1982.50         2272         11/92017         SIGNETINE REPAIR         (0.016.5500         Mantenance & Regina Patinga Facil         5530.01           152017         9800.1982.50         2272         11/92017         SIGNETINE REPAIR         (0.016.5500         Mantenance & Regina Patinga Facil         5530.0           152017         9800.1987.55.         2372         11/92017         SIGNETINE REPAIR         (0.016.5500         Mantenance & Regina Patinga Facil         5530.0           152017         9800.1987.57.52         2372         11/92017         SIGNETINE REPAIR         (0.016.5500         Mantenance & Regina Patinga Facil         5130.52           1215216         9800.01687.57         2372         11/92016         STATION 30 110.01612.0163.60         Dolole5.5800         Dalator Facil		1/1/2017	GJL7279	90344	1/18/2017	ACRONIS ELECTRONIC DISTRIBUTION	10-015-53050	Computer Software-Information Technology	\$3,307.50
SED         12500         809 1220 \$17.04         CREDT         100.05500         Matemane & Repain-Building-Facil         57.070           125001         809 1220 16 \$17.4         1214206         TACLITUS MAINTENANCE         100.0165500         Matemane & Repain-Building-Facil         57.070           125001         900 1220 16 \$17.4         1214206         TACLITUS MAINTENANCE         100.0165500         Matemane & Repain-Building-Facil         57.070           125001         900 1220 16 \$17.4         1214206         TACLITUS MAINTENANCE         100.0165500         Matemane & Repain-Building-Facil         58.050           125007         900 119 \$22.50         237         1192017         STATION 31 SUBGELDE REPAIR         100.0165500         Matemane & Repain-Building-Facil         58.250           125007         900 119 \$35.56         237         1192017         STATION 10 100/16 120516         00.016 \$500         Matemane & Repain-Building-Facil         58.550           125007         900 119 \$35.56         237         1192010         STATION 10 100/16 120516         00.016 \$500         Matemane & Repain-Building-Facil         58.557           1212010         911644 121374         89.99         1220206         STATION 10 100/16 120516         00.016 \$500         Matemane & Repain-Building-Facil         58.557           121		1/6/2017	GLS6406		2/5/2017	ACRO DC PRO NEW ADOBE ACROBAT	10-010-54100	Dues/Subscriptions-Fleet	\$385.00
1252016         5691 22016 5104         1214201         FACULTIESNAMENTEC         10 10 5590         Mainenaare & Rujins-Baidlage-Fed         50104           1252016         5001 22016 5103         2206         12142010         SATATONS SHORELINE PROJECT         10 01 65500         Mainenae & Rujins-Baidlage-Fed         50102           152017         5000 109 52.56         2772         11/9207         STATION SHORELINE PRAIR         100.16.5500         Mainenae & Rujins-Baidlage-Fed         522.9           152017         5000 119 52.56         2772         11/9207         STATION S1 SHORELINE REPAR         100.16.5500         Mainenae & Rujins-Baidlage-Fed         525.9           152017         5900 11/9 52.56         2772         11/9207         STATION 19 1100/16/20716         10 016.5500         Mainenae & Rujins-Baidlage-Fed         55.95           CENTERFOINT ENERGY (RELIN)         1242016         STATION 19 1100/16/20716         10 016.5800         Uaine-Faci         59.05           12152016         60069642 212131         89919         1220216         STATION 19 1100/16/20716         10 016.5800         Uaine-Faci         50.05           12152016         60069642 212131         89919         1220216         STATION 19 112016/12/2016         10 016.5800         Uaine-Faci         50.05           12152016								Totals for CDW GOVERNMENT, INC.:	\$10,833.97
125701         900 (22016 180.         226         1214206         STATIONS SIGNELT PROTECT         10.0165500         Maineance & Repair-Building-Facil         5100.0           152017         900.019 52.00         2372         1192017         MIO 1970.1 SIGNELINE REPAIR         10.0165500         Maineance & Repair-Building-Facil         520.0           152017         990.01/9 52.00         2372         1192017         SIGN 700.1 SIGNELINE REPAIR         10.0165500         Maineance & Repair-Building-Facil         552.0           152017         990.01/9 52.50         2372         1192017         SIGN 700.1 SIGNELINE REPAIR         10.0165500         Maineance & Repair-Building-Facil         552.0           152017         990.01/9 55.50         2372         1192017         SIGN 700.1 SIGNELINE REPAIR         10.0165500         Maineance & Repair-Building-Facil         552.0           152017         990.01/9 55.50         997.4         1242016         STATION 10 11.03/612.123/6         10.016.5500         Unities-Facil         552.0           1213020         981.01641         127.3/6         997.4         1242016         STATION 10 11.03/612.123/6         10.016.5500         Unities-Facil         580.0           1213020         901.0517         901.05         1182017         STATION 10 1.02/616.123/16         10.016.5500	CED	12/5/2016	8669 12/05 \$170.49			CREDIT	10-016-55600	Maintenance & Repairs-Buildings-Facil	(\$170.49)
152017         9900.19 50.46         272         1/92017         MM OPPCE LIGHT SWTHC REPAR         10.016 5560         Maineane & Repairs-Builings-Facil         50.04           123017         9900 (1/9 52.56         272         1/92017         STATION 31 SIORELINE REPAR         10.016 5560         Maineane & Repairs-Builings-Facil         525.00           1202017         9900 (1/9 52.56         272         1/92017         STATION 20 TIMER FOR LIGHTS         10.016 5560         Maineane & Repairs-Builings-Facil         525.00           1202017         9900 (1/9 52.56         272         1/92017         STATION 10 110516120616         10.016 55800         Maineane & Repairs-Builings-Facil         525.00           CENTERPOINT ENERGY (RELIP)         1242016         S82004 9120616         STATION 10 110516120616         10.016 58800         Uillise-Facil         525.00           12132016         600096042 12716         99194         1220010         STATION 31 10.0161.21316         10.016 58800         Uillise-Facil         525.00           12132016         600096042 12717         99194         142017         STATION 31 10.216.12316         10.016 58800         Uillise-Facil         525.00           123016         982004-9109017         9914         1482017         STATION 31 10.2016.12316         10.016 58800         Uillise-Facil		12/5/2016	8669 12/20/16 \$170.4		12/14/2016	FACILITIES/MAINTENANCE	10-016-55600	Maintenance & Repairs-Buildings-Facil	\$170.49
$ \begin{array}{cccccccccccccccccccccccccccccccccccc$		12/5/2016	9390 12/20/16 \$ 180.	2296	12/14/2016	STATIONS SHORELINE PROJECT	10-016-55600	Maintenance & Repairs-Buildings-Facil	\$180.00
$ \begin{array}{ c c c c c c c c c c c c c c c c c c c$		1/5/2017	9390 01/19 \$40.46	2372	1/19/2017	MM OFFICE LIGHT SWITHC REPAIR	10-016-55600	Maintenance & Repairs-Buildings-Facil	\$40.46
15/2017         990 90/19 557.6         772         1/19/2017         STATION 20 TIMER FOR LIGHTS         10-016-5500         Maineanace & Repain-Building-Facil         537.5           CENTERPOINT ENERGY (REL109)         126,2016         857.096         12/14/2016         STATION 10 11/10/14/21/316         10-016-5800         Unlines-Facil         537.55           CENTERPOINT ENERGY (REL109)         12/16/2016         857.000         57.56         77.000         57.56         10-016-5800         Unlines-Facil         537.56           12/13/2016         6006986422 21/13/1         99919         12/20/2016         STATION 31 11/01/16/21/316         10-016-5800         Unlines-Facil         537.56           12/20/2016         501151         9014         14/2017         STATION 31 11/01/16/21/316         10-016-5800         Unlines-Facil         538.69           12/32/016         90151 51 22/716         9014         14/2017         STATION 30 11/22/16/12/21/61         10-016-5800         Unlines-Facil         538.69           12/32/016         937973 51 22/716         90145         11/82/017         STATION 31 11/9/16/10/17/17         10-016-5800         Unlines-Facil         539.05           12/32/01         937973 51 22/716         90155         11/82/017         STATION 31 12/9/16-01/18/16         10-016-5800		1/5/2017	9390 01/19 \$22.50	2372	1/19/2017	STATION 31 SHORELINE REPAIR	10-016-55600	Maintenance & Repairs-Buildings-Facil	\$22.50
Totals for CED.         \$335.52           CENTERPOINT ENERGY (REL109)         126/2016         \$852008 9120616         \$9794         121/20216         \$STATION 10110/16/12/016         10-016-58800         Utilities-Facil         \$1995           121/32016         98116148 12/13/16         \$9919         12202016         \$STATION 13111/01612/13/16         10-016-58800         Utilities-Facil         \$2920           121/32016         9000986122 /21/31         \$9919         12202016         \$STATION 13111/01612/13/16         10-016-58800         Utilities-Facil         \$2920           121/32016         85706735 1230/16         9028         1/11/2017         \$STATION 301222/1612/27/16         10-016-58800         Utilities-Facil         \$50193           1/202017         8582089 90.00/17         90345         1/152017         STATION 30122/01-01/05/17         10-016-58800         Utilities-Facil         \$5099           1/92017         8582089 90.00/17         90345         1/152017         STATION 31 12/01/6-0/1/8/16         10-015-58310         Utilities-Facil         \$529.04           CENTURY LINK (Phoenix)         12/192016         313194646 12/19/16         90195         1/42017         STATION 31 12/01/6-0/1/8/16         10-025-5450         Employee Recognition Human         \$190.69           CHAPA, IDA         12/1620		1/5/2017	9390 01/19 \$35.00	2372	1/19/2017	SHOP TOOLS	10-016-57700	Shop Tools-Facil	\$35.00
CENTERPOINT ENERGY (REL109)         12 66216         882008-9120616         874710N 10 110.016120616         10-016-5880         Unities-Reil         5920           12 1232016         88116148 12/1316         89919         12202016         STATION 10 11.0016121316         10-016-5880         Unities-Reil         52920           12 1232016         600089642-2 12131         89919         12202016         STATION 10 11.0016121316         10-016-5880         Unities-Reil         53934           12 202016         501100 12 201612/216         10.0105         10-016-5880         Unities-Facil         5380           12 202016         501100 5         501100 5         10016 5880         Unities-Facil         53103           12 202016         501100 5         11/2017         STATION 10 120216122016         10-016 5880         Unities-Facil         53103           15 2017         882089-90 L0917         90345         11/2017         STATION 10 1202160105177         10-016 5880         Unities-Facil         53005           19 2017         882089-90 L0917         90345         11/2017         STATION 14 12/916 - 01/18/16         10-015 58310         Telephones-Service-Information Technolog         52904           CENTURY LINK (Phoenix)         2192016         8142017         STATION 34 12/916 - 01/18/16         10-015 58		1/5/2017	9390 01/19 \$57.56	2372	1/19/2017	STATION 20 TIMER FOR LIGHTS	10-016-55600	Maintenance & Repairs-Buildings-Facil	\$57.56
12132016         98116148         12202016         STATION 13 11/10/16-12/13/16         10-016-58800         Uilinies-Facil         529.20           12132016         6400698612-3 12/131         89919         12202016         STATION 13 11/00/16-12/13/16         10-016-58800         Uilinies-Facil         529.20           12132016         6400698612-3 12/316         90234         11/42017         STATION 33 11/20/16-12/13/16         10-016-58800         Uilinies-Facil         510.35           12202016         8570753 12/20/16         90236         11/18/2017         STATION 30 11/28/16-12/016         10-016-58800         Uilinies-Facil         510.35           15/2017         8589239 01/05/17         90345         11/8/2017         STATION 10 12/26/16-01/05/17         10-016-58800         Uilinies-Facil         519.06           19/2017         8589239 01/05/17         90345         11/8/2017         STATION 34 12/19/16-01/18/16         10-015-58310         Telephones-Service-Information Technology         5259.04           CENTURY LINK (Phoenix)         12/19/2016         313194646 12/19/16         90195         14/2017         STATION 34 12/19/16-01/18/16         10-015-58310         Telephones-Service-Information Technology         5259.04           CHARY EL COMMUNICATIONS         12/8/2016         635377 12/08/16         899272         12/2								Totals for CED:	\$335.52
12132016         64009842-212131         8999         12202016         STATION 43 11.09/16-12/316         10-016-58800         Utilities-Facil         529.84           12272016         2913164         1227/16         90194         1/4/2017         STATION 30 1222/16-1227/16         10-016-58800         Utilities-Facil         581807           12272016         89796735         122016         89796735         1/18/2017         STATION 30 1222/16-1227/16         10-016-58800         Utilities-Facil         581807           1502017         8889230         90/0917         90345         1/18/2017         STATION 10 12/06/16/01/9/17         10-016-58800         Utilities-Facil         5819.05           19/2017         888208-90.09/17         90345         1/18/2017         STATION 10 12/06/16/01/9/17         10-016-58800         Utilities-Facil         589.05           19/2017         888208-90.09/17         90345         1/18/2017         STATION 31 12/9/16-01/18/16         10-015-58310         Telephones-Service-Information Technology         5259/04           CENTURY LINK (Phoenix)         12/19/206         CHA121616         89920         12/20/201         REIMBURSEMEN FOR CANDY PURCHASED FOR AWARDS I         10-025-5450         Employee Recognition-Human         5190.69           CHAPA, IDA         12/16/201         89872	CENTERPOINT ENERGY (REL109)	12/6/2016	8882008-9 12/06/16	89794	12/14/2016	STATION 10 11/03/16-12/06/16	10-016-58800	Utilities-Facil	\$19.05
1227/2016         9201316-81227/16         90194         1/42017         STATION 30 1222/16-1227/16         10-016-58800         Utilities-Facil         \$18.07           12207/2016         88796735 1220/16         90268         1/1/12017         STATION 30 1122/16-12/20/16         10-016-58800         Utilities-Facil         \$18.07           1/52017         8852030 0.05/17         90345         1/182017         MCHD CAMPUS 12/02/16-01/05/17         10-016-58800         Utilities-Facil         \$18.07           1/52017         8852030 0.05/17         90345         1/182017         MCHD CAMPUS 12/02/16-01/05/17         10-016-58800         Utilities-Facil         \$18.07           1/52017         885208-90 1/09/17         90345         1/182017         STATION 34 12/19/16-01/18/16         10-015-58310         Telephones-Service-Information Technology         \$255.04           CEENTURY LINK (Phoenix)         12/19/2016         \$13194646 12/19/16         90195         1/4/2017         STATION 34 12/19/16-01/18/16         10-015-58310         Telephones-Service-Information Technology         \$255.04           CHAPA, IDA         12/16/2016         CHA121616         \$9920         1/2/20/16         STATION 22 12/18/16/01/7/17         10-015-58310         Telephones-Service-Information Technology         \$89.98           LAPA, IDA         12/16/2016		12/13/2016	98116148 12/13/16	89919	12/20/2016	STATION 13 11/10/16-12/13/16	10-016-58800	Utilities-Facil	\$29.20
12302010       8796735 122016       90268       1/1/2017       STATION 20 11/28/16-12/30/16       10-016-58800       Utilities-Facil       S10133         1/5/2017       8589239 01/09/17       90345       1/18/2017       STATION 20 11/28/16-12/30/16       10-016-58800       Utilities-Facil       S886.94         1/9/2017       85890239 01/09/17       90345       1/18/2017       STATION 10 12/06/16-01/09/17       10-016-58800       Utilities-Facil       S886.94         1/9/2017       85890239 01/09/17       90345       1/18/2017       STATION 10 12/06/16-01/09/17       10-016-58800       Utilities-Facil       S19.05         CENTURY LINK (Phoenix)       12/19/2016       31319464 12/19/16       90195       1/4/2017       STATION 34 12/19/16 - 01/18/16       10-015-58310       Telephones-Service-Information Technology       S2259.04         CHAPA, IDA       12/16/2016       CHA121616       89920       12/20/2016       REIMBURSEMEN FOR CANDY PURCHASED FOR AWARDS I       10-025-5450       Employee Recognition-Human       S190.69         CHAPA, IDA       12/8/2016       035377 12/08/16       89872       12/14/2016       STATION 22 12/18/16/01/17/17       10-015-58310       Telephones-Service-Information Technology       S89.98         CHAVERS, BRAD       12/8/2016       GA3377 12/08/16       89872       12/14/2017 <td></td> <td>12/13/2016</td> <td>6400698642-2 12/13/1</td> <td>89919</td> <td>12/20/2016</td> <td>STATION 43 11/09/16-12/13/16</td> <td>10-016-58800</td> <td>Utilities-Facil</td> <td>\$29.84</td>		12/13/2016	6400698642-2 12/13/1	89919	12/20/2016	STATION 43 11/09/16-12/13/16	10-016-58800	Utilities-Facil	\$29.84
1/52017       88589239 01.05/17       90345       1/18/2017       MCHD CAMPUS 12/02/16-01/5/17       10-016-5800       Uilities-Facil       586.94         1/9/2017       8852088-9 01/9/17       90345       1/18/2017       STATION 10 12/06/16-01/9/17       10-016-5800       Uilities-Facil       519.05         CENTURY LINK (Phoenix)       12/19/2016       31394646 12/19/16       90195       1/4/2017       STATION 34 12/19/16 - 01/18/16       10-015-5810       Telephones-Service-Information Technologs       5259.04         CENTURY LINK (Phoenix)       12/16/2016       CHA121616       89920       12/20/2016       REIMBURSEMEN FOR CANDY PURCHASED FOR AWARDS I       10-015-5810       Telephones-Service-Information Technologs       5259.04         CHAPA, IDA       12/16/2016       CHA121616       89920       12/20/2016       REIMBURSEMEN FOR CANDY PURCHASED FOR AWARDS I       10-015-5810       Telephones-Service-Information Technologs       589.98         CHAPA, IDA       12/16/2016       693577 12/08/16       89872       12/14/2016       STATION 22 12/18/16-01/17/17       10-015-5810       Telephones-Service-Information Technologs       589.98         CHAVERS, BRAD       12/14/2016       89872       12/14/2016       STATION 22 12/18/16-01/17/17       10-015-5810       Telephones-Service-Information Technologs       589.98         CHAVERS, B		12/27/2016	9201316-8 12/27/16	90194	1/4/2017	STATION 30 12/22/16-12/27/16	10-016-58800	Utilities-Facil	\$18.07
19/2017       882008-9 01/09/17       9345       1/18/2017       STATION 10 12/06/16-01/09/17       10-016-58800       Utilities-Facil       \$19.05         CENTURY LINK (Phoenix)       12/19/2016       313194646 12/19/16       90195       1/4/2017       STATION 34 12/19/16 - 01/18/16       10-015-58310       Telephones-Service-Information Technology       \$2259.04         CENTURY LINK (Phoenix)       12/16/2016       CHA121616       89920       1/2/20206       REIMBURSEMEN FOR CANDY PURCHASED FOR AWARDS I       10-025-54450       Employee Recognition-Human       \$190.69         CHARTER COMMUNICATIONS       12/8/2016       035377 1/2/8/16       89872       12/14/2016       STATION 22 12/18/16-01/17/17       10-015-58310       Telephones-Service-Information Technology       \$89.98         CHAVERS, BRAD       12/14/2016       STATION 22 01/18/17-02/17/17       10-015-58310       Telephones-Service-Information Technology       \$89.98         CHAVERS, ERAD       12/14/2016       STATION 22 01/18/17-02/17/17       10-015-58310       Telephones-Service-Information Technology       \$89.98         CHAVERS, ERAD       12/14/2016       STATION 22 01/18/17-02/17/17       10-015-58310       Telephones-Service-Information Technology       \$89.98         CHAVERS, ERAD       12/14/2016       STATION 22 01/18/17-02/17/17       10-015-58310       Telephones-Service-Information T		12/30/2016	88796735 12/30/16	90268	1/11/2017	STATION 20 11/28/16-12/30/16	10-016-58800	Utilities-Facil	\$101.93
Totals for CENTERPOINT ENERGY (REL109):       \$1,104.08         CENTURY LINK (Phoenix)       12/19/2016       313194646 12/19/16       90195       1/4/2017       STATION 34 12/19/16 - 01/18/16       10-015-58310       Telephones-Service-Information Technology       \$259.04         CENTURY LINK (Phoenix)       12/16/2016       CHA121616       89920       12/20/2016       REIMBURSEMEN FOR CANDY PURCHASED FOR AWARDS I       10-025-5450       Employee Recognition-Human       \$190.69         CHAPA, IDA       12/16/2016       035377 12/08/16       89872       12/14/2016       STATION 22 12/18/16-01/17/17       10-015-58310       Telephones-Service-Information Technology       \$89.98         CHAPE COMMUNICATIONS       12/8/2016       035377 12/08/16       89872       12/14/2016       STATION 22 12/18/16-01/17/17       10-015-58310       Telephones-Service-Information Technology       \$89.98         1/8/2017       035377 01/08/017       90378       1/18/2017       STATION 22 01/18/17-02/17/17       10-015-58310       Telephones-Service-Information Technology       \$89.98         CHAVERS, BRAD       12/14/2016       CHA121416       90196       1/4/2017       MILEAGE REIMBURSEMENT 12/14/16       10-007-56200       Mileage Reimbursements-EMS       \$24.08         CHAVEZ, CECILIA       19/2017       CHA010917 41.03       90346       1/18/2017 <t< td=""><td></td><td>1/5/2017</td><td>88589239 01/05/17</td><td>90345</td><td>1/18/2017</td><td>MCHD CAMPUS 12/02/16-01/05/17</td><td>10-016-58800</td><td>Utilities-Facil</td><td>\$886.94</td></t<>		1/5/2017	88589239 01/05/17	90345	1/18/2017	MCHD CAMPUS 12/02/16-01/05/17	10-016-58800	Utilities-Facil	\$886.94
CENTURY LINK (Phoenix) 12/19/2016 31319464 12/19/16 90195 14/2017 91A12017 STATION 34 12/19/16 - 01/18/16 10-01/18/16 10-015-58310 Telephones-Service-Information Technology 5259.04 Totals for CENTURY LINK (Phoenix): 5259.04 CHAPA, IDA 12/16/2016 CHA121616 89920 12/20/2016 REIMBURSEMEN FOR CANDY PURCHASED FOR AWARDS I 10-025-54450 Employee Recognition-Human 1900.69 Totals for CHAPA, IDA: 5190.69 CHAPER COMMUNICATIONS 12/8/2016 0035377 12/08/16 89872 12/14/2016 STATION 22 12/18/16-01/17/17 10-015-58310 Telephones-Service-Information Technology 589.98 18/2017 0035377 01/08/017 90378 1/18/2017 STATION 22 01/18/17-02/17/17 10-015-58310 Telephones-Service-Information Technology 589.98 Totals for CHAPER COMMUNICATIONS: 5179.96 CHAVERS, BRAD 12/14/2016 CHA121416 90196 1/4/2017 MILEAGE REIMBURSEMENT 12/14/16 10-007-5620 Mileage Reimbursements-EMS 524.08 Totals for CHAVERS, BRAD: 524.08 CHAVEZ, CECILIA 19/2017 CHA010917 41.03 9036 1/18/2017 BULLETIN BOARD SUPPLIES REIMBURSEMENT 10-025-54450 Employee Recognition-Human 541.03		1/9/2017	8882008-9 01/09/17	90345	1/18/2017	STATION 10 12/06/16-01/09/17	10-016-58800	Utilities-Facil	\$19.05
CHAPA, IDA 12/16/2016 CHA121616 89920 12/20/2016 REIMBURSEMEN FOR CANDY PURCHASED FOR AWARDS I 10-025-54450 Employee Recognition-Human 5190.69 Totals for CHAPA, IDA 12/8/2016 0035377 12/08/16 89872 12/14/2016 STATION 22 12/18/16-01/17/17 10-015-58310 Telephones-Service-Information Technology 589.98 1/8/2017 0035377 01/08/017 90378 1/18/2017 STATION 22 12/18/16-01/17/17 10-015-58310 Telephones-Service-Information Technology 589.98 Totals for CHAPTER COMMUNICATIONS 12/8/2016 0035377 01/08/017 90378 1/18/2017 STATION 22 12/18/16-01/17/17 10-015-58310 Telephones-Service-Information Technology 589.98 Totals for CHAPTER COMMUNICATIONS: 5179.96 CHAVERS, BRAD 12/14/2016 CHA121416 90196 1/4/2017 MILEAGE REIMBURSEMENT 12/14/16 10-007-56200 Mileage Reimbursements-EMS 524.08 Totals for CHAVERS, BRAD: \$24.08 CHAVEZ, CECILIA 19/2017 CHA010917 41.03 90346 1/18/2017 BULLETIN BOARD SUPPLIES REIMBURSEMENT 10-025-54450 Employee Recognition-Human 541.03							Tota	Is for CENTERPOINT ENERGY (REL109):	\$1,104.08
CHAPA, IDA       12/16/2016       CHA121616       89920       12/20/2016       REIMBURSEMEN FOR CANDY PURCHASED FOR AWARDS I       10-025-5450       Employee Recognition-Human       \$190.69         CHARTER COMMUNICATIONS       12/8/2016       0035377 12/08/16       89872       12/14/2016       STATION 22 12/18/16-01/17/17       10-015-58310       Telephones-Service-Information Technology       \$899.98         1/8/2017       0035377 01/08/017       90378       1/18/2017       STATION 22 01/18/17-02/17/17       10-015-58310       Telephones-Service-Information Technology       \$89.98         CHAVERS, BRAD       12/14/2016       CHA121416       90196       1/4/2017       MILEAGE REIMBURSEMENT 12/14/16       10-007-56200       Mileage Reimbursements-EMS       \$24.08         CHAVEZ, CECILIA       1/9/2017       CHA010917 41.03       90346       1/18/2017       BULLETIN BOARD SUPPLIES REIMBURSEMENT       10-025-54450       Employee Recognition-Human       \$41.03	CENTURY LINK (Phoenix)	12/19/2016	313194646 12/19/16	90195	1/4/2017	STATION 34 12/19/16 - 01/18/16	10-015-58310	Telephones-Service-Information Technology	\$259.04
CHARTER COMMUNICATIONS       12/8/2016       0035377 12/08/16       89872       12/14/2016       STATION 22 12/18/16-01/17/17       10-015-58310       Telephones-Service-Information Technology       \$89.98         L1/8/2017       0035377 01/08/017       90378       1/18/2017       STATION 22 01/18/17-02/17/17       10-015-58310       Telephones-Service-Information Technology       \$89.98         CHAVERS, BRAD       12/14/2016       CHA121416       90196       1/4/2017       MILEAGE REIMBURSEMENT 12/14/16       10-007-56200       Mileage Reimbursements-EMS       \$24.08         CHAVEZ, CECILIA       1/9/2017       CHA010917 41.03       90346       1/18/2017       BULLETIN BOARD SUPPLIES REIMBURSEMENT       10-025-54450       Employee Recognition-Human       \$41.03								Totals for CENTURY LINK (Phoenix):	\$259.04
CHARTER COMMUNICATIONS       12/8/2016       0035377 12/08/16       89872       12/14/2016       STATION 22 12/18/16-01/17/17       10-015-58310       Telephones-Service-Information Technology       \$89.98         1/8/2017       0035377 01/08/017       90378       1/18/2017       STATION 22 12/18/16-01/17/17       10-015-58310       Telephones-Service-Information Technology       \$89.98         CHAVERS, BRAD       12/14/2016       CHA121416       90196       1/4/2017       MILEAGE REIMBURSEMENT 12/14/16       10-007-56200       Mileage Reimbursements-EMS       \$24.08         CHAVEZ, CECILIA       19/2017       CHA01917 41.03       90346       1/18/2017       BULLETIN BOARD SUPPLIES REIMBURSEMENT       10-025-54450       Employee Recognition-Human       \$41.03	CHAPA, IDA	12/16/2016	CHA121616	89920	12/20/2016	REIMBURSEMEN FOR CANDY PURCHASED FOR AWARDS I	10-025-54450	Employee Recognition-Human	\$190.69
1/8/2017       0035377 01/08/017       90378       1/18/2017       STATION 22 01/18/17-02/17/17       10-015-58310       Telephones-Service-Information Technology       \$89.98         CHAVERS, BRAD       12/14/2016       CHA121416       90196       1/4/2017       MILEAGE REIMBURSEMENT 12/14/16       10-007-56200       Mileage Reimbursements-EMS       \$24.08         CHAVEZ, CECILIA       1/9/2017       CHA010917 41.03       90346       1/18/2017       BULLETIN BOARD SUPPLIES REIMBURSEMENT       10-025-54450       Employee Recognition-Human       \$41.03								Totals for CHAPA, IDA:	\$190.69
CHAVERS, BRAD       12/14/2016       CHA121416       90196       1/4/2017       MILEAGE REIMBURSEMENT 12/14/16       10-007-56200       Mileage Reimbursements-EMS       \$24.08         CHAVEZ, CECILIA       1/9/2017       CHA010917 41.03       90346       1/18/2017       BULLETIN BOARD SUPPLIES REIMBURSEMENT       10-025-54450       Employee Recognition-Human       \$41.03	CHARTER COMMUNICATIONS	12/8/2016	0035377 12/08/16	89872	12/14/2016	STATION 22 12/18/16-01/17/17	10-015-58310	Telephones-Service-Information Technology	\$89.98
CHAVERS, BRAD       12/14/2016       CHA121416       90196       1/4/2017       MILEAGE REIMBURSEMENT 12/14/16       10-007-56200       Mileage Reimbursements-EMS       \$24.08         CHAVEZ, CECILIA       1/9/2017       CHA010917 41.03       90346       1/18/2017       BULLETIN BOARD SUPPLIES REIMBURSEMENT       10-025-54450       Employee Recognition-Human       \$41.03		1/8/2017	0035377 01/08/017	90378	1/18/2017	STATION 22 01/18/17-02/17/17	10-015-58310	Telephones-Service-Information Technology	\$89.98
CHAVEZ, CECILIA         1/9/2017         CHA010917 41.03         90346         1/18/2017         BULLETIN BOARD SUPPLIES REIMBURSEMENT         10-025-54450         Employee Recognition-Human         \$41.03							Т	otals for CHARTER COMMUNICATIONS:	\$179.96
CHAVEZ, CECILIA 1/9/2017 CHA010917 41.03 90346 1/18/2017 BULLETIN BOARD SUPPLIES REIMBURSEMENT 10-025-54450 Employee Recognition-Human \$41.03	CHAVERS, BRAD	12/14/2016	CHA121416	90196	1/4/2017	MILEAGE REIMBURSEMENT 12/14/16	10-007-56200	Mileage Reimbursements-EMS	
								Totals for CHAVERS, BRAD:	\$24.08
1/11/2017         CHA011117 8.64         90346         1/18/2017         MILEAGE REIMBURSEMENT 12/19/2016         10-015-56200         Mileage Reimbursements-Information Techr         \$8.64	CHAVEZ, CECILIA	1/9/2017	CHA010917 41.03	90346	1/18/2017	BULLETIN BOARD SUPPLIES REIMBURSEMENT	10-025-54450	Employee Recognition-Human	\$41.03
		1/11/2017	CHA011117 8.64	90346	1/18/2017	MILEAGE REIMBURSEMENT 12/19/2016	10-015-56200	Mileage Reimbursements-Information Techr	\$8.64

Vendor Name	Invoice Date	e Invoice No.	Payment No.	Payment Date	Invoice Description	Account No.	Account Description	Amount
	1/11/2017	CHA011117 \$6.10	90346	1/18/2017	MILEAGE REIMBURSEMENT 01/05/17	10-015-56200	Mileage Reimbursements-Information Techr	\$6.04
							Totals for CHAVEZ, CECILIA:	\$55.71
CHUY'S	12/5/2016	4549 12/2016 \$161.76	2297	12/14/2016	WORKING LUNCH FOR DEPARTMENT	10-010-54450	Employee Recognition-Fleet	\$161.76
							Totals for CHUY'S:	\$161.76
CITRIX SYSTEMS, INC.	12/22/2016	91766644	90270	1/11/2017	CITRIX XENAPP ADVANCED	10-015-53050	Computer Software-Information Technology	\$2,716.00
							Totals for CITRIX SYSTEMS, INC.:	\$2,716.00
CITY OF CONROE, WATER (3066)	12/9/2016	49-1400-000 12/9/16	90197	1/4/2017	MCHD CAMPUS 11/11/16-12/9/16	10-016-58800	Utilities-Facil	\$2,031.77
	12/19/2016	00720592000 12/19/16	90271	1/11/2017	STATION 10 11/18/16-12/19/16	10-016-58800	Utilities-Facil	\$69.31
						Total	s for CITY OF CONROE, WATER (3066):	\$2,101.08
CITY OF LEAGUE CITY	1/6/2017	13- 42062	90301	1/11/2017	DEPOSITED INTO MCHD IN ERROR	10-000-21000	Accrued Expenditures-BS	\$50.00
							Totals for CITY OF LEAGUE CITY:	\$50.00
CLARK, MORGAN	12/7/2016	CLA120716	89709	12/7/2016	WELLNESS PROGRAM/WEIGHT WATCHERS MET GOAL	10-025-54350	Employee Health\Wellness-Human	\$66.30
	1/5/2017	CLA010417	90272	1/11/2017	TUITION REIMBURSEMENT/FALL 2016	10-025-58550	Tuition Reimbursement-Human	\$2,931.60
							Totals for CLARK, MORGAN:	\$2,997.90
CLS TECHNOLOGY, INC	1/1/2017	25909	90347	1/18/2017	FIRE ALARM PANEL MONITORING FEB '17 THRU JAN '18	10-016-55600	Maintenance & Repairs-Buildings-Facil	\$420.00
							Totals for CLS TECHNOLOGY, INC:	\$420.00
COBURN SUPPLY COMPANY, INC.	1/5/2017	9390 01/19 \$15.12	2373	1/19/2017	SERVICE CENTER TIOLET REPAIR	10-016-55600	Maintenance & Repairs-Buildings-Facil	\$15.12
	1/5/2017	9390 01/19 \$2.64	2373	1/19/2017	ADMIN/SC OP CLOSET REPAIR	10-016-55600	Maintenance & Repairs-Buildings-Facil	\$2.64
	1/5/2017	9390 01/19 \$47.65	2373	1/19/2017	ADMIN TIOLET REPAIRS	10-016-55600	Maintenance & Repairs-Buildings-Facil	\$47.65
						Totals	s for COBURN SUPPLY COMPANY, INC.:	\$65.41
COLONIAL LIFE	12/27/2016	E3387610 12/27/16	2357	12/27/2016	CONTROL NO. E3387610 DECEMBER PREMIUMS	10-000-21590	P/R-Premium Cancer/Accident-BS	\$12,801.66
	12/14/2016	E3387610-2 11/28/16	2358	12/14/2016	CONTROL NO. E3387610 NOVEMBER PREMIUMS	10-000-21590	P/R-Premium Cancer/Accident-BS	\$8,431.55
							Totals for COLONIAL LIFE:	\$21,233.21
COMCAST CORPORATION	12/11/2016	0849557 12/11/16	89921	12/20/2016	STATION 23 12/16/16-01/15/17	10-015-58310	Telephones-Service-Information Technology	\$111.26

Vendor Name	Invoice Date	e Invoice No.	Payment No.	Payment Date	Invoice Description	Account No.	Account Description	Amount
CONROE FAMILY MEDICINE, PA	12/19/2016	126484	90274	1/11/2017	PREVENTIVE CARE/OFFICE VISIT	10-025-57300	Recruit/Investigate-Human	\$175.00
	1/1/2017	126551	90348	1/18/2017	PREVENTIVE CARE/HEPATITIS B	10-025-57300	Recruit/Investigate-Human	\$75.00
	1/1/2017	126552	90348	1/18/2017	PREVENTIVE CARE/NEW HIRES	10-025-57300	Recruit/Investigate-Human	\$55.00
						Tot	als for CONROE FAMILY MEDICINE, PA:	\$305.00
CONROE TRUCK & TRAILER INC.	12/9/2016	195027	89922	12/20/2016	HEIGHT CONTROL	10-010-59050	Vehicle-Parts-Fleet	\$191.14
	12/13/2016	195152	89922	12/20/2016	AIR BAGS	10-010-59050	Vehicle-Parts-Fleet	\$2,461.00
						Tota	als for CONROE TRUCK & TRAILER INC.:	\$2,652.14
CONROE WELDING SUPPLY, INC.	12/5/2016	PS398290	89744	12/7/2016	OXYGEN MEDICAL	10-008-56600	Oxygen & Gases-Mater	\$53.20
	12/5/2016	PS398289	89744	12/7/2016	OXYGEN MEDICAL	10-008-56600	Oxygen & Gases-Mater	\$36.60
	12/5/2016	PS397957	89744	12/7/2016	OXYGEN MEDICAL	10-008-56600	Oxygen & Gases-Mater	\$72.82
	12/6/2016	CT812734	89744	12/7/2016	OXYGEN MEDICAL	10-008-56600	Oxygen & Gases-Mater	\$153.00
	12/7/2016	CT813283	89873	12/14/2016	OXYGEN MEDICAL	10-008-56600	Oxygen & Gases-Mater	\$115.80
	12/7/2016	CT812992	89873	12/14/2016	OXYGEN MEDICAL	10-008-56600	Oxygen & Gases-Mater	\$142.21
	12/8/2016	CT813159	89873	12/14/2016	OXYGEN MEDICAL	10-008-56600	Oxygen & Gases-Mater	\$178.40
	12/8/2016	CT813282	89873	12/14/2016	OXYGEN MEDICAL	10-008-56600	Oxygen & Gases-Mater	\$127.60
	12/8/2016	CT813157	89873	12/14/2016	OXYGEN MEDICAL	10-008-56600	Oxygen & Gases-Mater	\$199.04
	12/8/2016	CT813131	89873	12/14/2016	OXYGEN MEDICAL	10-008-56600	Oxygen & Gases-Mater	\$88.40
	12/9/2016	CT813359	89873	12/14/2016	OXYGEN MEDICAL	10-008-56600	Oxygen & Gases-Mater	\$64.00
	12/9/2016	CT813408	89873	12/14/2016	OXYGEN MEDICAL	10-008-56600	Oxygen & Gases-Mater	\$109.00
	12/9/2016	CT813633	89873	12/14/2016	OXYGEN MEDICAL	10-008-56600	Oxygen & Gases-Mater	\$154.00
	12/12/2016	CT813792	89873	12/14/2016	OXYGEN MEDICAL	10-008-56600	Oxygen & Gases-Mater	\$201.60
	12/12/2016	CT813706	89873	12/14/2016	OXYGEN MEDICAL	10-008-56600	Oxygen & Gases-Mater	\$125.60
	12/14/2016	CT814138	89923	12/20/2016	OXYGEN MEDICAL	10-008-56600	Oxygen & Gases-Mater	\$89.00
	12/14/2016	CT814006	89923	12/20/2016	OXYGEN MEDICAL	10-008-56600	Oxygen & Gases-Mater	\$73.80
	12/14/2016	CT813825	89923	12/20/2016	OXYGEN MEDICAL	10-008-56600	Oxygen & Gases-Mater	\$88.40
	12/16/2016	CT814244	89923	12/20/2016	OXYGEN MEDICAL	10-008-56600	Oxygen & Gases-Mater	\$115.80
	12/19/2016	PS398976	90126	12/28/2016	OXYGEN MEDICAL	10-008-56600	Oxygen & Gases-Mater	\$71.80
	12/20/2016	CT814543	90126	12/28/2016	OXYGEN MEDICAL	10-008-56600	Oxygen & Gases-Mater	\$128.64
	12/27/2016	CT815243	90126	12/28/2016	OXYGEN MEDICAL	10-008-56600	Oxygen & Gases-Mater	\$63.01
	12/27/2016	CT815141	90126	12/28/2016	OXYGEN MEDICAL	10-008-56600	Oxygen & Gases-Mater	\$124.60
	12/28/2016	CT814915	90198	1/4/2017	OXYGEN MEDICAL	10-008-56600	Oxygen & Gases-Mater	\$46.40
	12/28/2016	CT815095	90198	1/4/2017	OXYGEN MEDICAL	10-008-56600	Oxygen & Gases-Mater	\$144.20
	12/28/2016	CT815324	90198	1/4/2017	OXYGEN MEDICAL	10-008-56600	Oxygen & Gases-Mater	\$187.20
	12/28/2016	CT815325	90198	1/4/2017	OXYGEN MEDICAL	10-008-56600	Oxygen & Gases-Mater	\$232.20
	12/28/2016	CT815356	90198	1/4/2017	OXYGEN MEDICAL	10-008-56600	Oxygen & Gases-Mater	\$153.00
	12/27/2016	PS398975	90198	1/4/2017	OXYGEN MEDICAL	10-008-56600	Oxygen & Gases-Mater	\$63.00
	12/27/2016		90198	1/4/2017	OXYGEN MEDICAL	10-008-56600	Oxygen & Gases-Mater	\$54.21
	12/27/2016	PS399348	90198	1/4/2017	OXYGEN MEDICAL	10-008-56600	Oxygen & Gases-Mater	\$71.80
		CT815382	90198	1/4/2017	OXYGEN MEDICAL	10-008-56600	Oxygen & Gases-Mater	\$116.80
	12/31/2016	R12161382	90198	1/4/2017	CYLINDER RENTAL	10-008-56600	Oxygen & Gases-Mater	\$209.30
	12/31/2016	R12161383	90198	1/4/2017	CYLINDER RENTAL	10-008-56600	Oxygen & Gases-Mater	\$5.00
	12/31/2016	R12161384	90199	1/4/2017	CYLINDER RENTAL	10-008-56600	Oxygen & Gases-Mater	\$13.65
	12/31/2016	R12161385	90199	1/4/2017	CYLINDER RENTAL	10-008-56600	Oxygen & Gases-Mater	\$45.00
	12/31/2016	R12161386	90199	1/4/2017	CYLINDER RENTAL	10-008-56600	Oxygen & Gases-Mater	\$40.00

Vendor Name Invoice Date	e Invoice No.	Payment No.	Payment Date	Invoice Description	Account No.	Account Description	Amount
12/31/2016	R12161387	90199	1/4/2017	CYLINDER RENTAL	10-008-56600	Oxygen & Gases-Mater	\$20.00
12/31/2016	R12161388	90199	1/4/2017	CYLINDER RENTAL	10-008-56600	Oxygen & Gases-Mater	\$10.00
12/31/2016	R12161389	90199	1/4/2017	CYLINDER RENTAL	10-008-56600	Oxygen & Gases-Mater	\$22.75
12/31/2016	R12161390	90199	1/4/2017	CYLINDER RENTAL	10-008-56600	Oxygen & Gases-Mater	\$22.75
12/31/2016	R12161392	90199	1/4/2017	CYLINDER RENTAL	10-008-56600	Oxygen & Gases-Mater	\$164.25
12/31/2016	R12161393	90199	1/4/2017	CYLINDER RENTAL	10-008-56600	Oxygen & Gases-Mater	\$71.35
12/31/2016	R12161394	90199	1/4/2017	CYLINDER RENTAL	10-008-56600	Oxygen & Gases-Mater	\$34.55
12/31/2016	R12161395	90199	1/4/2017	CYLINDER RENTAL	10-008-56600	Oxygen & Gases-Mater	\$13.65
12/31/2016	R12161397	90200	1/4/2017	CYLINDER RENTAL	10-008-56600	Oxygen & Gases-Mater	\$14.55
12/31/2016	R12161398	90200	1/4/2017	CYLINDER RENTAL	10-008-56600	Oxygen & Gases-Mater	\$15.00
12/31/2016	R12161401	90200	1/4/2017	CYLINDER RENTAL	10-008-56600	Oxygen & Gases-Mater	\$63.70
12/31/2016	R12161402	90200	1/4/2017	CYLINDER RENTAL	10-008-56600	Oxygen & Gases-Mater	\$109.20
12/31/2016	R12161403	90200	1/4/2017	CYLINDER RENTAL	10-008-56600	Oxygen & Gases-Mater	\$146.50
12/31/2016	R12161404	90200	1/4/2017	CYLINDRE RENTAL	10-008-56600	Oxygen & Gases-Mater	\$18.20
12/31/2016	R12162086	90200	1/4/2017	CYLINDER RENTAL	10-008-56600	Oxygen & Gases-Mater	\$873.90
12/12/2016	PS398617	90200	1/4/2017	OXYGEN MEDICAL	10-008-56600	Oxygen & Gases-Mater	\$45.40
12/12/2016	PS398618	90200	1/4/2017	OXYGEN MEDICAL	10-008-56600	Oxygen & Gases-Mater	\$71.80
12/12/2016	PS398619	90200	1/4/2017	OXYGEN MEDICAL	10-008-56600	Oxygen & Gases-Mater	\$45.41
1/3/2017	PS399612	90302	1/11/2017	OXYGEN MEDICAL	10-008-56600	Oxygen & Gases-Mater	\$54.21
1/3/2017	PS399611	90302	1/11/2017	OXYGEN MEDICAL	10-008-56600	Oxygen & Gases-Mater	\$44.40
1/3/2017	PS399610	90302	1/11/2017	OXYGEN MEDICAL	10-008-56600	Oxygen & Gases-Mater	\$45.40
1/4/2017	CT815797	90302	1/11/2017	OXYGEN MEDICAL	10-008-56600	Oxygen & Gases-Mater	\$89.40
1/4/2017	CT815759	90302	1/11/2017	OXYGEN MEDICAL	10-008-56600	Oxygen & Gases-Mater	\$108.02
1/4/2017	CT815692	90302	1/11/2017	OXYGEN MEDICAL	10-008-56600	Oxygen & Gases-Mater	\$63.00
1/9/2017	PS399890	90302	1/11/2017	OXYGEN MEDICAL	10-008-56600	Oxygen & Gases-Mater	\$44.40
1/10/2017	CT816590	90302	1/11/2017	NITROUS OXIDE	10-008-56600	Oxygen & Gases-Mater	\$447.36
1/10/2017	CT816582	90302	1/11/2017	OXYGEN MEDICAL	10-008-56600	Oxygen & Gases-Mater	\$132.40
1/10/2017	CT816505	90302	1/11/2017	OXYGEN MEDICAL	10-008-56600	Oxygen & Gases-Mater	\$107.00
1/10/2017	PS399891	90379	1/18/2017	OXYGEN MEDICAL	10-008-56600	Oxygen & Gases-Mater	\$80.60
1/11/2017	CT816433	90379	1/18/2017	OXYGEN MEDICAL	10-008-56600	Oxygen & Gases-Mater	\$156.05
1/12/2017	CT816734	90379	1/18/2017	OXYGEN MEDICAL	10-008-56600	Oxygen & Gases-Mater	\$118.80
1/16/2017	CT817161	90379	1/18/2017	OXYGEN MEDICAL	10-008-56600	Oxygen & Gases-Mater	\$98.20
1/16/2017	CT817162	90379	1/18/2017	OXYGEN MEDICAL	10-008-56600	Oxygen & Gases-Mater	\$117.80
1/16/2017	PS400250	90379	1/18/2017	OXYGEN MEDICAL	10-008-56600	Oxygen & Gases-Mater	\$116.80
1/16/2017	PS400249	90379	1/18/2017	OXYGEN MEDICAL	10-008-56600	Oxygen & Gases-Mater	\$35.60
1/16/2017	PS399892	90379	1/18/2017	OXYGEN MEDICAL	10-008-56600	Oxygen & Gases-Mater	\$62.00
					Total	s for CONROE WELDING SUPPLY, INC.:	\$7,642.48
CONSOLIDATED COMMUNICATIONS-1 12/11/2016	9360434566 12/11/16	89924	12/20/2016	STATION 43 12/11/16-01/10/17	10-015-58310	Telephones-Service-Information Technology	\$182.50
12/21/2016	9365393450 12/21/16	90127	12/28/2016	MCHD CAMPUS 12/21/16 - 01/20/17	10-015-58310	Telephones-Service-Information Technology	\$125.19
					10-015-58320	Telephones - Long Distance-Information Tec	\$37.06
12/16/2016	0009600146 12/16/16	90128	12/28/2016	MCHD CAMPUS 12/16/16 - 01/15/17	10-015-58310	Telephones-Service-Information Technology	\$591.36
12/21/2016	9365391160 12/21/16	90129	12/28/2016	MCHD CAMPUS 12/21/16 - 01/20/17	10-015-58310	Telephones-Service-Information Technology	\$6,982.46
					10-015-58320	Telephones - Long Distance-Information Tec	\$606.93
12/16/2016	0009600539 12/16/16	90130	12/28/2016	MCHD CAMPUS 12/16/16 - 01/15/17	10-015-58310	Telephones-Service-Information Technology	\$286.27
1/1/2017	9365399272 01/01/17	90275	1/11/2017	MCHD CAMPUS 01/01/16-01/31/16	10-015-58310	Telephones-Service-Information Technology	\$36.04

Vendor Name	Invoice Date	e Invoice No.	Payment No.	Payment Date	Invoice Description	Account No.	Account Description	Amount
			#N/A	#N/A		Totals for CO	NSOLIDATED COMMUNICATIONS-TXU:	\$8,847.81
			#N/A	#N/A				
COOLEY, CAMERON	1/4/2017	COO010717	90276	1/11/2017	MILEAGE REIMBURSEMENT 11/24/16-11/25/16	10-010-56200	Mileage Reimbursements-Fleet	\$61.56
	1/9/2017	COO010917	90276	1/11/2017	MILEAGE REIMBURSEMENT 12/24/16-12/30/16	10-010-56200	Mileage Reimbursements-Fleet	\$215.46
							Totals for COOLEY, CAMERON:	\$277.02
COOPER, JOSHUA	1/18/2017	COO011817	90349	1/18/2017	MILEAGE REIMBURSEMENT 12/14/16-12/27/16	10-007-56200	Mileage Reimbursements-EMS	\$29.43
							Totals for COOPER, JOSHUA:	\$29.43
COSPER, JARED	12/20/2016	COS121616	89925	12/20/2016	REIMBURSEMENT - LUNCH FOR COMMAND STAFF	10-007-55900	Meals - Business and Travel-EMS	\$34.16
	12/27/2016	COS122716	90132	12/28/2016	REIMBURSEMENT - FLIGHT CHANGE FOR MCHD AWARDS	10-001-58600	Travel Expenses-Admin	\$375.00
	1/5/2017	COS010417	90277	1/11/2017	TUITION REIMBURSEMENT/FALL 2016	10-025-58550	Tuition Reimbursement-Human	\$5,264.47
							Totals for COSPER, JARED:	\$5,673.63
CROWN PAPER AND CHEMICAL	1/4/2017	99705	90350	1/18/2017	STATION SUPPLIES	10-008-57900	Station Supplies-Mater	\$287.97
						То	tals for CROWN PAPER AND CHEMICAL:	\$287.97
CULLINS, CAITLIN	1/5/2017	CUL010417	90278	1/11/2017	TUITION REIMBURSEMENT/FALL 2016	10-025-58550	Tuition Reimbursement-Human	\$753.60
							Totals for CULLINS, CAITLIN:	\$753.60
CUMMINS SOUTHERN PLAINS, LTD.	12/7/2016	012-64020	89802	12/14/2016	ELEMENT AIR CLNR & FILTERS-OIL	10-010-59050	Vehicle-Parts-Fleet	\$2,050.78
	12/15/2016	012-65501	90279	1/11/2017	ATS INSPECTION S/N F100133115	10-016-55650	Maintenance-Contract Equipment-Facil	\$130.00
	12/14/2016	012-65187	90279	1/11/2017	ATS INSPECTION S/N 508160 WE	10-016-55650	Maintenance-Contract Equipment-Facil	\$130.00
	12/14/2016	012-65191	90279	1/11/2017	ATS INSPECTION S/N 636392 RE	10-016-55650	Maintenance-Contract Equipment-Facil	\$130.00
	12/15/2016	012-65503	90279	1/11/2017	ATS INSPECTION S/N F100134014	10-016-55650	Maintenance-Contract Equipment-Facil	\$130.00
	12/15/2016	012-65502	90279	1/11/2017	ATS INSPECTION S/N F100133116	10-016-55650	Maintenance-Contract Equipment-Facil	\$130.00
	12/14/2016	012-65197	90279	1/11/2017	ATS INSPECTION S/N F100132146	10-016-55650	Maintenance-Contract Equipment-Facil	\$130.00
	1/1/2017	012-65500	90351	1/18/2017	ATS INSPECTION ADMIN	10-016-55650	Maintenance-Contract Equipment-Facil	\$130.00
	1/1/2017	012-65212	90351	1/18/2017	ATS INSPECTION STN 10	10-016-55650	Maintenance-Contract Equipment-Facil	\$130.00
	1/1/2017	012-66262	90351	1/18/2017	ATS INSPECTION ADMIN 3RD FLOOR	10-016-55650	Maintenance-Contract Equipment-Facil	\$130.00
	1/1/2017	012-65725	90351	1/18/2017	ATS INSPECTION STN 20	10-016-55650	Maintenance-Contract Equipment-Facil	\$130.00
	1/1/2017	012-66263	90351	1/18/2017	ATS INSPECTION SC	10-016-55650	Maintenance-Contract Equipment-Facil	\$130.00
	1/1/2017	012-66239	90351	1/18/2017	ATS INSPECTION SC	10-016-55650	Maintenance-Contract Equipment-Facil	\$130.00
	1/1/2017	012-65691	90351	1/18/2017	FULL SERVICE W/LOAD BANK 2 HR	10-004-55650	Maintenance-Contract Equipment-Radio	\$1,218.00
	1/1/2017	012-64940	90351	1/18/2017	FULL SERVICE W/LOAD BANK 2 HR	10-004-55650	Maintenance-Contract Equipment-Radio	\$1,313.00
	1/1/2017	012-66687	90351	1/18/2017	FULL SERVICE W/LOAD BANK 2 HR	10-004-55650	Maintenance-Contract Equipment-Radio	\$1,321.00
	1/1/2017	012-66355	90351	1/18/2017	FULL SERVICE W/LOAD BANK 2 HR	10-004-55650	Maintenance-Contract Equipment-Radio	\$1,218.00
	1/1/2017	012-66319	90351	1/18/2017	FULL SERVICE W/LOAD BANK 2 HR	10-004-55650	Maintenance-Contract Equipment-Radio	\$1,218.00
	1/1/2017	012-65726	90352	1/18/2017	FULL SERVICE W/LOAD BANK 2 HR	10-004-55650	Maintenance-Contract Equipment-Radio	\$1,218.00
	1/1/2017	012-65727	90352	1/18/2017	FULL SERVICE W/LOAD BANK 2 HR	10-004-55650	Maintenance-Contract Equipment-Radio	\$1,218.00
	1/1/2017	012-65207	90352	1/18/2017	ATS INSPECTION	10-004-55650	Maintenance-Contract Equipment-Radio	\$130.00
							for CUMMINS SOUTHERN PLAINS, LTD.:	\$12,464.78
DAILEY WELLS COMMUNICATION	1/1/2017	00059184	90353	1/18/2017	RADIO REPAIR S/N A40121002AFD	10-004-57200	Radio Repairs - Outsourced (Depot)-Radio	\$289.00
						Total	s for DAILEY WELLS COMMUNICATION:	\$289.00

Vendor Name	Invoice Date	e Invoice No.	Payment No.	Payment Date	e Invoice Description	Account No.	Account Description	Amount
DANIEL, DONNA	1/4/2017	DAN010417 56.00	90354	1/18/2017	EMPLOYEE APPRECIATION/RECORDS DEPT	10-026-54450	Employee Recognition-Recor	\$56.00
							Totals for DANIEL, DONNA:	\$56.00
DEMONTROND	12/14/2016	CM185382			CREDIT	10-010-59050	Vehicle-Parts-Fleet	(\$412.72)
	1/10/2017	CM186433			CREDIT/ORIGINAL INVOICE 186553	10-010-59050	Vehicle-Parts-Fleet	(\$402.60)
	12/13/2016	185351	90135	12/28/2016	VEHICLE PARTS	10-010-59050	Vehicle-Parts-Fleet	\$379.36
	12/14/2016	185382		1/13/2016	VEHICLE PARTS	10-010-59050	Vehicle-Parts-Fleet	\$412.72
	12/12/2016	185200	90135	12/28/2016	VEHICLE PARTS	10-010-59050	Vehicle-Parts-Fleet	\$494.30
	1/9/2017	186475		2/9/2017	VEHICLE PARTS	10-010-59050	Vehicle-Parts-Fleet	\$793.10
	12/15/2016	185501	90281	1/11/2017	VEHICLE PARTS	10-010-59050	Vehicle-Parts-Fleet	\$3,963.06
	1/11/2017	186548		2/11/2017	VEHICLE PARTS	10-010-59050	Vehicle-Parts-Fleet	\$2,215.00
	1/10/2017	186583		2/10/2017	VEHICLE PARTS	10-010-59050	Vehicle-Parts-Fleet	\$38.50
	1/10/2017	186553		2/10/2017	VEHICLE PARTS	10-010-59050	Vehicle-Parts-Fleet	\$402.60
	1/12/2017	186378		2/12/2017	VEHICLE PARTS	10-010-59050	Vehicle-Parts-Fleet	\$98.36
	1/9/2017	186493		2/9/2017	VEHICLE PARTS	10-010-59050	Vehicle-Parts-Fleet	\$1,764.04
	1/10/2017	186474		2/10/2017	VEHICLE PARTS	10-010-59050	Vehicle-Parts-Fleet	\$690.80
	1/10/2017	186523		2/10/2017	VEHICLE PARTS	10-010-59050	Vehicle-Parts-Fleet	\$62.98
	1/5/2017	186311		2/5/2017	VEHICLE PARTS	10-010-59050	Vehicle-Parts-Fleet	\$788.20
	1/10/2017	186310		2/10/2017	VEHICLE PARTS	10-010-59050	Vehicle-Parts-Fleet	\$1,881.00
	1/9/2017	186487		2/9/2017	VEHICLE PARTS	10-010-59050	Vehicle-Parts-Fleet	\$896.61
	1/4/2017	186291	90355	1/18/2017	VEHICLE PARTS	10-010-59050	Vehicle-Parts-Fleet	\$3,402.33
	1/5/2017	186377		2/5/2017	VEHICLE PARTS	10-010-59050	Vehicle-Parts-Fleet	\$107.80
1/6/2017	186420		2/6/2017	VEHICLE P ARTS	10-010-59050	Vehicle-Parts-Fleet	\$1,207.80	
	1/9/2017 1	186433		2/9/2017	VEHICLE PARTS	10-010-59050	Vehicle-Parts-Fleet	\$1,813.36
	1/9/2017	186481		2/9/2017	VEHICLE PARTS	10-010-59050	Vehicle-Parts-Fleet	\$257.40
							Totals for DEMONTROND:	\$20,854.00
DEVLIN, JENNIFER	12/17/2016	DEV121716	90203	1/4/2017	MILEAGE REIMBURSEMENT 12/10/16-12/17/16	10-007-56200	Mileage Reimbursements-EMS	\$61.67
	1/18/2017	DEV011817		2/10/2017	PER DIEM EMS TODAY CONF 02/22/17-02/26/17	10-000-14900	Prepaid Expenses-BS	\$252.50
							Totals for DEVLIN, JENNIFER:	\$314.17
DIRECTV	12/5/2016	1754 12/20/16 \$32.96	2298	12/14/2016	ACCT# 002444813 STATION 41 11/24/16	10-016-58800	Utilities-Facil	\$32.96
	12/5/2016	1754 12/20/16 \$43.66	2299	12/14/2016	ACCT# 007003034 MO CO CONSTABLE 11/12/16	10-016-58800	Utilities-Facil	\$43.66
	12/5/2016	1754 12/20/16 \$54.29	2300	12/15/2016	ACCT# 026721655 STATION 32 12/07/16	10-016-58800	Utilities-Facil	\$54.29
	12/5/2016	1754 12/20/16 \$61.98	2301	12/14/2016	ACCT# 035677337 MCHD 11/22/16	10-016-58800	Utilities-Facil	\$61.98
	12/5/2016	1754 12/2016 \$112.74	2302	12/14/2016	ACCT# 053487253 STATION 10 11/15/16	10-016-58800	Utilities-Facil	\$112.74
	12/5/2016	1754 12/2016 \$123.37	2303	12/14/2016	ACCT# 059502753 STATION 20 11/16/16	10-016-58800	Utilities-Facil	\$123.37
	12/5/2016	1754 12/20/16-\$43.66	2304	12/14/2016	ACCT# 022828155 STATION 43 11/29/16	10-016-58800	Utilities-Facil	\$43.66
	12/5/2016	1754 12/20 \$43.66	2305	12/14/2016	ACCT# 026363325 STATION 45 11/13/16	10-016-58800	Utilities-Facil	\$43.66
	12/5/2016	1754 12/ \$54.29	2306	12/15/2016	ACC# 007780873 STATION 31 12/06/16	10-016-58800	Utilities-Facil	\$54.29
	12/5/2016	1754 12/20 \$54.29	2307	12/14/2016	ACCT# 007637939 STATION 44 11/23/16	10-016-58800	Utilities-Facil	\$54.29
	1/5/2017	1754 01/19 \$54.29	2374	1/19/2017	ACCT #007780873 STATION 31	10-016-58800	Utilities-Facil	\$54.29
	1/5/2017	1754 01/19 \$123.37	2375	1/19/2017	ACCT #059502753 STATION 20	10-008-57900	Station Supplies-Mater	\$123.37
	1/5/2017	1754 01/19 \$43.66	2376	1/19/2017	ACCT #007003034 MCHD	10-016-58800	Utilities-Facil	\$43.66
	1/5/2017	1754 01/19 \$112.74	2377	1/19/2017	ACCT #053487253 STATION 10	10-016-58800	Utilities-Facil	\$112.74
	1/5/2017	1754 01/19 \$61.98	2378	1/19/2017	ACCT #035677337 MCHD CAMPUS	10-016-58800	Utilities-Facil	\$61.98
			2570					

Vendor Name	Invoice Date	e Invoice No.	Payment No.	Payment Date	Invoice Description	Account No.	Account Description	Amount
	1/5/2017	1754 01/19 \$32.96	2379	1/19/2017	ACCT #002444813 STATION 41	10-016-58800	Utilities-Facil	\$32.96
	1/5/2017	1754 01/19 \$126.34	2380	1/19/2017	ACCT #028100681 STATION 30	10-016-58800	Utilities-Facil	\$126.34
	1/5/2017	1754 01/19 \$54.29	2381	1/19/2017	ACCT #026721655 STATION 45	10-016-58800	Utilities-Facil	\$54.29
	1/5/2017	1754 01/19 \$43.66	2382	1/19/2017	ACCT #026363325 STATION 45	10-016-58800	Utilities-Facil	\$43.66
	1/5/2017	1754 01/19 \$123.37	2383	1/19/2017	ACCT #059502753 STATION 20	10-016-58800	Utilities-Facil	\$123.37
	1/5/2017	1754 01/19 \$54.29	2384	1/19/2017	ACCT #007637939 STATION 44	10-016-58800	Utilities-Facil	\$54.29
	1/5/2017	1754 01/19 \$43.66	2385	1/19/2017	ACCT #022828155 STATION 43	10-016-58800	Utilities-Facil	\$43.66
							Totals for DIRECTV:	\$1,499.51
DLT SOLUTIONS LLC	12/13/2016	SI344004	90282	1/11/2017	DESKTOP AUTH PROFESSIONAL MAINT RENEWAL	10-015-53050	Computer Software-Information Technology	\$2,252.50
	12/13/2016	SI344005	90282	1/11/2017	DESKTOP AUTH PROFESSIONAL MAINT RENEWAL	10-015-53050	Computer Software-Information Technology	\$450.50
							Totals for DLT SOLUTIONS LLC:	\$2,703.00
ECO POWER WASH, INC.	12/19/2016	192	89926	12/20/2016	STATION 31 POWER WASH	10-016-55600	Maintenance & Repairs-Buildings-Facil	\$322.50
							Totals for ECO POWER WASH, INC.:	\$322.50
EMERGENT/NEXT LIFE MEDICAL COR	12/16/2016	35001283	90204	1/4/2017	CPAP CIRCUITS	10-008-53900	Disposable Medical Supplies-Mater	\$2,150.00
	12/30/2016		90283	1/11/2017	MEDICAM MASK AND CIRCUIT	10-008-53900	Disposable Medical Supplies Mater	\$2,150.00
	12,50,2010	55001500	90283	1/11/2017				\$4,300.00
								, ,
EMS SURVEY TEAM	1/1/2017	1735	90356	1/18/2017	INDIVIDUAL SURVEY MAILING & PROCESSING ANNUAL D	10-009-53550	Customer Relations-OMD	\$4,387.50
			20350				Totals for EMS SURVEY TEAM:	\$4,387.50
ENTERGY TEXAS, LLC								
ENTERGY TEXAS, LLC	12/6/2016	3950733 12/06/16	89807	12/14/2016	STATION 14	10-016-58800	Utilities-Facil	\$184.82
	12/9/2016	3743454 12/9/16	89927	12/20/2016	STATION 30 11/04/16-12/09/16	10-016-58800	Utilities-Facil	\$876.89
	12/8/2016	3707791 12/08/16	89928	12/20/2016	THOMPSON RD TOWER 11/07/16-12/08/16	10-004-58800	Utilities-Radio	\$634.20
	12/13/2016	3749679 12/13/16	89929	12/20/2016	STATION 31 11/10/2016-12/13/2016	10-016-58800	Utilities-Facil	\$385.87
	12/13/2016	3613175 12/13/16	89930	12/20/2016	SPLENDOR TOWER 11/10/16-12/13/16	10-004-58800	Utilities-Radio	\$506.32
	12/14/2016	3581680 12/14/16	90136	12/28/2016	STATION 10 11/11/16 - 12/14/16	10-016-58800	Utilities-Facil	\$878.09
	12/12/2016	4385579 12/12/16	90137	12/28/2016	STATION 43 11/11/16-12/12/16	10-016-58800	Utilities-Facil	\$284.58
	12/15/2016	2924599 12/15/16	90138	12/28/2016	STATION 44 11/11/16 - 12/15/16	10-016-58800	Utilities-Facil	\$105.58
	12/15/2016	3707796 12/15/16	90139	12/28/2016	GRANGERLAND TOWER 11/15/16 - 12/15/16	10-004-58800	Utilities-Radio	\$752.54
	12/23/2016	3890500 12/23/16	90205	1/4/2017	ROBINSON RD TOWER 11/21/16-12/23/16	10-004-58800	Utilities-Radio	\$35.71
	12/23/2016	3965628 12/23/16	90206	1/4/2017	ROBINSON RD TOWER 11/21/16-12/23/16	10-004-58800	Utilities-Radio	\$1,141.08
	12/30/2016	3606474 12/30/16	90284	1/11/2017	STATION 32 11/23/16 - 12/30/16	10-016-58800	Utilities-Facil	\$747.07
	12/26/2016	3693376 12/26/16	90285	1/11/2017	MCHD CAMPUS 11/23/16-12/26/16	10-016-58800	Utilities-Facil	\$13,084.57
	1/1/2017	3950733 01/01/17	90357	1/18/2017	STATION 14 11/29/16-12/30/16	10-016-58800	Utilities-Facil	\$175.94
	1/5/2017	3727114 01/05/17	90358	1/18/2017	STATION 20 12/02/16 - 01/05/17	10-016-58800	Utilities-Facil	\$823.67
							Totals for ENTERGY TEXAS, LLC:	\$20,616.93
ERS-TEXAS SOCIAL SECURITY PROGR	12/8/2016	9291660-2016	90140	12/28/2016	ANNUAL FEE FOR TX SS PROGRAM	10-001-54100	Dues/Subscriptions-Admin	\$35.00
						Totals for ERS	TEXAS SOCIAL SECURITY PROGRAM:	\$35.00

Vendor Name	Invoice Date	Invoice No.	Payment No.	Payment Date	Invoice Description	Account No.	Account Description	Amount
	1/5/2017	7809 01/19 \$273.7	2386	1/19/2017	EMS CAPITAL RECOGNITION HOTEL X 2	10-007-53150	Conferences - Fees, Travel, & Meals-EMS	\$273.70
							Totals for EXPEDIA:	\$684.25
AST SIGNS	12/8/2016	326-53631	90286	1/11/2017	DIGITAL PRINT POSTER 36X48	10-009-52600	Books/Materials-OMD	\$93.96
	1/4/2017	326-53819	90359	1/18/2017	NAEMSP PAIN POSTER 36X48	10-009-52600	Books/Materials-OMD	\$94.68
							Totals for FAST SIGNS:	\$188.64
FEDERAL EXPRESS (POB 660481)	12/5/2016	1754 12/20/16 \$45.87	2308	12/14/2016	ACCT#231969039	10-008-56900	Postage-Meter	\$45.87
	12/5/2016	1754 12/20/16 \$92.17	2308	12/14/2016	ACCT# 231969039	10-008-56900	Postage-Meter	\$92.17
	1/5/2017	1754 01/19 \$51.21	2387	1/19/2017	ACCT #2319-693-9 12/14/15	10-008-56900	Postage-Meter	\$51.21
	1/5/2017	1754 01/19 \$149.9	2387	1/19/2017	ACCT #2319-6903-9 12/28/16	10-008-56900	Postage-Meter	\$149.90
						Total	s for FEDERAL EXPRESS (POB 660481):	\$339.15
FERNO - WASHINGTON	1/3/2017	802020	90360	1/18/2017	MEDICAL SUPPLIES	10-008-54200	Durable Medical Equipment-Mater	\$508.89
							Totals for FERNO - WASHINGTON:	\$508.89
FIREFIGHTER SAFETY CENTER	12/16/2016	26321	90287	1/11/2017	BOOTS/UNIFORMS	10-008-58700	Uniforms-Matls. Mgmt.	\$558.57
						Tota	als for FIREFIGHTER SAFETY CENTER:	\$558.57
FORMSTACK	12/5/2016	6006 12/20/16 \$99.00	2309	12/14/2016	EMS FORMS	10-007-54100	Dues/Subscriptions-EMS	\$99.00
	1/5/2017	6006 01/19 \$ 99.00	2388	1/19/2017	EMS FORMS	10-007-58500	Training/Related Expenses-CE-EMS	\$99.00
							Totals for FORMSTACK:	\$198.00
FRAZER, LTD.	12/14/2016	59439	89931	12/20/2016	VEHICLE PARTS	10-010-59050	Vehicle-Parts-Fleet	\$223.16
						10-010-59050	Vehicle-Parts-Fleet	\$11.70
							Totals for FRAZER, LTD.:	\$234.86
G & K SERVICES	12/12/2016	1165719985	90289	1/11/2017	LAUNDRY CUSTOMER # 54951-01 AGREEMENT# 981771	10-010-55100	Laundry Service & Purchase-Fleet	\$63.89
	12/12/2016	1165719984	90289	1/11/2017	LAUNDRY CUSTOMER# 11422-01/AGREEMENT # 195443	10-010-55100	Laundry Service & Purchase-Fleet	\$40.00
	1/2/2017	1165738438	90361	1/18/2017	LAUNDRY CUSTOMER# 11422-01/AGREEMENT # 195443	10-010-55100	Laundry Service & Purchase-Fleet	\$40.00
	1/2/2017	1165738439	90361	1/18/2017	LAUNDRY CUSTOMER # 54951-01 AGREEMENT# 981771	10-010-55100	Laundry Service & Purchase-Fleet	\$63.89
	12/19/2016	1165726140	90289	1/11/2017	LAUNDRY CUSTOMER # 54951-01 AGREEMENT# 981771	10-010-55100	Laundry Service & Purchase-Fleet	\$63.89
	12/19/2016	1165726139	90289	1/11/2017	LAUNDRY CUSTOMER# 11422-01/AGREEMENT # 195443	10-010-55100	Laundry Service & Purchase-Fleet	\$40.00
	12/26/2016	1165732302	90289	1/11/2017	LAUNDRY CUSTOMER # 54951-01 AGREEMENT# 981771	10-010-55100	Laundry Service & Purchase-Fleet	\$63.89
	12/26/2016	1165732301	90289	1/11/2017	LAUNDRY CUSTOMER# 11422-01/AGREEMENT # 195443	10-010-55100	Laundry Service & Purchase-Fleet	\$40.00
	12/5/2016	1165713846	90289	1/11/2017	LAUNDRY CUSTOMER # 54951-01 AGREEMENT# 981771	10-010-55100	Laundry Service & Purchase-Fleet	\$63.89
	1/9/2017	1165744550		2/9/2017	LAUNDRY CUSTOMER # 54951-01 AGREEMENT# 981771	10-010-55100	Laundry Service & Purchase-Fleet	\$63.89
	1/9/2017	1165744549		2/9/2017	LAUNDRY CUSTOMER# 11422-01/AGREEMENT # 195443	10-010-55100	Laundry Service & Purchase-Fleet	\$40.00
							Totals for G & K SERVICES:	\$583.34
GALLS, INC.dba LONESTAR UNIFORMS	12/16/2016	006635762	90208	1/4/2017	UNIFORM/JACKET	10-008-58700	Uniforms-Matls. Mgmt.	\$174.95
	12/16/2016	006635761	90208	1/4/2017	UNIFORM/JACKET	10-008-58700	Uniforms-Matls. Mgmt.	\$174.95
	12/16/2016	006635760	90208	1/4/2017	UNIFORM/JACKET	10-008-58700	Uniforms-Matls. Mgmt.	\$174.95
	12/16/2016	006635759	90208	1/4/2017	UNIFORM/JACKET	10-008-58700	Uniforms-Matls. Mgmt.	\$174.95
		006625750						<b>A18105</b>
	12/16/2016	006635758	90208	1/4/2017	UNIFORM/JACKET	10-008-58700	Uniforms-Matls. Mgmt.	\$174.95

Vendor Name	Invoice Date	e Invoice No.	Payment No.	Payment Date	Invoice Description	Account No.	Account Description	Amount
	12/16/2016	006635756	90208	1/4/2017	UNIFORM/JACKET	10-008-58700	Uniforms-Matls. Mgmt.	\$174.95
						Totals for 0	GALLS, INC.dba LONESTAR UNIFORMS:	\$1,224.65
GILLUM, LEE	12/16/2016	GIL121616	89912	12/16/2016	EMPLOYEE OWED 3% MERIT INCREASE	10-000-21400	Accrued Payroll-BS	\$75.09
							Totals for GILLUM, LEE:	\$75.09
GOVERNMENT TREASURES' ORG OF T	1/12/2017	GTOT011217	90362	1/18/2017	2017 MEMBERSHIP DUES/BRETT ALLEN	10-001-54100	Dues/Subscriptions-Admin	\$75.00
	1/5/2017	1754 01/19 \$275.00	2458	1/19/2017	BRETT ALLEN - GTOT WINTER SEMINAR	10-001-58500	Training/Related Expenses-CE-Admin	\$275.00
						Totals for GOVER	RNMENT TREASURES' ORG OF TEXAS:	\$350.00
GRAINGER	12/5/2016	9390 12/20/16 \$47.56	2310	12/14/2016	RUBBER BOOTS FOR PRESSURE WASHING MICH/KEVEN	10-016-57725	Shop Supplies-Facil	\$47.56
	12/5/2016	8383 12/2016 \$163.55	2310	12/14/2016	SHOP SUPPLIES	10-004-57725	Shop Supplies-Radio	\$163.55
	12/14/2016	9307328782	90141	12/28/2016	VEHICLE PARTS	10-010-59050	Vehicle-Parts-Fleet	\$175.68
	1/4/2017	9321218514	90363	1/18/2017	FUSE, 15A, CLASS 600VAC	10-010-57750	Small Equipment & Furniture-Fleet	\$96.80
						10-010-57650	Repair-Equipment-Fleet	\$156.19
	1/5/2017	8383 01/19 \$39.80	2389	1/19/2017	US DIGITAL PROJECT	10-004-57225	Radio Repair - Parts-Radio	\$39.80
	1/5/2017	9390 01/19 \$32.45	2389	1/19/2017	STATION 20 BAY DOOR 3	10-016-55600	Maintenance & Repairs-Buildings-Facil	\$32.45
	1/5/2017	9390 01/19 \$17.90	2389	1/19/2017	SHOP SUPPLIES	10-016-57725	Shop Supplies-Facil	\$17.90
	1/5/2017	9390 01/19 \$50.01	2389	1/19/2017	STATION 20 OVERHEAD DOOR BRAKE SOLENOID	10-016-55600	Maintenance & Repairs-Buildings-Facil	\$50.01
	1/5/2017	9390 01/19 \$80.25	2389	1/19/2017	ADMIN TIOLET REPAIRS	10-016-55600	Maintenance & Repairs-Buildings-Facil	\$80.25
							Totals for GRAINGER:	\$860.19
GRIFFIN SERVICES (dba) JASON GRIFF	12/5/2016	2016-028	89723	12/7/2016	EMERGENCY SERVICE CALL STATION 30	10-016-55600	Maintenance & Repairs-Buildings-Facil	\$350.00
	1/5/2017	2017-001		2/5/2017	RESET LIMITES ON ALL DOORS STATION 30	10-016-55600	Maintenance & Repairs-Buildings-Facil	\$300.00
	1/5/2017	2017-002	90364	1/18/2017	TOP ROLLER WAS OUT AND HINGES WERE LOSE	10-016-55600	Maintenance & Repairs-Buildings-Facil	\$165.00
	1/1/2017	2016-029	90364	1/18/2017	CHANGED OUT BOTTOM SECTION GAGE	10-016-55600	Maintenance & Repairs-Buildings-Facil	\$1,301.72
						Totals for GRI	FFIN SERVICES (dba) JASON GRIFFIN:	\$2,116.72
GULLO FORD MERCURY	12/13/2016	265311	90142	12/28/2016	VEHICLE PARTS	10-010-59050	Vehicle-Parts-Fleet	\$67.82
							Totals for GULLO FORD MERCURY:	\$67.82
HARRIS COUNTY TOLL ROAD AUTHO	1/5/2017	4549 01/19 \$400.00	2390	1/19/2017	AUTO CHARGE	10-010-58600	Travel Expenses-Fleet	\$400.00
						Totals for HAR	RIS COUNTY TOLL ROAD AUTHORITY:	\$400.00
HEARTLAND SERVICES, INC.	1/4/2017	INV154722	90365	1/18/2017	TOUCH SCREEN REPAIR S/N 2AKYA15304	10-015-57650	Repair-Equipment-Information Technology	\$357.00
	1/5/2017	INV154785		2/5/2017	EQUIPMENT REPAIR S/N 2AKYA15388	10-015-57650	Repair-Equipment-Information Technology	\$480.86
							Totals for HEARTLAND SERVICES, INC.:	\$837.86
HEB	12/5/2016	6006 12/20/16 \$41.18	2311	12/14/2016	REGIONAL BREAKFAST	10-007-54450	Employee Recognition-EMS	\$41.18
							Totals for HEB:	\$41.18
HEINRICH, MEAGAN	1/5/2017	HEI010417	90290	1/11/2017	TUITION REIMBURSEMENT/FALL 2016	10-025-58550	Tuition Reimbursement-Human	\$276.80
							Totals for HEINRICH, MEAGAN:	\$276.80
HENNERS-GRAINGER, SHAWN	12/7/2016	HEN120716	89724	12/7/2016	WELLNESS PROGRAM/WEIGHT WATCHER-MET GOAL	10-025-54350	Employee Health\Wellness-Human	\$66.30
						Т	otals for HENNERS-GRAINGER, SHAWN:	\$66.30

Vendor Name	Invoice Date	e Invoice No.	Payment No.	Payment Date	Invoice Description	Account No.	Account Description	Amount
HENRY SCHEIN, INCMATRX MEDICA	12/7/2016	36881929	89934	12/20/2016	MEDICAL SUPPLIES	10-008-53900	Disposable Medical Supplies-Mater	\$27.50
						Totals for	HENRY SCHEIN, INCMATRX MEDICAL:	\$27.50
HEPLER SERVICES LLC	1/4/2017	H17001	90366	1/18/2017	INSTALL DEDICATED CIRCUIT	10-004-57100	Professional Fees-Radio	\$1,450.00
							Totals for HEPLER SERVICES LLC:	\$1,450.00
HERRING, ASHTON	12/9/2016	HER120916	89814	12/14/2016	PARKING EXPENSE 12/07/16	10-009-58500	Training/Related Expenses-CE-OMD	\$11.00
	12/13/2016	HER121316	90209	1/4/2017	MILEAGE REIMBURSEMENT 12/05/16-12/13/16	10-009-56200	Mileage Reimbursements-OMD	\$109.24
	12/20/2016	HER122016	90209	1/4/2017	MILEAGE REIMBURSEMENT 12/13/16-12/20/16	10-009-56200	Mileage Reimbursements-OMD	\$31.48
							Totals for HERRING, ASHTON:	\$151.72
HOFFART, ANGELA	12/7/2016	HOF120716	89725	12/7/2016	WELLNESS PROGRAM/WEIGHT WATCHERS-MET GOAL	10-025-54350	Employee Health\Wellness-Human	\$66.30
							Totals for HOFFART, ANGELA:	\$66.30
HOME DEPOT CREDIT SERVICES	12/5/2016	9390 12/20/16 \$6.95	2312	12/14/2016	ADMIN CLASSROOM CLOCK INSTALL	10-016-55600	Maintenance & Repairs-Buildings-Facil	\$6.95
	12/5/2016	9390 12/2016 \$29.97	2312	12/14/2016	STATION 32 SPARE KEY COMBINATION KEY BOX	10-016-55600	Maintenance & Repairs-Buildings-Facil	\$29.97
	12/5/2016	9390 12/2016.\$29.97	2312	12/14/2016	STATION 40 SPARE KEY COMBINATION LOCK BOX	10-016-55600	Maintenance & Repairs-Buildings-Facil	\$29.97
	12/5/2016	9390 12/20/16 \$29.97	2312	12/14/2016	STATION 31 SPARE KEY COMBINATION LOCK BOX	10-016-55600	Maintenance & Repairs-Buildings-Facil	\$29.97
	12/5/2016	9390 12/20/16 \$32.44	2312	12/14/2016	STATION 43 SPARE KEY COMBINATION LOCK BOX	10-016-55600	Maintenance & Repairs-Buildings-Facil	\$32.44
	12/5/2016	8669 12/20/16	2312	12/14/2016	FACILITIES/MAINTENANCE	10-016-55600	Maintenance & Repairs-Buildings-Facil	\$34.13
	12/5/2016	8669 12/20/16 \$45.88	2312	12/14/2016	FACILITIES/MAINTENANCE	10-016-55600	Maintenance & Repairs-Buildings-Facil	\$45.88
	12/5/2016	9390 12/20/16 \$72.27	2312	12/14/2016	SHOP SUPPLIES PM INSPECTIONS AND REPAIRS	10-016-57725	Shop Supplies-Facil	\$72.27
	12/5/2016	9390 12/20/16 \$85.90	2312	12/14/2016	SHOP TOOLS	10-016-57700	Shop Tools-Facil	\$85.90
	1/5/2017	9390 01/19 \$31.23	2391	1/19/2017	SHOP TOOLS	10-016-57700	Shop Tools-Facil	\$31.23
	1/5/2017	9390 01/19 \$19.97	2391	1/19/2017	SHOP SUPPLIES FUEL FOR GAS BLOWER	10-016-57725	Shop Supplies-Facil	\$19.97
	1/5/2017	9390 01/19 \$27.84	2391	1/19/2017	SHOP SUPPLIES	10-016-57725	Shop Supplies-Facil	\$27.84
	1/5/2017	9390 01/19 \$29.97	2391	1/19/2017	STATION 43 KEY BOX	10-016-55600	Maintenance & Repairs-Buildings-Facil	\$29.97
	1/5/2017	9390 01/19 \$24.97	2391	1/19/2017	SHOP TOOLS	10-016-57000	Printing Services-Facil	\$24.97
	1/5/2017	9390 01/19 \$2.04	2391	1/19/2017	STATION 44 TRACH CAN LETTERING	10-016-55600	Maintenance & Repairs-Buildings-Facil	\$2.04
	1/5/2017	9390 01/19 \$15.51	2391	1/19/2017	ADMIN PRIVACY FENCE REPAIR	10-016-55600	Maintenance & Repairs-Buildings-Facil	\$15.51
	1/5/2017	9390 01/19 \$11.46	2391	1/19/2017	STATION 33 ELECTRICAL OUTLET RELOCATION	10-016-55600	Maintenance & Repairs-Buildings-Facil	\$11.46
							Is for HOME DEPOT CREDIT SERVICES:	\$530.47
HON, CALVIN	1/4/2017	HON010717		2/10/2017	PER DIEM/TRITECH CONFERENCE 02/26/17-03/02/17	10-000-14900	Prepaid Expenses-BS	\$167.00
							Totals for HON, CALVIN:	\$167.00
HORTON, SARA J.	1/11/2017	HOR011117	90380	1/18/2017	TUITION REIMBURSEMENT/FALL 2016	10-025-58550	Tuition Reimbursement-Human	\$616.80
							Totals for HORTON, SARA J.:	\$616.80
HOUSTON CHRONICLE, THE	1/1/2017	062480320	90367	1/18/2017	LEGAL NOTICES/VENTILATORS	10-001-52200	Advertising-Admin	\$394.09
							Totals for HOUSTON CHRONICLE, THE:	\$394.09
HUGHES NATURAL GAS INC	1/6/2017	7978 01/06/17	90368	1/18/2017	STATION 40 11/29/16-01/03/17	10-016-58800	Utilities-Facil	\$150.80
							Totals for HUGHES NATURAL GAS INC:	\$150.80

	Invoice Date		Payment No.		Invoice Description	Account No.	Account Description	Amount
3S OF GREATER CONROE & INTERST.	12/5/2016	1924102001320 399.80	89726	12/7/2016	COMMERICAL BATTERY	10-010-58900	Vehicle-Batteries-Fleet	\$399.80
	12/15/2016	1924101003139	90145	12/28/2016	AUTOMOTIVE BATTERY	10-010-58900	Vehicle-Batteries-Fleet	\$1,503.40
					Totals for IBS OF G	REATER CONRC	DE & INTERSTATE BATTERY SYSTEM:	\$1,903.20
MPACT PRINTING	12/19/2016	42936	90291	1/11/2017	BUSINESS CARDS/ERIC BALDWIN/ASHTON HERRING	10-008-57000	Printing Services-Matls. Mgmt.	\$100.00
							Totals for IMPACT PRINTING:	\$100.00
INDEPENDENCE MEDICAL	12/7/2016	43077554	89817	12/14/2016	MEDICAL SUPPLIES	10-008-53900	Disposable Medical Supplies-Mater	\$1,224.00
							Totals for INDEPENDENCE MEDICAL:	\$1,224.00
INDIGENT HEALTHCARE SOLUTIONS	12/6/2016	63463	89935	12/20/2016	NOVEMBER 2016 POWER SEARCH SERVICES	10-002-57100	Professional Fees-PA	\$236.00
	1/6/2017	63605	90369	1/18/2017	DECEMBER 2016 POWER SEARCH SERVICES	10-002-57100	Professional Fees-PA	\$237.00
						Totals for	INDIGENT HEALTHCARE SOLUTIONS:	\$473.00
JACKSON, RICHARD	1/18/2017	JAC011817		2/10/2017	PER DIEM TRITECH CONF 02/26/17-03/02/17	10-000-14900	Prepaid Expenses-BS	\$167.00
							Totals for JACKSON, RICHARD:	\$167.00
JAMES L. MILLER MECHANICAL, LLC	12/30/2016	006506	90370	1/18/2017	ICE MAKER REPAIRS STATION 40	10-016-55600	Maintenance & Repairs-Buildings-Facil	\$142.50
						Totals for	or JAMES L. MILLER MECHANICAL, LLC:	\$142.50
JENKINS, ALINA	1/12/2017	JEN010517 381.00	90331	1/12/2017	TUITION REIMBURSEMENT / FALL 2016	10-025-58550	Tuition Reimbursement-Human	\$381.60
							Totals for JENKINS, ALINA:	\$381.60
KARRER, ANDREW	1/5/2017	KAR010417	90293	1/11/2017	TUITION REIMBURSEMENT/FALL 2016	10-025-58550	Tuition Reimbursement-Human	\$3,126.79
							Totals for KARRER, ANDREW:	\$3,126.79
KENNEDY, MICHAEL DR. KENNEDY C	12/7/2016	KEN120716	89727	12/7/2016	WELLNESS PROGRAM/CHIROPRACTIC	10-025-54350	Employee Health\Wellness-Human	\$165.00
					Totals	for KENNEDY, M	ICHAEL DR. KENNEDY CHIROPRACTIC:	\$165.00
KOEN, DANIEL	1/4/2017	KOE010417	90210	1/4/2017	MONIES OWED TO EMPLOYEE	10-000-21400	Accrued Payroll-BS	\$231.10
							Totals for KOEN, DANIEL:	\$231.10
KOLOR KOATED, INC.	12/20/2016	16278	90149	12/28/2016	SILVER NAME PLATES/SERVING SINCE 2016 BARS	10-008-58700	Uniforms-Matls. Mgmt.	\$196.00
	12/21/2016	16279	90211	1/4/2017	BADGES	10-008-58700	Uniforms-Matls. Mgmt.	\$194.48
	1/3/2017	16280	90371	1/18/2017	GOLD NAMEPLATE/UNIFORMS	10-008-58700	Uniforms-Matls. Mgmt.	\$28.00
	1/3/2017	16281	90371	1/18/2017	SILVER NAMEPLATE/UNIFORMS	10-008-58700	Uniforms-Matls. Mgmt. Totals for KOLOR KOATED, INC.:	\$112.00 \$530.48
KOVAR, JAY LANCE M.D., P.A.	1/6/2017	KOV010617	90294	1/11/2017	REIMB 1/2 EXPENSES FOR KETAMINE PRESENTATION AT N	10-009-53150	Conferences - Fees, Travel, & Meals-Dept	\$1,043.10
						Т	otals for KOVAR, JAY LANCE M.D., P.A.:	\$1,043.10
KROGER-SOUTHWEST KMA	12/5/2016	4549 12/20/16 \$5.41	2313	12/14/2016	WORKING LUNCH FOR DEPARTMENT	10-010-54450	Employee Recognition-Fleet	\$5.41
	12/5/2016	6006 12/20/16 \$8.67	2313	12/14/2016	REGIONAL BREAKFAST	10-002-54450	Employee Recognition-PA	\$8.67
							1 5 6	
	12/5/2016	6006 12/20/16 \$39.98	2313	12/14/2016	SAVE REUNION	10-009-54450	Employee Recognition-OMD	\$39.98

Vendor Name	Invoice Date		Payment No.	Payment Date	Invoice Description	Account No.	Account Description	Amount
	12/5/2016	6006 12/2016 \$1012.5	2313	12/14/2016	GIFT CARDS-THANKSGIVING	10-006-54450	Employee Recognition-Alarm	\$1,019.50
	1/5/2017	6006 01/19 \$ 69.97	2392	1/19/2017	SAVE REUNION	10-009-54450	Employee Recognition-OMD	\$69.97
	1/5/2017	6006 01/19 \$1758.75	2392	1/19/2017	GIFT CARDS ON CALL EMS EMPLOYEES	10-007-54450	Employee Recognition-EMS	\$1,758.75
							Totals for KROGER-SOUTHWEST KMA:	\$3,921.78
LAKE SOUTH WATER SUPPLY CORPOI	12/21/2016	1000019000 12/21/16	90212	1/4/2017	STATION 45 11/16/16 - 12/16/16	10-016-58800	Utilities-Facil	\$361.28
						Totals for LAKE S	OUTH WATER SUPPLY CORPORATION:	\$361.28
LANGAN, PATRICK	1/18/2017	LAN011817		2/10/2017	PER DIEM EMS TODAY CONF 02/22/17-02/26/17	10-000-14900	Prepaid Expenses-BS	\$252.50
							Totals for LANGAN, PATRICK:	\$252.50
LAQUINTA INN	12/5/2016	7809 12/20/16 \$77.97	2314	12/14/2016	TEXAS EMS/L. GILLIUM	10-009-53150	Conferences - Fees, Travel, & Meals-Dept	\$77.97
	12/5/2016	7809 12/2016 \$114.11	2314	12/14/2016	TEXAS EMS/J. ANDERSON	10-009-53150	Conferences - Fees, Travel, & Meals-Dept	\$114.11
	12/5/2016	7809 12/2016 \$233.91	2314	12/14/2016	TEXAS EMS/L. GILLIUM	10-009-53150	Conferences - Fees, Travel, & Meals-Dept	\$233.91
							Totals for LAQUINTA INN:	\$425.99
LEDWIG, ALBERT	1/11/2017	LED011117	90372	1/18/2017	MILEAGE REIMBURSEMENT 12/30/16	10-010-56200	Mileage Reimbursements-Fleet	\$33.04
	1/18/2017	LED011817		1/25/2017	MILEAGE REIMBURSEMENT 01/01/17-01/04/17	10-010-56200	Mileage Reimbursements-Fleet	\$65.48
							Totals for LEDWIG, ALBERT:	\$98.52
LEE, KEVIN	1/9/2017	LEE010917	90295	1/11/2017	MILEAGE REIMBURSEMENT 12/22/2016	10-010-56200	Mileage Reimbursements-Fleet	\$20.52
							Totals for LEE, KEVIN:	\$20.52
LIFE-ASSIST, INC.	12/9/2016	776866	90151	12/28/2016	MEDICAL SUPPLIES	10-008-53900	Disposable Medical Supplies-Mater	\$3,882.32
						10-008-54000	Drug Supplies-Mater	\$679.00
	12/9/2016	776977	90151	12/28/2016	MEDICAL SUPPLIES	10-008-53900	Disposable Medical Supplies-Mater	\$320.00
	12/19/2016	777881	90213	1/4/2017	MEDICAL SUPPLIES	10-008-53900	Disposable Medical Supplies-Mater	\$6,032.32
	12/29/2016	779193	90373	1/18/2017	MEDICAL SUPPLIES	10-008-53900	Disposable Medical Supplies-Mater	\$57.60
	12/29/2016	779302	90373	1/18/2017	MEDICAL SUPPLIES	10-008-54000	Drug Supplies-Mater	\$200.00
						10-008-53900	Disposable Medical Supplies-Mater	\$9,355.56
	1/6/2017	780326		2/6/2017	MEDICAL SUPPLIES	10-008-53900	Disposable Medical Supplies-Mater	\$5,675.43
						10-008-54000	Drug Supplies-Mater	\$479.00
							Totals for LIFE-ASSIST, INC.:	\$26,681.23
LONESTAR LAWN KEEPERS	12/19/2016	16788	90296	1/11/2017	LAWN MAINTENANCE 11/21/16 - 12/19/16	10-016-55600	Maintenance & Repairs-Buildings-Facil	\$4,430.00
	1/1/2017	11782	90374	1/18/2017	CUT DOWN & HAUL AWAY TREE ADMIN	10-016-55600	Maintenance & Repairs-Buildings-Facil	\$415.00
							Totals for LONESTAR LAWN KEEPERS:	\$4,845.00
LONHORN STEAKHOUSE	1/5/2017	9390 01/19 \$145.11	2393	1/19/2017	EMPLOYEE APPRECIATION LUNCH	10-016-54450	Employee Recognition-Facil	\$145.11
							Totals for LONHORN STEAKHOUSE:	\$145.11
LOWE'S COMPANIES, INC.	12/5/2016	8383 12/05 \$ 50.94			CREDIT	10-004-57725	Shop Supplies-Radio	(\$50.94)
	12/5/2016	4549 12/20/16 \$3.97	2315	12/14/2016	FUEL LINE REPAIR OF LEAF BLOWER	10-010-57725	Shop Supplies-Fleet	\$3.97
	12/5/2016	4549 12/20/16 \$6.67	2315	12/14/2016	COUPLINGS FOR TRANSMISSION BARREL PUMP REPAIR	10-010-57725	Shop Supplies-Fleet	\$6.67
	12/5/2016	9390 12/20/16 \$10.25	2315	12/14/2016	STATION 41 BACK DOOR THRESHOLD SUPPLIES	10-016-55600	Maintenance & Repairs-Buildings-Facil	\$10.25
	12/5/2016	4549 12/20/16 \$14.11	2315	12/14/2016	3/4 ROD STOCK FOR REPAIR 795	10-010-59050	Vehicle-Parts-Fleet	\$14.11

Vendor Name	Invoice Date	e Invoice No.	Payment No.	Payment Date	Invoice Description	Account No.	Account Description	Amount
	12/5/2016	9390 12/20/16 \$15.98	2315	12/14/2016	STATION 20 BATHROOM LIGHT REPAIR KIT	10-016-55600	Maintenance & Repairs-Buildings-Facil	\$15.98
	12/5/2016	8669 12/20/16 \$17.11	2315	12/14/2016	FACILITIES/MAINTENANCE	10-016-55600	Maintenance & Repairs-Buildings-Facil	\$17.11
	12/5/2016	4549 12/20/16 \$18.97	2315	12/14/2016	DRILL BIT FOR SHOP USE	10-010-57700	Shop Tools-Fleet	\$18.97
	12/5/2016	9390 12/20/16 \$24.48	2315	12/14/2016	STATION 41 BACK DOOR THRESHOLD SUPPLIES	10-016-55600	Maintenance & Repairs-Buildings-Facil	\$24.48
	12/5/2016	9390 12/20/16 \$29.46	2315	12/14/2016	STATION 41 BACK DOOR THRESHOLD	10-016-55600	Maintenance & Repairs-Buildings-Facil	\$29.46
	12/5/2016	8383 12/20/16 \$ 40.6	2315	12/14/2016	US DIGITAL PROJECT	10-004-57725	Shop Supplies-Radio	\$40.68
	12/5/2016	8383 12/20/16 \$45.92	2315	12/14/2016	US DIGITAL PROJECT	10-004-57725	Shop Supplies-Radio	\$45.92
	12/5/2016	9390 12/20/16 \$52.16	2315	12/14/2016	STATION 20 US DIGITAL RADIO PROJECT	10-016-55600	Maintenance & Repairs-Buildings-Facil	\$52.16
	12/5/2016	8383 12/20/16 \$62.66	2315	12/14/2016	US DIGITAL PROJECT	10-004-57725	Shop Supplies-Radio	\$62.66
	12/5/2016	9390 12/2016 \$119.92	2315	12/14/2016	STATION SHORELINE PROJECT	10-016-55600	Maintenance & Repairs-Buildings-Facil	\$119.92
	12/5/2016	8383 12/2016 \$131.65	2315	12/14/2016	US DIGITAL PROJECT	10-004-57725	Shop Supplies-Radio	\$131.65
	12/5/2016	9390 12/2016 \$248.98	2315	12/14/2016	DISPATCH DISWASHER REPLACEMENT	10-016-57750	Small Equipment & Furniture-Facil	\$248.98
	12/5/2016	9390 12/2016\$299.00	2315	12/14/2016	STATION 40 WASHING MACHINE REPLACEMENT	10-016-57750	Small Equipment & Furniture-Facil	\$299.00
	12/5/2016	8383 12/2016 \$322.60	2315	12/14/2016	US DIGITAL PROJECT	10-004-57725	Shop Supplies-Radio	\$322.60
	1/5/2017	8383 01/19 \$33.68	2394	1/19/2017	US DIGITAL PROJECT	10-004-57225	Radio Repair - Parts-Radio	\$33.68
	1/5/2017	9390 01/19 \$12.54	2394	1/19/2017	STATION 41 NEW DISHWASHER HOSE KIT	10-016-55600	Maintenance & Repairs-Buildings-Facil	\$12.54
	1/5/2017	9390 01/19 \$18.98	2394	1/19/2017	SHOP TOOLS	10-016-57700	Shop Tools-Facil	\$18.98
	1/5/2017	9390 01/19 \$294.00	2394	1/19/2017	STATION 41 NEW DISWASHER	10-016-57750	Small Equipment & Furniture-Facil	\$294.00
	1/5/2017	9390 01/19 \$95.42	2394	1/19/2017	STATION 44 TRASH CAN	10-016-55600	Maintenance & Repairs-Buildings-Facil	\$95.42
			2374				Totals for LOWE'S COMPANIES, INC.:	\$1,868.25
								\$1,000.20
LUPE TORTILLA	1/5/2017	7809 01/19/17 \$456.5	2395	1/19/2017	MANAGER'S LUNCHEON	10-001-54450	Employee Recognition-Admin	\$456.51
			2375				Totals for LUPE TORTILLA:	\$456.51
								<i>Q</i> 10 010 1
UXURY AIR, LLC	12/14/2016	0000107534	89936	12/20/2016	DIAGNOSTIC FEE	10-016-55600	Maintenance & Repairs-Buildings-Facil	\$158.00
			87750				Totals for LUXURY AIR, LLC:	\$158.00
								¢120100
LYTX, INC.	12/19/2016	5053684	90214	1/4/2017	DRIVE CAM 3 PLUS VIDEO EVENT RECORDER	10-010-57750	Small Equipment & Furniture-Fleet	\$5,355.00
			<i>,</i> ,,,,,,,,,,,,,,,,,,,,,,,,,,,,,,,,,,,			10-010-57750	Small Equipment & Furniture-Fleet	\$10.51
	12/31/2016	5051791	90375	1/18/2017	MANUALS-CHARGE USAGE-BILL MONTHLY	10-010-55650	Maintenance-Contract Equipment-Fleet	\$7.92
	1/1/2017	5055126	90375	1/18/2017	MANUALS-CHARGE USAGE-BILL MONTHLY	10-010-55650	Maintenance-Contract Equipment-Fleet	\$9.90
			20375				Totals for LYTX, INC.:	\$5,383.33
								40,000.00
MAGAW, LLC	12/9/2016	13366	89874	12/14/2016	RIDGED STYLET	10-008-53900	Disposable Medical Supplies-Mater	\$1,950.00
			07074			10-008-53900	Disposable Medical Supplies-Mater	\$12.00
						10 000 55700	Totals for MAGAW, LLC:	\$1,962.00
							Totals for WAGAW, EEG.	\$1,902.00
MALOUF ENGINEERING INT'L, INC	1/1/2017	1602212V1	90381	1/18/2017	TOWER STRUCTURAL ANALYSIS	10-004-57100	Professional Fees-Radio	\$13,000.00
	1/1/2017	1002212 V 1	90381	1/10/2017	TOWER STRUCTURAL AMAETSIS		s for MALOUF ENGINEERING INT'L, INC:	\$13,000.00
						1 Otal		\$15,000.00
MARTIN, DISIERE, JEFFERSON & WISE	12/16/2016	139265	90215	1/4/2017	ATTORNEY FEES 11/02/16-11/30/16	10-025-55500	Legal Fees-Human	\$3,207.24
	12/15/2016	139264		1/11/2017	ATTORNEY FEES 11/01/16 - 11/28/16	10-025-55500	Legal Fees-Human	\$1,775.50
	12/15/2010	157204	90303	1/11/2017	ATTORNET TEED 11/01/10 - 11/20/10		DISIERE, JEFFERSON & WISDOM, LLP:	\$4,982.74
						TOTAIS TOT MAILTIN, L	SOLAR, JETTEROON & WIDDOW, LEF.	ψτ,202.74
MARTINEAU, JULIE ANN	1/3/2017	MAR010317	00216	1/4/2017	MILEAGE REIMBURSEMENT 11/16/16 - 11/30/16	10-001-56200	Mileage Reimbursements-Admin	\$27.32
MARTINEAU, JULIE ANN		8	90216					\$27.32
	1/1/2017	0	90216	1/4/2017	DECEMBER 2016 SERVICES RENDERED	10-001-57100	Professional Fees-Admin	\$4,000.00

Vendor Name	Invoice Date	e Invoice No.	Payment No.	Payment Date	Invoice Description	Account No.	Account Description	Amount
							Totals for MARTINEAU, JULIE ANN:	\$4,027.32
MARTINEZ, OSCAR	1/4/2017	MAR010417	90304	1/11/2017	TUITION REIMBURSEMENT - FALL 2016	10-025-58550	Tuition Reimbursement-Human	\$604.80
MARTINEZ, OSCAR	1/ 1/2017		90304	1,11,2017		10 025 50550	Totals for MARTINEZ, OSCAR:	\$604.80
MAYORGA, ANTHONY	1/3/2017	MAY010317	90305	1/11/2017	TUITION REIMBURSEMENT - FALL 2016	10-025-58550	Tuition Reimbursement-Human	\$673.60
							Totals for MAYORGA, ANTHONY:	\$673.60
MCKENZIES BARBEQUE	1/5/2017	7809 01/19 \$1507.	2396	1/19/2017	MCHD ALL STAFF LUNCH	10-025-54450	Employee Recognition-Human	\$1,507.60
							Totals for MCKENZIES BARBEQUE:	\$1,507.60
MCKESSON GENERAL MEDICAL CORF	12/7/2016	90487850			CREDIT/80658637	10-008-53900	Disposable Medical Supplies-Mater	(\$396.00)
MCRESSON GENERAL MEDICAL CORI	12/8/2016	90564703	89875	12/14/2016	MEDICAL SUPPLIES	10-008-53900	Disposable Medical Supplies Mater	\$1,686.00
			0,075			10-008-54000	Drug Supplies-Mater	\$182.00
	12/7/2016	90484797	89875	12/14/2016	MEDICAL SUPPLIES	10-008-53900	Disposable Medical Supplies-Mater	\$684.80
	12/6/2016	90340604	89875	12/14/2016	MEDICAL SUPPLIES	10-008-53900	Disposable Medical Supplies-Mater	\$240.20
	12/14/2016	90856750	90155	12/28/2016	DRUG SUPPLIES	10-008-54000	Drug Supplies-Mater	\$85.00
	12/19/2016	91156499	90217	1/4/2017	MEDICAL SUPPLIES	10-008-53900	Disposable Medical Supplies-Mater	\$2,020.52
	12/20/2016	91213537	90217	1/4/2017	MEDICAL SUPPLIES	10-008-53900	Disposable Medical Supplies-Mater	\$130.75
	1/3/2017	91931626	90382	1/18/2017	MEDICAL SUPPLIES	10-008-53900	Disposable Medical Supplies-Mater	\$489.20
						10-008-54000	Drug Supplies-Mater	\$444.75
	1/3/2017	91893074	90382	1/18/2017	MEDICAL SUPPLIES	10-008-53900	Disposable Medical Supplies-Mater	\$274.74
	1/6/2017	92165227		2/5/2017	MEDICAL SUPPLIES	10-008-53900	Disposable Medical Supplies-Mater	\$130.75
	1/6/2017	92143421		2/5/2017	MEDICAL SUPPLIES	10-008-53900	Disposable Medical Supplies-Mater	\$1,201.00
						10-008-54000	Drug Supplies-Mater	\$1,462.90
	1/11/2017	92396705		2/10/2017	DRUG SUPPLIES	10-008-54000	Drug Supplies-Mater MCKESSON GENERAL MEDICAL CORP.:	\$170.00 \$8,806.61
						I otals for i	MCRESSON GENERAL MEDICAL CORP.:	\$8,800.01
MCM TECHNOLOGY, INC.	12/6/2016	5576	89748	12/7/2016	ANNUAL SUPPORT & MAINTENANCE 12/16 - 11/17	10-004-53050	Computer Software-Radio	\$16,385.83
							Totals for MCM TECHNOLOGY, INC.:	\$16,385.83
MEDLINE INDUSTRIES, INC								
	12/13/2016	1819228525	89876	12/14/2016	MEDICAL SUPPLIES	10-008-53900	Disposable Medical Supplies-Mater	\$325.00
	12/17/2017	1010502122	00010	1/4/2017		10-008-53900	Disposable Medical Supplies-Mater	\$12.26
	12/17/2016 12/31/2016	1819503132 1820184343	90218	1/4/2017 1/18/2017	MEDICAL SUPPLIES MEDICAL SUPPLIES	10-008-53900 10-008-53900	Disposable Medical Supplies-Mater	\$929.01 \$804.38
	1/7/2017	1820497870	90383	2/7/2017	AEROSOL MASK - ADULT	10-008-53900	Disposable Medical Supplies-Mater Disposable Medical Supplies-Mater	\$84.60
	1/ 1/2017	1820497870		2/1/2017	ALKOJOL MASK - ADULI	10-008-53900	Disposable Medical Supplies-Mater	\$22.76
	1/14/2017	1820875465		2/14/2017	MEDICAL SUPPLIES	10-008-53900	Disposable Medical Supplies-Mater	\$1,397.09
	1/1//2017	1020075105		20102017		10 000 22700	Totals for MEDLINE INDUSTRIES, INC:	\$3,575.10
MedTime-Sondra Brown-Crawford	12/12/2016	00011	90156	12/28/2016	TRANSPORTATION SERVICE 11/11/16-12/8/16	10-039-56500	Other Services-Param	\$690.00
	1/11/2017	00012		2/11/2017	TRANSPORTATION SERVICE 12/13/16-01/10/17	10-039-56500	Other Services-Param	\$300.00
						1	otals for MedTime-Sondra Brown-Crawford:	\$990.00
MICHEL, ALEX	1/3/2017	MIC010317	90307	1/11/2017	TUITION REIMBURSEMENT - FALL 2016	10-025-58550	Tuition Reimbursement-Human	\$950.40
·			,,,,,,,					

Vendor Name	Invoice Date	Invoice No.	Payment No.	Payment Date	Invoice Description	Account No.	Account Description	Amount
							Totals for MICHEL, ALEX:	\$950.40
MID-SOUTH SYNERGY	12/24/2016	313046001 12/24/16	90298	1/11/2017	STATION 45 11/24/163-12/24/16	10-016-58800	Utilities-Facil	\$194.00
							Totals for MID-SOUTH SYNERGY:	\$194.00
MIFFLIN, KEVIN	1/4/2017	MIF010417	90219	1/4/2017	MILEAGE REIMBURSEMENT 10/13/16 - 10/15/16	10-009-56200	Mileage Reimbursements-OMD	\$93.64
			,021)				Totals for MIFFLIN, KEVIN:	\$93.64
MILLER UNIFORMS & EMBLEMS, INC.	12/9/2016	1232			CREDIT	10-008-58700	Uniforms-Matls. Mgmt.	(\$56.99)
	12/5/2016	58026	89878	12/14/2016	UNIFORMS	10-008-58700	Uniforms-Matls. Mgmt.	\$447.00
	12/5/2016	58024	89878	12/14/2016	UNIFORMS	10-008-58700	Uniforms-Matls. Mgmt.	\$253.50
	12/5/2016	58022	89878	12/14/2016	UNIFORMS	10-008-58700	Uniforms-Matls. Mgmt.	\$278.00
	12/5/2016	58019	89878	12/14/2016	UNIFORMS	10-008-58700	Uniforms-Matls. Mgmt.	\$238.50
	12/5/2016	58018	89878	12/14/2016	UNIFORMS	10-008-58700	Uniforms-Matls. Mgmt.	\$20.00
	12/5/2016	58012	89878	12/14/2016	UNIFORMS	10-008-58700	Uniforms-Matls. Mgmt.	\$457.00
	12/10/2016	58627	89878	12/14/2016	UNIFORMS	10-008-58700	Uniforms-Matls. Mgmt.	\$80.00
						10-008-58700	Uniforms-Matls. Mgmt.	\$10.39
	12/9/2016	58544	90158	12/28/2016	UNIFORMS	10-008-58700	Uniforms-Matls. Mgmt.	\$62.50
	12/9/2016	58545	90158	12/28/2016	UNIFORMS	10-008-58700	Uniforms-Matls. Mgmt.	\$62.50
	12/9/2016	58546	90158	12/28/2016	UNIFORMS	10-008-58700	Uniforms-Matls. Mgmt.	\$62.50
	12/9/2016	58539	90158	12/28/2016	UNIFORMS	10-008-58700	Uniforms-Matls. Mgmt.	\$99.00
	12/9/2016	58542	90158	12/28/2016	UNIFORMS	10-008-58700	Uniforms-Matls. Mgmt.	\$439.50
						10-008-58700	Uniforms-Matls. Mgmt.	\$12.92
	12/9/2016	58543	90158	12/28/2016	UNIFORMS	10-008-58700	Uniforms-Matls. Mgmt.	\$253.50
	12/7/2016	58270	89937	12/20/2016	UNIFORMS	10-008-58700	Uniforms-Matls. Mgmt.	\$462.00
	12/15/2016		90220	1/4/2017	UNIFORMS	10-008-58700	Uniforms-Matls. Mgmt.	\$110.50
	12/15/2016	59176	90158	12/28/2016	UNIFORMS	10-008-58700	Uniforms-Matls. Mgmt.	\$420.45
	12/15/2016	59179	90158	12/28/2016	UNIFORMS	10-008-58700	Uniforms-Matls. Mgmt.	\$420.45
	12/15/2016	59185	90158	12/28/2016	UNIFORMS	10-008-58700	Uniforms-Matls. Mgmt.	\$698.45
	12/15/2016	59171	90220	1/4/2017	UNIFORMS	10-008-58700	Uniforms-Matls. Mgmt.	\$273.50
	12/15/2016		90158	12/28/2016	UNIFORMS	10-008-58700	Uniforms-Matls. Mgmt.	\$31.00
	12/21/2016	59909	90220	1/4/2017	UNIFORMS	10-008-58700	Uniforms-Matls. Mgmt.	\$4.50
	12/21/2016	59904	90220	1/4/2017	UNIFORMS	10-008-58700	Uniforms-Matls. Mgmt.	\$146.50
	12/21/2016	59908	90220	1/4/2017	UNIFORMS	10-008-58700	Uniforms-Matls. Mgmt.	\$18.00
						10-008-58700	Uniforms-Matls. Mgmt.	\$11.27
	12/21/2016	59901	90220	1/4/2017	UNIFORMS	10-008-58700	Uniforms-Matls. Mgmt.	\$146.50
	12/21/2016	59902	90220	1/4/2017	UNIFORMS	10-008-58700	Uniforms-Matls. Mgmt.	\$146.50
	12/21/2016	59903	90220	1/4/2017	UNIFORMS	10-008-58700	Uniforms-Matls. Mgmt.	\$146.50
	12/21/2016		90299	1/11/2017	UNIFORMS	10-008-58700	Uniforms-Matls. Mgmt.	\$84.50
	12/29/2016		90384	1/18/2017	UNIFORMS	10-008-58700	Uniforms-Matls. Mgmt.	\$94.50
	12/29/2016	60220	90384	1/18/2017	UNIFORMS	10-008-58700	Uniforms-Matls. Mgmt.	\$372.50
	10/00/2011	(0014		1/10/2015	UNITED NO.	10-008-58700	Uniforms-Matls. Mgmt.	\$10.91
	12/29/2016		90384	1/18/2017	UNIFORMS	10-008-58700	Uniforms-Matls. Mgmt.	\$15.00
	12/15/2016		90308	1/11/2017	UNIFORMS	10-008-58700	Uniforms-Matls. Mgmt.	\$20.00
	12/29/2016		90384	1/18/2017	UNIFORMS	10-008-58700	Uniforms-Matls. Mgmt.	\$20.00
	12/29/2016	60215	90384	1/18/2017	UNIFORMS	10-008-58700	Uniforms-Matls. Mgmt.	\$372.50

	Invoice Date		Payment No.		Invoice Description	Account No. Account Description	Amount
	12/29/2016	60218	90384	1/18/2017	UNIFORMS	10-008-58700 Uniforms-Matls. Mgmt.	\$20.00
	12/21/2016	59906	90308	1/11/2017	UNIFORMS	10-008-58700 Uniforms-Matls. Mgmt.	\$455.49
	12/21/2016	59907	90308	1/11/2017	UNIFORMS	10-008-58700 Uniforms-Matls. Mgmt.	\$69.00
	1/1/2017	59181	90384	1/18/2017	UNIFORMS	10-008-58700 Uniforms-Matls. Mgmt.	\$698.45
	1/1/2017	52020	90384	1/18/2017	UNIFORMS	10-008-58700 Uniforms-Matls. Mgmt.	\$17.45
	1/9/2017	61191		2/9/2017	UNIFORMS	10-008-58700 Uniforms-Matls. Mgmt.	\$338.49
	1/9/2017	61157		2/9/2017	UNIFORMS	10-008-58700 Uniforms-Matls. Mgmt.	\$173.00
	1/9/2017	61151		2/9/2017	UNIFORMS	10-008-58700 Uniforms-Matls. Mgmt.	\$408.50
	1/9/2017	61152		2/9/2017	UNIFORMS	10-008-58700 Uniforms-Matls. Mgmt.	\$312.00
	1/9/2017	61156		2/9/2017	UNIFORMS	10-008-58700 Uniforms-Matls. Mgmt.	\$196.00
	1/9/2017	61153		2/9/2017	UNIFORMS	10-008-58700 Uniforms-Matls. Mgmt.	\$44.95
	1/9/2017	61154		2/9/2017	UNIFORMS	10-008-58700 Uniforms-Matls. Mgmt.	\$166.00
						10-008-58700 Uniforms-Matls. Mgmt.	\$11.38
	1/9/2017	61149		2/9/2017	UNIFORMS	10-008-58700 Uniforms-Matls. Mgmt.	\$332.00
	1/9/2017	61146		2/9/2017	UNIFORMS	10-008-58700 Uniforms-Matls. Mgmt.	\$146.50
						Totals for MILLER UNIFORMS & EMBLEMS, INC.:	\$10,135.06
MILSTEAD AUTOMOTIVE	12/8/2016	298	90221	1/4/2017	UNLOADED/ENROUTE MILEAGE; WINCHING	10-010-59200 Vehicle-Towing-Fleet	\$131.50
	1/13/2017	3753		2/12/2017	TOWING SERVICE - SHOP 25	10-010-59200 Vehicle-Towing-Fleet	\$125.00
	1/16/2017	3754		2/16/2017	VEHICLE TOWING	10-010-59200 Vehicle-Towing-Fleet	\$116.00
						Totals for MILSTEAD AUTOMOTIVE:	\$372.50
MONTGOMERY CNTY TAX ASSESSOI	R 1/5/2017	4549 01/19 \$27.75	2397	1/19/2017	REGISTRATION SHOPS 30 AND 610	10-010-59100 Vehicle-Registration-Fleet	\$27.75
		15 17 01/17 02/110	2371	1,17,2017		tals for MONTGOMERY CNTY TAX ASSESSOR-COL TAMMY J MCRAE:	\$27.75
MONTGOMERY COUNTY ESD #1 (STN	12/13/2016	JAN 2017-138	89822	12/14/2016	STATION 13 RENT	10-000-14900 Prepaid Expenses-BS	\$1,025.00
						Totals for MONTGOMERY COUNTY ESD #1 (STN 13):	\$1,025.00
MONTGOMERY COUNTY ESD #10, ST	N 12/13/2016	JAN 2017-120	89823	12/14/2016	STATION 42 RENT	10-000-14900 Prepaid Expenses-BS	\$950.00
						Totals for MONTGOMERY COUNTY ESD #10, STN 42:	\$950.00
MONTGOMERY COUNTY ESD #6, STN	12/13/2016	JAN 2017-143	89824	12/14/2016	STATION 34 RENT	10-000-14900 Prepaid Expenses-BS	\$900.00
						Totals for MONTGOMERY COUNTY ESD #6, STN 34:	\$900.00
MONTGOMERY COUNTY ESD #8, STN	12/12/2016	IAN 2017 144	90925	12/14/2016	STATION 21 & 22 RENT	10-000-14900 Prepaid Expenses-BS	\$800.00
MONTGOMERT COUNTT ESD #8, 51N	12/13/2010	JAN 2017-144	89825	12/14/2010	STATION 21 & 22 KENT	10-000-14900 Prepaid Expenses-BS	\$800.00
						Totals for MONTGOMERY COUNTY ESD #8, STN 21/22:	\$1,600.00
						Totals for MONTGOMERT COUNTY ESD #6, STN 21/22.	\$1,000.00
MONTGOMERY COUNTY ESD #9, STN	12/13/2016	JAN 2017-143	89824	12/14/2016	STATION 33 RENT	10-000-14900 Prepaid Expenses-BS	\$850.00
						Totals for MONTGOMERY COUNTY ESD #9, STN 33:	\$850.00
	12/12/2016	JAN 2017-143	89824	12/14/2016	STATION 12 RENT	10-000-14900 Prepaid Expenses-BS	\$950.00
MONTGOMERY COUNTY ESD 12, STN	12/15/2010						
MONTGOMERY COUNTY ESD 12, STN	12/15/2010					Totals for MONTGOMERY COUNTY ESD 12, STN 12:	\$950.00
MONTGOMERY COUNTY ESD 12, STN MONTGOMERY COUNTY ESD#3 (STN		JAN 2017-023	89828	12/14/2016	RENT STATION 46	Totals for MONTGOMERY COUNTY ESD 12, STN 12: 10-000-14900 Prepaid Expenses-BS	\$950.00 \$600.00

Vendor Name	Invoice Date	e Invoice No.	Payment No.	Payment Date	Invoice Description	Account No.	Account Description	Amount
MOORE MEDICAL CORP.	12/7/2016	99305965I	89879	12/14/2016	MEDICAL SUPPLIES	10-008-53900	Disposable Medical Supplies-Mater	\$187.20
	12/7/2016	83169626I	89879	12/14/2016	MEDICAL SUPPLIES	10-008-53900	Disposable Medical Supplies-Mater	\$477.64
	12/12/2016	99310320I	89879	12/14/2016	MEDICAL SUPPLIES	10-008-53900	Disposable Medical Supplies-Mater	\$896.00
	12/14/2016	83174809I	90160	12/28/2016	MEDICAL SUPPLIES	10-008-54200	Durable Medical Equipment-Mater	\$242.70
	12/19/2016	99317494I	90222	1/4/2017	MEDICAL SUPPLIES	10-008-53900	Disposable Medical Supplies-Mater	\$2,180.10
	12/16/2016	99315500I	90222	1/4/2017	MEDICAL SUPPLIES	10-008-53900	Disposable Medical Supplies-Mater	\$197.38
	12/15/2016	99314328I	90160	12/28/2016	MEDICAL SUPPLIES	10-008-53900	Disposable Medical Supplies-Mater	\$616.00
	12/29/2016	99326996I	90310	1/11/2017	MEDICAL SUPPLIES	10-008-53900	Disposable Medical Supplies-Mater	\$3,398.64
						10-008-54000	Drug Supplies-Mater	\$98.90
	12/8/2016	99307441I	90310	1/11/2017	MEDICAL SUPPLES	10-008-53900	Disposable Medical Supplies-Mater	\$1,023.24
	1/4/2017	99330973I	90385	1/18/2017	MEDICAL SUPPLIES	10-008-53900	Disposable Medical Supplies-Mater	\$616.00
	1/10/2017	831892891		2/9/2017	MEDICAL SUPPLIES	10-008-53900	Disposable Medical Supplies-Mater	\$1,450.00
	1/16/2017	99341911I		2/15/2017	DRUG SUPPLIES	10-008-54000	Drug Supplies-Mater	\$92.28
							Totals for MOORE MEDICAL CORP.:	\$11,476.08
MOSLEY FIRE AND SAFETY, INC	12/12/2016	8211	89880	12/14/2016	ANNUAL MAINTENANCE AND RETAG OF FIRE EXTINGUISI	10-008-55650	Maintenance-Contract Equipment-Mater	\$137.00
	1/11/2017	8230		2/11/2017	FIRE EXTINGUISHER ANNUAL INSPECTION	10-008-55650	Maintenance-Contract Equipment-Mater	\$113.50
						Tota	als for MOSLEY FIRE AND SAFETY, INC:	\$250.50
MUD #39	1/1/2017	10000901 12/30/16	90223	1/4/2017	STATION 20 11/16/16 - 12/16/16	10-016-58800	Utilities-Facil	\$286.21
							Totals for MUD #39:	\$286.21
NAEMT	12/16/2016	NAEMT121616	89938	12/20/2016	PHTLS ADVANCED REFRESHER COURSE FEE12/12/16-12/16/	10-009-52600	Books/Materials-OMD	\$100.00
	12/16/2016	NAEMT120616	89938	12/20/2016	TECC PROVIDER COURSE FEE12/5/16-12/6/16	10-009-52600	Books/Materials-OMD	\$75.00
							Totals for NAEMT:	\$175.00
NASCO	1/5/2017	253909		2/5/2017	OUTER TISSUE FLAP	10-009-52600	Books/Materials-OMD	\$113.00
						10-009-52600	Books/Materials-OMD	\$7.68
							Totals for NASCO:	\$120.68
NATIONAL SAFETY COUNCIL	1/1/2017	793542-2017	2398	1/1/2017	2017 NSC MEMBERSHIP RENEWAL	10-027-54100	Dues/Subscriptions-Emerg	\$815.00
							Totals for NATIONAL SAFETY COUNCIL:	\$815.00
NATIONWIDE INSURANCE DVM INSUI	12/28/2016	DVM12012016	90311	1/11/2017	VETERINARY PET INSURANCE GROUP 4620/DEC '16	10-000-21590	P/R-Premium Cancer/Accident-BS	\$627.36
					Totals for NATIO	ONWIDE INSUR	ANCE DVM INSURANCE AGENCY (PET):	\$627.36
NEMSMA	1/5/2017	6006 01/19 \$65.00	2399	1/19/2017	MEMBERSHIP FEE KEVIN CROCKER	10-009-54100	Dues/Subscriptions-OMD	\$65.00
							Totals for NEMSMA:	\$65.00
NEW CANEY MUD	12/29/2016	1042826200 12/29/16	90224	1/4/2017	STATION 30 11/16/16 - 12/15/16	10-016-58800	Utilities-Facil	\$32.09
							Totals for NEW CANEY MUD:	\$32.09
NORTH AMERICAN RESCUE, LLC	12/7/2016	IN238413	89882	12/14/2016	ORANGE TOURNIQUETS	10-009-52600	Books/Materials-OMD	\$1,100.00
						10-009-52600	Books/Materials-OMD	\$7.19

Number         Number<	Vendor Name	Invoice Date	e Invoice No.	Payment No.	Payment Date	Invoice Description	Account No.	Account Description	Amount
NULL AVENUL         200207         PER DESK DESK TUDAX CONFECT TUDESKT         BERD LPRU         Perspectave Status         Status		12/15/2016	IN239393	90225	1/4/2017	MEDICAL SUPPLIES	10-007-57750	Small Equipment & Furniture-EMS	\$3,146.74
NULL         NULL <th< td=""><td></td><td></td><td></td><td></td><td></td><td></td><td>10-007-57750</td><td>Small Equipment &amp; Furniture-EMS</td><td>\$17.27</td></th<>							10-007-57750	Small Equipment & Furniture-EMS	\$17.27
Task for NUTL, HEVRIL         SERVICE VORK TO REFLACE FLAME ROD DN BOILESS         Manusance & Repris hubbles fold         Minimisence & Repris hubbles fold <td></td> <td></td> <td></td> <td></td> <td></td> <td></td> <td>Tota</td> <td>als for NORTH AMERICAN RESCUE, LLC:</td> <td>\$4,271.20</td>							Tota	als for NORTH AMERICAN RESCUE, LLC:	\$4,271.20
CHI SERVICE O. IN         29.31         35.31         98.81         12 12 001         SERVICE NOR. TO RELACE LANG DO NJ DOLESS         100.95.00         Manamace A Regin Builing- Buil         50.00           PTIME CO. IN         12 02 001         NOCOMPTIME ADDITION DO COMPTIME ADDITION DO	NUTT, KEVIN L.	1/18/2017	NUT011817		2/10/2017	PER DIEM EMS TODAY CONF 02/22/17-02/26/17	10-000-14900	Prepaid Expenses-BS	\$252.50
1/10.20         275.4         292.01         NOTR FOR NUMMER DOX         19.01 500         Manumer & Repuir Balance Total         5000           MPTMIM COMPUTER SOLUTIONS, II         12.05.010         19.0000074         902.01         10.05.010         10.05.010         Computer Supplice Note Cp. dimension T         1.01.02.01           12.02.010         19.0000074         902.01         11.02.01         10.05.010         Computer Supplice Note Cp. dimension T         0.01.02.01           12.02.010         19.00000718         902.01         14.02.01         11.02.00         10.01.05.00         Computer Supplice Note Cp. dimension T         0.01.02.00           12.02.010         19.0000071         902.01         14.02.01         SUPCICE LANG         10.01.5.010         Proteined Port-dimension Technolog         9.03.00           12.02.010         10.00000701         901.01         11.0007         SUPCICE LANG         10.01.5.010         Proteined Port-dimension Technolog         9.03.00           12.02.01         10.0000070         901.01         11.0007         SUPCICE LANG         10.01.5.010         Proteined Port-dimension Technolog         9.03.00           12.02.01         10.000070         901.01         11.0007         SUPCICE LANG         10.01.5.010         Proteined Portechnolog Technolog Porteined Portechnolog Porteined Portechnolo								Totals for NUTT, KEVIN L.:	\$252.50
SPENAL COMPUTES SOLUTIONS, NI         12:53016         NV000008174         9929         12:20306         RV01608 MEM KT         10:015:53100         Compare Supplies/Non-Cap. Information T         51:2040           12:20306         NV000008144         90133         12:20306         RV00008145         10:015:53100         Compare Supplies/Non-Cap. Information T         51:2040           12:20306         NV000080711         90226         14:2017         11:428 REAKCETVIER MODULE         10:015:57100         Poteoscolar Res-Information Technology         50:2040           12:20306         NV00008991         9033         11/10/01         SERVEEL LADOR         10:01:01:57100         Poteoscolar Res-Information Technology         95:550           12:00206         NV000008990         9033         11/10/01         SERVEEL LADOR         10:01:57100         Poteoscolar Res-Information Technology         95:550           12:02016         SM000001100         9033         11/12/017         SEL CERTENCEMON - 3 YEASE 12:0716-12:019         10:015:5700         Busices Lassen-Londonation Technology         95:550           12:02017         NV000000110         9037         11/2:0217         P10:04.10701/2:32170-12:019         10:015:5700         Busices Lassen-Londonation Technology         95:505           12:02017         NV00000112         902170         BU	OGH SERVICE CO. INC	12/6/2016	39528	89884	12/14/2016	SERVICE WORK TO REPLACE FLAME ROD ON 3 BOILERS	10-016-55600	Maintenance & Repairs-Buildings-Facil	\$1,091.06
PTINEM COMPUTER SOLUTIONS. N         21523016         NYXXXXXXXXXXXXXXXXXXXXXXXXXXXXXXXXXXXX		1/10/2017	39756		2/9/2017	MOTOR FOR MIXING BOX	10-016-55600	Maintenance & Repairs-Buildings-Facil	\$690.00
12/2006         NV000000036         90:03         12/2006         H9/579-TAANSC24PE MODULE         100155300         Compare Significan-Ore-deformation 15:1990           12/2016         NV000000701         9225         14/2017         TXEAR BARACUDA DENEKODUE         100155300         Compare Significan-Ore-deformation 15:1990           12/2016         NV000000701         9215         11/12017         SEVICE LADOR         100155700         Profesional Pes-deformation Technology         585837           12/2016         8000000701         9213         11/12017         SEVICE LADOR         100155700         Profesional Pes-deformation Technology         58383           12/2016         4800         9213         11/12017         SEUCERTECATION - YEARS 12/16/12019         100155700         Basines Learens fiftmation Technology         54500           11/2016         4801         9213         11/12017         SEUCERTECATION - YEARS 12/16/12019         100155700         Basines Learens fiftmation Technology         54500           11/12017         NV00000170         9237         11/12017         SEUCERTECATION - YEARS 12/16/12019         100155700         Basines Learens fiftmation Technology         54500           11/12017         NV00000170         9237         11/12017         SEUCERTECATION - YEARS 12/12/12010         100155700         EnderetAt								Totals for OGH SERVICE CO. INC:	\$1,781.06
12.92016         NV000000718         9025         14.2017         SERVICE LADOR         0.015.500         Compare Manascae-Information Technology         95.980.           12.42016         NV000000741         9026         14/2017         SERVICE LADOR         0.015.5700         Portsimil Fee-Information Technology         95.856.37.           12.102016         NV0000087940         9013         11/12/07         SERVICE LADOR         0.015.5710         Portsimil Fee-Information Technology         95.856.37.           12.20216         SK0000087940         9013         11/12/07         SERVICE LADOR         0.015.5710         Beinstes Lessen-Information Technology         95.850.37.           12.20216         SK13         9013         11/12/07         SERVICE LADOR         10.015.5700         Beinstes Lessen-Information Technology         95.850.37.           12.20216         SK13         9013         11/12/07         SERVICE LADOR         0.015.5700         Beinstes Lessen-Information Technology         95.850.37.           12.90217         NV00008124         9037         11/12/07         SERVICE LADOR         0.015.3700         Compare Manine Technology         95.850.37.           17.60017         NV00008124         9037         11/12/07         SERVICE LADOR         0.015.3700         Compare Manine Technology         <	OPTIMUM COMPUTER SOLUTIONS, IN	12/15/2016	INV0000080794	89939	12/20/2016	HPQ 16GB MEM KIT	10-015-53100	Computer Supplies/Non-CapInformation T	\$3,248.00
124201         NV000000701         9225         14/207         SERVICE LABOR         0.01055700         Podesional Fee-Information Technology         95.863           1218/206         NV000008940         9013         0.0112071         SERVICE LABOR         0.01055700         Podesional Technology         95.863           127/206         S800         9013         0.0112071         SERVICE LABOR         0.01055700         Beasines Learnes Information Technology         95.853           127/206         S801         9013         0.0112071         SECURTIFICATION - 3 YEAKI 12/016 12/019         Boinses Learnes Information Technology         95.853           127/206         S801         9033         1112017         SECURTIFICATION - 3 YEAKI 12/016 12/019         Boinses Learnes Information Technology         95.863           127/2016         S801         9037         1182017         BENICE LABOR         100155700         Boinses Learnes Information Technology         95.9633           11/0207         NV000081123         9037         1182017         BENICE LABOR         100155700         Compare Signification Compare Signification Technology         95.9633           11/0207         NV000081123         9037         1182017         BENICYLE LABOR         100155100         Compare Signification Compare Signification Compare Signification Compare Signi		12/21/2016	INV0000080848	90163	12/28/2016	HPE SFP + TRANSCEIVER MODULE	10-015-53100	Computer Supplies/Non-CapInformation T	\$1,102.00
1218201     1000000894     90.3     11/2017     STRVECLADOR     10015-570     Petersional Free-Information Technology     95550       1200201     1000000894     60.13     11/2017     SERVECLADOR     10015-570     Boinstain Ere-Information Technology     95350       128201     4313     0013     11/2017     SERVECLADOR     19015-570     Boinstain Ere-Information Technology     95350       128201     4313     0013     11/2017     SERVETECATOR'S YEAKS 128/16-124/19     10015-5700     Boinstain Ere-Information Technology     95360       11/2017     10000081214     0033     11/8207     SERVETECATOR'S YEAKS 128/16-124/19     10015-5700     Boinstain Ere-Information Technology     95360       11/2017     1000008120     0037     11/8207     SERVETECATOR'S YEAKS 127/16-128/19     10015-5700     Compare Supplies/Non-Cap. Information     51360       11/2017     1000008120     0037     11/8207     SERVETECATOR'S YEAKS 127/16-128/19     10015-5700     Compare Supplies/Non-Cap. Information     51360       11/2017     1000008120     0037     11/8207     SERVETECATOR'S YEAKS 127/16-128/19     10015-5700     Compare Supplies/Non-Cap. Information     51360       11/2017     1000008120     00375     11/8207     SERVETECATOR'S YEAKS 128/16-128/19     Compare Supplies/Non-Cap. Information     513		12/9/2016	INV0000080718	90226	1/4/2017	1 YEAR BARRACUDA ENERGIZE UPDATES	10-015-53000	Computer Maintenance-Information Technol	\$1,998.00
1210201         10000008940         9033         111207         SERVCE LADOK         1015 5700         Poinsional Pees Information Technology         582,082,7           1277010         4580         9013         111207         SELCERTIFICATION -3 YEARS 124/61 (21/01)         10015 5270         Boiness License-Information Technology         4530,0           1270201         4580         9013         111207         SELCERTIFICATION -3 YEARS 124/61 (21/01)         Boiness License-Information Technology         4530,0           1270201         4580         9013         111207         SELCERTIFICATION -3 YEARS 127/16 (22/01)         Boiness License-Information Technology         4530,0           1102071         NV00008124         9033         118207         FREVICE LADOR         10015 5300         Comparer Mainessace Information Technology         4540,0           11002071         NV00008123         9837         118207         FREVICE LADOR         10015 5300         Comparer Mainessace Information Technology         542,900           11002071         NV00008123         9837         118207         FREVICE LADOR         10015 5300         Comparer Mainessace Information Technology         542,940,25           270704         101021016         2243         12192016         EMPLOYEE INSET FUNDING DECEMBER 2016         10015 530         Comparer Mainesa		12/4/2016	INV0000080701	90226	1/4/2017	SERVICE LABOR	10-015-57100	Professional Fees-Information Technology	\$8,653.75
127:0216         45800         9313         1/1/2017         SSLCURTIFICATION - 3 YLARS 12/4/6 12/4/9         10.015.5270         Busines Leenes-Information Technology         54350           128/2016         45813         9313         1/11/2017         SSLCURTIFICATION - 3 YLARS 12/4/6 12/4/9         10.015.5270         Busines Leenes-Information Technology         54350           1/10/017         NV0000081124         9333         1/18/2017         SIEVICE LA00         10.015.510         Professional Fess-Information Technology         57360           1/16/2017         NV0000081124         9335         1/18/2017         IPUXCID ALOR         STARCIDA - 1 YEAR INSTANT REPLACEMENT         10.015.5100         Computer Maintenance-Information Technology         543900           1/16/2017         NV0000081120         9335         1/18/2017         PARACIDA - 1 YEAR INSTANT REPLACEMENT         10.015.5100         Computer Maintenance-Information Technology         543900           1/16/2017         NV000008120         9335         1/18/2017         PARACIDA - 1 YEAR INSTANT REPLACEMENT         10.015.5100         Computer Maintenance-Information Technology         544940.25           1/16/2017         NV000008120         9335         1/18/2017         PARACIDA - 1 YEAR INSTANT REPLACEMENT         10.015.5100         Computer Maintenance-Information Technology         544.940.25 <tr< td=""><td></td><td>12/18/2016</td><td>INV0000080941</td><td>90313</td><td>1/11/2017</td><td>SERVICE LABOR</td><td>10-015-57100</td><td>Professional Fees-Information Technology</td><td>\$9,545.00</td></tr<>		12/18/2016	INV0000080941	90313	1/11/2017	SERVICE LABOR	10-015-57100	Professional Fees-Information Technology	\$9,545.00
128/2016         45813         9013         1/1/2017         SSL CERTIFICATION - 3 YEARS 12/8/16-12/019         10-015-52700         Business License-Information Technology         4545.0           12/07.016         45901         90133         1/1/2017         SSL CERTIFICATION - 3 YEARS 12/8/16-12/019         10-015-52700         Business License-Information Technology         5545.0           11/02017         INV000081123         9037         1/18/2017         HP DUAL PORT60G6B         10-015-53100         Computer Supplica-Non-Cup-Information Technology         544.980.0           11/02017         INV000081123         9037         1/18/2017         HP DUAL PORT60G6B         10-015-53100         Computer Supplica-Non-Cup-Information Technology         544.980.25           11/02017         INV000081123         9037         1/18/2017         POLAL PORT60G6B         10-005-53100         Computer Supplica-Non-Cup-Information Technology         544.940.25           Verture         Verture         Verture         Verture         Verture         541.940.25         541.940.25           Verture         Verture         Verture         Verture         Verture         10005.1510         Totale ScrUPTIONS         542.940.25           Verture         Verture         Verture         Verture         Verture         542.940.25         542.940.25 <td></td> <td>12/10/2016</td> <td>INV0000080940</td> <td>90313</td> <td>1/11/2017</td> <td>SERVICE LABOR</td> <td>10-015-57100</td> <td>Professional Fees-Information Technology</td> <td>\$8,768.75</td>		12/10/2016	INV0000080940	90313	1/11/2017	SERVICE LABOR	10-015-57100	Professional Fees-Information Technology	\$8,768.75
127,2016         4501         70,11         2017         SLC ERTIFICATION - 3 YEARS 127/16-128/19         10-015-5270         Business Lacense-Information Technology         55350           1/10.2017         NV000008120         90,87         1/18.2017         SEXVEE LADOR         10-015-5270         Decissional Pee-Information Technology         55360           1/10.2017         NV000081123         90,87         1/18.2017         BARACUDA - 1 YEAR INSTAYT REPLACEMENT         10-015-5300         Compare Supplex Non-Cap-Information Technology         58350           1/10.2017         NV000081220         90,87         1/18.2017         BARACUDA - 1 YEAR INSTAYT REPLACEMENT         10-015-5300         Compare Supplex Non-Cap-Information Technology         58450           1/10.2017         NV000081220         90,87         1/18.2017         BARACUDA - 1 YEAR INSTAYT REPLACEMENT         10-005-5300         Compare Supplex Non-Cap-Information Technology         58450           1/10.2017         NV000081220         90,87         1/18.2017         BARACUDA - 1 YEAR INSTAYT REPLACEMENT         10-005-5300         Endels Swing-BS-BS         582.72.73.1           2/10.2016         0/11.2116         244         12/19.2016         EMPLOYEE HSA ET FUNDING DECEMBER 2016 INITIAL IN         10-00,75170         Health Swing-BS-BS         59.70.25           1/12.010         0/11.2116		12/7/2016	45800	90313	1/11/2017	SSL CERTIFICATION - 3 YEARS 12/4/16-12/4/19	10-015-52700	Business Licenses-Information Technology	\$435.00
1/12017         NV0000081070         9037         1/18/2017         SERVICE LABOR         10-015-57100         Professional Pecs-Information Technology         57.963.7           1/16/2017         NV0000081134         90387         1/18/2017         IPDUALPORTEGG         10-015-5300         Compared SuppliceNon-Cap-Information Technology         53.963.7           1/16/2017         NV0000081123         90387         1/18/2017         PORSSY DUP LOFIBER         10-015-5300         Compared SuppliceNon-Cap-Information Technology         53.963.7           PUTU HEALTH BANK         12/19/2016         0PT121916         2343         12/19/2016         EMPLOYEE HSA ET FUNDING DECEMBER 2016         10-00-21595         PR-Health Saving-BS-BS         57.233.1           12/19/2016         0PT12116         2343         12/19/2016         EMPLOYEE HSA ET FUNDING DECEMBER 2016/INTLAL FU         10-00-21595         PR-Health Saving-BS-BS         57.233.1           12/19/2016         0PT12116         2343         12/19/2016         EMPLOYEE HSA ET FUNDING DECEMBER 2016/INTLAL FU         10-00-21595         PR-Health Saving-BS-BS         57.233.1           12/19/2016         0PT12116         2343         12/19/2016         EMPLOYEE HSA ET FUNDING DECEMBER 2016/INTLAL FU         10-00-21595         PR-Health Saving-BS-BS         57.075.3           13/12/10         0PT12116		12/8/2016	45813	90313	1/11/2017	SSL CERTIFICATION - 3 YEARS 12/8/16-12/10/19	10-015-52700	Business Licenses-Information Technology	\$435.00
1/162017         INV0000081214         9037 90387         1/182017         HP DUAL PORTSOGGB         10-015-53100         Computer Supplies/Non-Cap-Information Technoi (10-015-53100         Computer Supplies/Non-Cap-Information Technoi (10-015-53100         Computer Supplies/Non-Cap-Information Technoi (10-000-21950         PR-Health Saving-BS-BS         54.990.25           PPTUM HEALTH BANK         0PT121916         2343         12/19/2016         EMPLOYEE HSA ET FUNDING DECEMBER 2016         10-000-21950         PR-Health Saving-BS-BS         57.233.1           12/19/2016         0PT121916         2343         12/19/2016         EMPLOYEE HSA ET FUNDING DECEMBER 2016         10-000-21950         PR-Health Saving-BS-BS         57.233.1           12/19/2016         0PT122116         2345         12/12/016         EMPLOYEE HSA ET FUNDING DECEMBER 2016-INITIAL FUT         10-000-21950         PR-Health Saving-BS-BS         57.233.1           12/19/2016         0PT122116         2345         12/12/016         EMPLOYEE HSA ET FUNDING DECEMBER 2016-INITIAL FUT         10-000-21950         PR-Health Saving-BS-BS         57.023.1           12/19/2016         0PT12216         2345         12/12/016         EMPLOYEE HSA ET FUNDING DECEMBER 2016-INITIAL FUT         10-0007.51700         Health Saving-BS-BS         57.024.8           1/18/2017         0PT12216         2340         12/10/016         EMPLOYEE HSA ET		12/7/2016	45801	90313	1/11/2017	SSL CERTIFICATION - 3 YEARS 12/7/16-12/8/19	10-015-52700	Business Licenses-Information Technology	\$435.00
1/10/2017         INV0000081133         09/37 90/37         1/18/2017         BARRACUDA - 1 YEAR INSTANT REPLACEMENT POASSY DUP LCFIBER         10-015-5300         Computer Maintenance-Information Technol Un015-5310         Computer Maintenance-Information Technol S14900           PTUM HEALTH BANK         12/19/2016         OPT12916         2343         12/19/2016         EMPLOYEE ISA ET FUNDING DECEMBER 2016         10-005-21595         PR-Health Swinge-BS-BS         \$7.23.1           12/19/2016         OPT12916         2343         12/19/2016         EMPLOYEE ISA ET FUNDING DECEMBER 2016         10-000-21595         PR-Health Swinge-BS-BS         \$7.23.1           12/19/2016         OPT12916         2343         12/19/2016         EMPLOYEE ISA ET FUNDING DECEMBER 2016-INITIAL FUI         10-000-21595         PR-Health Swinge-BS-BS         \$7.23.1           12/19/2016         OPT12916         2345         12/21/2016         EMPLOYEE ISA ET FUNDING DECEMBER 2016-INITIAL FUI         10-000-21595         PR-Health Swinge-BS-BS         \$7.23.1           11/18/2017         OPT12216         2350         12/21/2016         EMPLOYEE ISA ET FUNDING DECEMBER 2016-INITIAL FUI         10-000-5159         PR-Health Swinge-BS BS         \$7.20.48           11/18/2017         OPT12216         2502         12/20/201         EMPLOYEE ISA ET FUNDING DECEMBER 2016-INITIAL FUI         10-000-5159         PR-Health Swinge-B		1/1/2017	INV0000081070	90387	1/18/2017	SERVICE LABOR	10-015-57100	Professional Fees-Information Technology	\$7,963.75
1/16207         NV000081220         9037         1/182017         POASSY DUP LOFIBER         10-015-53100         Computer SuppliceNon-Cap-Information T         43200           DPTUM HEALTH BANK         12/192016         0PT121916         2343         12/192016         EMPLOYEE HSA ET FUNDING DECEMBER 2016         10-007-21595         PR-Health Savings-BS-BS         \$7.233.1           12/192016         0PT121916         2343         12/192016         EMPLOYEE HSA ET FUNDING DECEMBER 2016-INITIAL FUI         10-007-51700         Health Savings-BS-BS         \$7.233.1           12/192016         0PT122116         2345         12/21/2016         EMPLOYEE HSA ET FUNDING DECEMBER 2016-INITIAL FUI         10-007-51700         Health Savings-BS-BS         \$7.63.177.5           12/13/2016         0PT12216         2350         12/3/2016         EMPLOYEE HSA ET FUNDING DECEMBER 2016-INITIAL FUI         10-007-51700         Health Savings-BS-BS         \$7.024.8           1/18/2017         0PT12216         2350         12/3/2016         EMPLOYEE HSA ET FUNDING DECEMBER 2016-INITIAL FUI         10-007-51700         Health Savings-BS-BS         \$7.024.8           1/18/2017         0PT12216         2350         12/3/2016         EMPLOYEE HSA ET FUNDING JANUARY 2017         10-007-5100         Health Savings-BS-BS         \$7.024.8           1/18/2017         0PT12817		1/16/2017	INV0000081214	90387	1/18/2017	HP DUAL PORT600GB	10-015-53100	Computer Supplies/Non-CapInformation T	\$1,488.00
DPTUM HEALTH BANK         12/19/2016         OPTI21916         2343         12/19/2016         EMPLOYEE HSA ET FUNDING DECEMBER 2016         10/00/21595         PR-Health Savings-BS-BS         57/233.1           12/19/2016         OPTI21916         2344         12/19/2016         EMPLOYEE HSA ET FUNDING DECEMBER 2016-INITIAL FUI         10/00/21595         PR-Health Savings-BS-BS         57/233.1           12/19/2016         OPTI22116         2345         12/21/2016         EMPLOYEE HSA ET FUNDING DECEMBER 2016-INITIAL FUI         10/00/21595         PR-Health Savings-BS-BS         58/26.2           12/3/2016         OPTI2216         2350         12/3/2016         EMPLOYEE HSA ET FUNDING DECEMBER 2016-INITIAL FUI         10/00/21595         PR-Health Savings-BS-BS         57/2048           1/3/2017         OPTI2216         2502         1/3/2017         EMPLOYEE HSA ET FUNDING DECEMBER 2016         10/00/21595         PR-Health Savings-BS-BS         57/2048           1/3/2017         OPTI2216         2502         1/3/2017         EMPLOYEE HSA ET FUNDING DECEMBER 2016         10/00/21595         PR-Health Savings-BS-BS         57/2048           1/2/2016         0408-248025         CREDIT/0408-247987         10/010-59005         Vehicle-Parts-Fleet         (58.5           12/12/2016         0408-247778         CREDIT/0408-242876         10/010-59005		1/10/2017	INV0000081133	90387	1/18/2017	BARRACUDA - 1 YEAR INSTANT REPLACEMENT	10-015-53000	Computer Maintenance-Information Technol	\$429.00
PPTUM HEALTH BANK         1219/2010         OPT121916         23.43         1219/2016         EMPLOYEE HSA ET FUNDING DECEMBER 2016         10-000-2159         PR-Health Savings-BS-BS         57.23.11           1219/2016         OPT121916         23.44         1219/2016         EMPLOYEE HSA ET FUNDING DECEMBER 2016-INITIAL FUI         10-000-2159         PR-Health Savings-BS-BS         557.65           1219/2016         OPT12216         23.50         1231/2016         EMPLOYEE HSA ET FUNDING DECEMBER 2016-INITIAL FUI         10-007.5700         Health & Denial-EMS         587.65           1219/2016         OPT12216         23.50         1231/2016         EMPLOYEE HSA ET FUNDING DECEMBER 2016-INITIAL FUI         10-007.5700         Health & Denial-EMS         587.65           1/3/2017         OPT122816         2502         1/3/2017         EMPLOYEE HSA ET FUNDING DECEMBER 2016         10-00-5700         Health & Denial-EMS         587.65           1/3/2017         OPT12816         2502         1/3/2017         EMPLOYEE HSA ET FUNDING DECEMBER 2016         10-00-5700         Health & Savings-BS-BS         57.02.58           1/3/2017         OPT11817         2501         1/3/2017         EMPLOYEE HSA ET FUNDING DECEMBER 2016         10-00-5700         Health & Savings-BS-BS         57.02.58           1/12/2016         OPT1281         2502 <t< td=""><td></td><td>1/16/2017</td><td>INV0000081220</td><td>90387</td><td>1/18/2017</td><td>FOASSY DUP LC/FIBER</td><td>10-015-53100</td><td>Computer Supplies/Non-CapInformation T</td><td>\$439.00</td></t<>		1/16/2017	INV0000081220	90387	1/18/2017	FOASSY DUP LC/FIBER	10-015-53100	Computer Supplies/Non-CapInformation T	\$439.00
1219206       0PT1219168       234       1219206       EMPLOYEE HSA ET FUNDING DECEMBER 2016-INITIAL FUI       10-007-2195       P/R-Halth Saving-88-85       \$57.6         12/19206       0PT12216       2345       1221/2016       EMPLOYEE HSA ET FUNDING DECEMBER 2016-INITIAL FUI       10-007-51700       Health & Denal-EMS       \$58.75         1231206       0PT12216       2350       12312016       EMPLOYEE HSA ET FUNDING DECEMBER 2016-INITIAL FUI       10-007-51700       Health & Denal-EMS       \$562.55         13/2017       0PT12216       2500       1/32017       EMPLOYEE HSA ET FUNDING DECEMBER 2016       10-000-21959       P/R-Health Saving-85-BS       \$7,107.55         11/2017       0PT12816       2502       1/32017       EMPLOYEE HSA ET FUNDING DECEMBER 2016       10-000-21959       P/R-Health Saving-85-BS       \$7,024.85         VEREILLY AUTO PARTS       1/12017       0PT12816       2502       I/202017       EMPLOYEE HSA ET FUNDING DECEMBER 2016       10-00-59050       Vehicle-Parts-Fleet       \$22,173.16         VEREILLY AUTO PARTS       1/2132016       0PT12816       2502       CREDIT/0408-247987       10-010-59050       Vehicle-Parts-Fleet       \$252.07         12/122016       0408-247782       CREDIT/0408-242766       10-010-59050       Vehicle-Parts-Fleet       \$313.3         12/122							Totals for OP	PTIMUM COMPUTER SOLUTIONS, INC.:	\$44,940.25
12/19/2016         OPT122116         24.0         CREPT         CONCENT         10.007-51700         Health & Dental-EMS         5187.5           12/31/2016         OPT12216         2350         12/31/2016         EMPLOYEE HSA ET FUNDING DECEMBER 2016 - INITIAL FUN         10.007-51700         Health & Dental-EMS         5562.5           1/3/2017         OPT122816         2300         1/3/2017         EMPLOYEE HSA ET FUNDING DECEMBER 2016 - INITIAL FUN         10.007-51700         Health & Dental-EMS         5562.5           1/3/2017         OPT122816         2300         1/3/2017         EMPLOYEE HSA ET FUNDING DECEMBER 2016 - INITIAL FUN         10.007-51700         Health & Dental-EMS         557.024.8           1/18/2017         OPT011817         2501         1/2/2017         EMPLOYEE HSA ET FUNDING DECEMBER 2016 - INITIAL FUN         10.007-51700         Health & Dental-EMS         57.024.8           0/18/2017         OPT011817         2501         1/2/2017         EMPLOYEE HSA ET FUNDING DECEMBER 2016 - INITIAL FUN         10.007-5170         Health & Dental-EMS         57.024.8           0/18/2017         OPT011817         2501         1/2/2016         Holes-47786         10.010-5900         Vehicle-Parts-Fleet         661.7           12/12/2016         Holes-47778         CREDIT/408-247987         10.010-5900         Vehicle-Parts-Fle	OPTUM HEALTH BANK	12/19/2016	OPT121916	2343	12/19/2016	EMPLOYEE HSA ET FUNDING DECEMBER 2016	10-000-21595	P/R-Health Savings-BS-BS	\$7,233.11
1231/2010         OPT121216         2350         1/32107         EMPLOYEE HSA ET FUNDING DECEMB 2016 - INITIAL FUN         I0-007-5170         Heldh & Dental-EMS         5562-5           1/32017         OPT122816         2502         1/32017         EMPLOYEE HSA ET FUNDING DECEMBE 2016         10-000-2155         P/R-Health Savings-BS-BS         57.107.5           1/182017         OPT011817         2501         1/202017         EMPLOYEE HSA ET FUNDING JANUARY 2017         10-000-2155         P/R-Health Savings-BS-BS         57.024.8           DYREILLY AUTO PARTS         0408-248025         CREDIT/0408-247987         10-010-59005         Vehicle-Parts-Fleet         682.5           12/12/2016         0408-24778         CREDIT/0408-242876         10-010-59005         Vehicle-Parts-Fleet         688.8		12/19/2016	OPT121916B	2344	12/19/2016	EMPLOYEE HSA ET FUNDING DECEMBER 2016-INITIAL FU?	10-000-21595	P/R-Health Savings-BS-BS	\$57.69
1/3/2017         OPT122816         2000 2001         1/3/2017         EMPLOYEE HSA ET FUNDING DECEMBER 2016         10-000-2159         P/R-Health Savings-BS-BS         \$7,107.5           1/18/2017         OPT011817         2501         1/20/2017         EMPLOYEE HSA ET FUNDING DECEMBER 2016         10-000-21595         P/R-Health Savings-BS-BS         \$7,024.8           VIRELLY AUTO PARTS         12/13/2016         0408-248025         CREDIT/0408-247987         10-010-5900         Vehicle-Parts-Fleet         \$68.00           12/12/2016         0408-247778         CREDIT/0408-242876         10-010-5900         Vehicle-Parts-Fleet         \$68.00           12/12/2016         0408-247780         CREDIT/0408-242876         10-010-5900         Vehicle-Parts-Fleet         \$68.00           12/12/2016         0408-24951         S9162         12/28/2016         VEHICLE PARTS         10-010-5900         Vehicle-Parts-Fleet         \$515.2 <td></td> <td>12/19/2016</td> <td>OPT122116</td> <td>2345</td> <td>12/21/2016</td> <td>EMPLOYEE HSA ET FUNDING DECEMBER 2016-INITIAL FU?</td> <td>10-007-51700</td> <td>Health &amp; Dental-EMS</td> <td>\$187.50</td>		12/19/2016	OPT122116	2345	12/21/2016	EMPLOYEE HSA ET FUNDING DECEMBER 2016-INITIAL FU?	10-007-51700	Health & Dental-EMS	\$187.50
1/18/2017         OPT011817         2501         1/20/2017         EMPLOYEE HSA ET FUNDING JANUARY 2017         10-000-2159         P/R-Health Savings-BS-BS         57.024.8           DYREILLY AUTO PARTS         2/13/2016         0408-248025         CREDIT/0408-247987         10-010-59050         Vehicle-Parts-Fleet         (561.7)           12/12/2016         0408-247778         CREDIT/0408-242876         10-010-59050         Vehicle-Parts-Fleet         (581.5)           12/12/2016         0408-247780         CREDIT/0408-242876         10-010-59050         Vehicle-Parts-Fleet         (518.5)           12/12/2016         0408-247987         CREDIT/0408-242876         10-010-59050         Vehicle-Parts-Fleet         (518.5)           12/16/2016         0408-249552         CREDIT/0408-242876         10-010-59050         Vehicle-Parts-Fleet         (518.5)           12/16/2016         0408-249552         CREDIT/0408-242876		12/31/2016	OPT121216	2350	12/31/2016	EMPLOYEE HSA ET FUNDING DECEMB 2016 - INITIAL FUNI	10-007-51700	Health & Dental-EMS	\$562.50
DREILLY AUTO PARTS         12/13/2016         0408-248025         CREDIT/0408-247987         10-010-5900         Vehicle-Parts-Fleet         (\$61.7)           12/12/2016         0408-247778         CREDIT/0408-247987         10-010-5900         Vehicle-Parts-Fleet         (\$61.7)           12/12/2016         0408-247778         CREDIT/0408-242876         10-010-5900         Vehicle-Parts-Fleet         (\$18.5)           12/12/2016         0408-249752         CREDIT/0408-242876         10-010-5900         Vehicle-Parts-Fleet         (\$18.5)           12/12/2016         0408-249752         CREDIT/0408-242876         10-010-5900         Vehicle-Parts-Fleet         (\$18.5)           12/12/2016         0408-249552         CREDIT/0408-242876         10-010-5900         Vehicle-Parts-Fleet         (\$18.5)           12/12/2016         0408-24551         89883         12/14/2016         VEHICLE PARTS         10-010-5900         Vehicle-Parts-Fleet         (\$18.5)           12/12/2016         0408-24551         89883         12/14/2016         VEHICLE PARTS         10-010-5900         Vehicle-Parts-Fleet         (\$15.5)           12/12/2016         0408-24551         89883         12/14/2016         VEHICLE PARTS         10-010-59000         Vehicle-Parts-Fleet         \$15.52           12/12/2016         <		1/3/2017	OPT122816	2502	1/3/2017	EMPLOYEE HSA ET FUNDING DECEMBER 2016	10-000-21595	P/R-Health Savings-BS-BS	\$7,107.55
DREILLY AUTO PARTS       12/13/2016       0408-248025       CREDIT/0408-247987       10-010-59050       Vehicle-Parts-Fleet       (561.7)         12/12/2016       0408-247778       CREDIT/0408-231638       10-010-59050       Vehicle-Parts-Fleet       (582.5)         12/12/2016       0408-247782       CREDIT/0408-242876       10-010-59050       Vehicle-Parts-Fleet       (581.5)         12/12/2016       0408-247782       CREDIT/0408-242876       10-010-59050       Vehicle-Parts-Fleet       (581.5)         12/12/2016       0408-247780       CREDIT/0408-242876       10-010-59050       Vehicle-Parts-Fleet       (581.5)         12/12/2016       0408-24551       89883       12/14/2016       VEHICLE PARTS       10-010-59050       Vehicle-Parts-Fleet       (586.0)         12/12/2016       0408-24551       89883       12/14/2016       VEHICLE PARTS       10-010-59050       Vehicle-Parts-Fleet       (586.0)         12/13/2016       0408-24758       12/12/2016       90162       12/28/2016       VEHICLE PARTS       10-010-59050       Vehicle-Parts-Fleet       (58.6)         12/12/2016       0408-24758       11/22/017       VEHICLE PARTS       10-010-59050       Vehicle-Parts-Fleet       (58.6)         12/13/2016       0408-247587       90162       12/28/2016 <td></td> <td>1/18/2017</td> <td>OPT011817</td> <td>2501</td> <td>1/20/2017</td> <td>EMPLOYEE HSA ET FUNDING JANUARY 2017</td> <td>10-000-21595</td> <td>P/R-Health Savings-BS-BS</td> <td>\$7,024.81</td>		1/18/2017	OPT011817	2501	1/20/2017	EMPLOYEE HSA ET FUNDING JANUARY 2017	10-000-21595	P/R-Health Savings-BS-BS	\$7,024.81
1212/2016       0408-247778       CREDIT/0408-231638       10-010-59050       Vehicle-Parts-Fleet       (\$25.0         1212/2016       0408-247782       CREDIT/0408-231638       10-010-59050       Vehicle-Parts-Fleet       (\$18.5         1212/2016       0408-247782       CREDIT/0408-242876       10-010-59050       Vehicle-Parts-Fleet       (\$18.5         1212/2016       0408-247780       CREDIT/0408-242876       10-010-59050       Vehicle-Parts-Fleet       (\$18.5         1212/2016       0408-24551       89883       12/14/2016       VEHICLE PARTS       10-010-59050       Vehicle-Parts-Fleet       (\$18.5         1212/2016       0408-24551       89883       12/14/2016       VEHICLE PARTS       10-010-59050       Vehicle-Parts-Fleet       \$15.6         1212/2016       0408-24758       1/12/2017       VEHICLE PARTS       10-010-59050       Vehicle-Parts-Fleet       \$15.7         1212/2016       0408-247987       90162       12/28/2016       VEHICLE PARTS       10-010-59050       Vehicle-Parts-Fleet       \$15.7         1212/2016       0408-247987       90162       12/28/2016       VEHICLE PARTS       10-010-59050       Vehicle-Parts-Fleet       \$15.7         121/12/2016       0408-247987       90162       12/28/2016       VEHICLE PARTS								Totals for OPTUM HEALTH BANK:	\$22,173.16
12/12/2016       0408-247782       CREDIT/0408-242876       10-010-59050       Vehicle-Parts-Fleet       (\$18.5)         12/12/2016       0408-247780       CREDIT/0408-242876       10-010-59050       Vehicle-Parts-Fleet       (\$13.1)         12/16/2016       0408-249552       CREDIT/0408-242876       10-010-59050       Vehicle-Parts-Fleet       (\$68.0)         12/16/2016       0408-24551       89883       12/14/2016       VEHICLE PARTS       10-010-59050       Vehicle-Parts-Fleet       \$15.69         12/13/2016       0408-24758       11/12/2017       VEHICLE PARTS       10-010-59050       Vehicle-Parts-Fleet       \$15.72         12/13/2016       0408-24758       11/12/2017       VEHICLE PARTS       10-010-59050       Vehicle-Parts-Fleet       \$15.72         12/13/2016       0408-247987       90162       12/28/2016       VEHICLE PARTS       10-010-59050       Vehicle-Parts-Fleet       \$15.72         12/13/2016       0408-247987       90162       12/28/2016       VEHICLE PARTS       10-010-59050       Vehicle-Parts-Fleet       \$57.42         12/13/2016       0408-247987       90312       1/12/017       VEHICLE PARTS       10-010-59050       Vehicle-Parts-Fleet       \$57.42         12/14/2016       0408-23317       90312       1/12/017	O'REILLY AUTO PARTS	12/13/2016	0408-248025			CREDIT/0408-247987	10-010-59050	Vehicle-Parts-Fleet	(\$61.74
12/12/20160408-24778010-010-59050Vehicle-Parts-Fleet(\$13.112/16/20160408-249552CREDIT/0408-24798710-010-59050Vehicle-Parts-Fleet(\$68.012/16/20160408-2455118988312/14/2016VEHICLE PARTS10-010-59050Vehicle-Parts-Fleet\$15.612/13/20160408-2475889016212/28/2016VEHICLE PARTS10-010-59050Vehicle-Parts-Fleet\$15.712/13/20160408-247581/12/2017VEHICLE PARTS10-010-59050Vehicle-Parts-Fleet\$15.712/13/20160408-2479879016212/28/2016VEHICLE PARTS10-010-59050Vehicle-Parts-Fleet\$15.712/13/20160408-2479879016212/28/2016VEHICLE PARTS10-010-59050Vehicle-Parts-Fleet\$57.412/13/20160408-247987903121/1/2017VEHICLE PARTS10-010-59050Vehicle-Parts-Fleet\$22.812/14/20160408-2486961/1/2017VEHICLE PARTS10-010-59050Vehicle-Parts-Fleet\$22.812/14/20160408-2486961/1/2017VEHICLE PARTS10-010-59050Vehicle-Parts-Fleet\$22.812/14/20160408-2486961/1/2017VEHICLE PARTS10-010-59050Vehicle-Parts-Fleet\$22.812/14/20160408-2486961/1/2017VEHICLE PARTS10-010-59050Vehicle-Parts-Fleet\$28.512/14/20160408-2486961/1/2017VEHICLE PARTS10-010-59050Vehicle-Parts-Fleet\$28.512/14/20160408-2486961/1/2017 <td></td> <td>12/12/2016</td> <td>0408-247778</td> <td></td> <td></td> <td>CREDIT/0408-231638</td> <td>10-010-59050</td> <td>Vehicle-Parts-Fleet</td> <td>(\$25.00</td>		12/12/2016	0408-247778			CREDIT/0408-231638	10-010-59050	Vehicle-Parts-Fleet	(\$25.00
12/16/2016       0408-249552       CREDIT/0408-247987       10-010-59050       Vehicle-Parts-Fleet       (\$68.0         12/6/2016       0408-245511       89883       12/14/2016       VEHICLE PARTS       10-010-59050       Vehicle-Parts-Fleet       \$15.6         12/13/2016       0408-247587       0408-247987       10-010-59050       Vehicle-Parts-Fleet       \$15.7         12/13/2016       0408-247588       1/12/2017       VEHICLE PARTS       10-010-59050       Vehicle-Parts-Fleet       \$15.7         12/13/2016       0408-247987       90162       12/28/2016       VEHICLE PARTS       10-010-59050       Vehicle-Parts-Fleet       \$15.7         12/13/2016       0408-247987       90162       12/28/2016       VEHICLE PARTS       10-010-59050       Vehicle-Parts-Fleet       \$57.4         12/13/2016       0408-23317       90312       1/1/2017       VEHICLE PARTS       10-010-59050       Vehicle-Parts-Fleet       \$228.5         12/14/2016       0408-248696       1/14/2017       VEHICLE PARTS       10-010-59050       Vehicle-Parts-Fleet       \$228.5         12/14/2016       0408-248696       1/14/2017       VEHICLE PARTS       10-010-59050       Vehicle-Parts-Fleet       \$28.5         12/14/2016       0408-248696       1/14/2017       VEHICLE		12/12/2016	0408-247782			CREDIT/0408-242876	10-010-59050	Vehicle-Parts-Fleet	(\$18.59
12/6/2016       0408-245511       89883       12/14/2016       VEHICLE PARTS       10-010-59050       Vehicle-Parts-Fleet       \$15.69         12/13/2016       0408-248116       90162       12/28/2016       VEHICLE PARTS       10-010-59050       Vehicle-Parts-Fleet       \$15.72         12/12/2016       0408-247558       1/12/2017       VEHICLE PARTS       10-010-59050       Vehicle-Parts-Fleet       \$15.72         12/13/2016       0408-247987       90162       12/28/2016       VEHICLE PARTS       10-010-59050       Vehicle-Parts-Fleet       \$574.4         12/27/2016       0408-23317       90312       1/11/2017       VEHICLE PARTS       10-010-59050       Vehicle-Parts-Fleet       \$228.5         12/14/2016       0408-248696       1/14/2017       VEHICLE PARTS       10-010-59050       Vehicle-Parts-Fleet       \$228.5         12/14/2016       0408-248696       1/14/2017       VEHICLE PARTS       10-010-59050       Vehicle-Parts-Fleet       \$228.5         12/14/2016       0408-248696       1/14/2017       VEHICLE PARTS       10-010-59050       Vehicle-Parts-Fleet       \$258.5		12/12/2016	0408-247780			CREDIT/0408-242876	10-010-59050	Vehicle-Parts-Fleet	(\$13.18
12/13/2016       0408-248116       90162       12/28/2016       VEHICLE PARTS       10-010-59050       Vehicle-Parts-Fleet       \$155.2         12/12/2016       0408-24758       1/12/2017       VEHICLE PARTS       10-010-59050       Vehicle-Parts-Fleet       \$15.7         12/13/2016       0408-247987       90162       12/28/2016       VEHICLE PARTS       10-010-59050       Vehicle-Parts-Fleet       \$574.4         12/27/2016       0408-23317       90312       1/11/2017       VEHICLE PARTS       10-010-59050       Vehicle-Parts-Fleet       \$228.5         12/14/2016       0408-248696       1/14/2017       VEHICLE PARTS       10-010-59050       Vehicle-Parts-Fleet       \$228.5		12/16/2016	0408-249552			CREDIT/0408-247987	10-010-59050	Vehicle-Parts-Fleet	(\$68.03
12/13/2016       0408-248116       90162       12/28/2016       VEHICLE PARTS       10-010-59050       Vehicle-Parts-Fleet       \$15.2         12/12/2016       0408-24758       1/2/2017       VEHICLE PARTS       10-010-59050       Vehicle-Parts-Fleet       \$15.7         12/13/2016       0408-247987       90162       12/28/2016       VEHICLE PARTS       10-010-59050       Vehicle-Parts-Fleet       \$57.4         12/27/2016       0408-23317       90312       1/11/2017       VEHICLE PARTS       10-010-59050       Vehicle-Parts-Fleet       \$228.5         12/14/2016       0408-248696       1/14/2017       VEHICLE PARTS       10-010-59050       Vehicle-Parts-Fleet       \$228.5		12/6/2016	0408-245511	89883	12/14/2016	VEHICLE PARTS	10-010-59050	Vehicle-Parts-Fleet	\$156.98
12/12/2016       0408-247558       1/12/2017       VEHICLE PARTS       10-010-59050       Vehicle-Parts-Fleet       \$15.7         12/13/2016       0408-247987       90162       12/28/2016       VEHICLE PARTS       10-010-59050       Vehicle-Parts-Fleet       \$574.4         12/27/2016       0408-23317       90312       1/11/2017       VEHICLE PARTS       10-010-59050       Vehicle-Parts-Fleet       \$228.5         12/14/2016       0408-248696       1/14/2017       VEHICLE PARTS       10-010-59050       Vehicle-Parts-Fleet       \$25.9		12/13/2016	0408-248116		12/28/2016	VEHICLE PARTS	10-010-59050	Vehicle-Parts-Fleet	\$155.27
12/13/2016       0408-247987       90162       12/28/2016       VEHICLE PARTS       10-010-59050       Vehicle-Parts-Fleet       \$574.4         12/27/2016       0408-253317       90312       1/11/2017       VEHICLE PARTS       10-010-59050       Vehicle-Parts-Fleet       \$228.5         12/14/2016       0408-248696       1/14/2017       VEHICLE PARTS       10-010-59050       Vehicle-Parts-Fleet       \$55.9		12/12/2016	0408-247558		1/12/2017	VEHICLE PARTS	10-010-59050	Vehicle-Parts-Fleet	\$15.74
12/27/2016       0408-253317       90312       1/11/2017       VEHICLE PARTS       10-010-59050       Vehicle-Parts-Fleet       \$228.5         12/14/2016       0408-248696       1/14/2017       VEHICLE PARTS       10-010-59050       Vehicle-Parts-Fleet       \$65.9		12/13/2016	0408-247987	90162		VEHICLE PARTS	10-010-59050	Vehicle-Parts-Fleet	\$574.45
12/14/2016 0408-248696 1/14/2017 VEHICLE PARTS 10-010-59050 Vehicle-Parts-Fleet \$65.9		12/27/2016	0408-253317		1/11/2017	VEHICLE PARTS	10-010-59050	Vehicle-Parts-Fleet	\$228.59
									\$65.97
		1/11/2017	0408-259164		2/11/2017	VEHICLE PARTS	10-010-59050	Vehicle-Parts-Fleet	\$1,367.74

Vendor Name	Invoice Date	e Invoice No.	Payment No.	Payment Date	Invoice Description	Account No.	Account Description	Amount
							Totals for O'REILLY AUTO PARTS:	\$2,378.20
OVERSTREET, DAVID F	1/12/2017	OVE011217	90388	1/18/2017	TUITION REIMBURSEMENT - FALL 2016	10-025-58550	Tuition Reimbursement-Human	\$3,407.87
			,0500				Totals for OVERSTREET, DAVID F:	\$3,407.87
OWENS & MINOR	12/21/2016	2023567424	90227	1/4/2017	COVER PROBE CLEAR	10-008-53900	Disposable Medical Supplies-Mater	\$176.66
	12/21/2010	2020007121	90227	1, 1, 2017		10 000 55900	Totals for OWENS & MINOR:	\$176.66
P & W SERVICE CENTER	12/15/2016	58038	90315	1/11/2017	MONITOR 5 REPAIR PLUS CHIP	10-004-57200	Radio Repairs - Outsourced (Depot)-Radio	\$153.25
							Totals for P & W SERVICE CENTER:	\$153.25
PANORAMA, CITY OF	1/1/2017	1020159006 12/21/16	90228	1/4/2017	STATION 14 11/23/16 - 12/21/16	10-016-58800	Utilities-Facil	\$58.08
							Totals for PANORAMA, CITY OF:	\$58.08
PARENT, CARTER	1/18/2017	PAR011817	90376	1/18/2017	MONIES OWED TO EMPLOYEE	10-000-21400	Accrued Payroll-BS	\$56.79
TARENI, CARIER	1/10/2017	TAROTIOT	90376	1/10/2017	MONES OWED TO EMILETTE	10-000-21400	Totals for PARENT, CARTER:	\$56.79
PATRICK, CASEY	1/1/2017	PAT010517	90389	1/18/2017	ASSISSTANT MEDICAL DIRECTOR 12/1/16-12/31/16	10-009-57100	Professional Fees-OMD	\$5,280.00
							Totals for PATRICK, CASEY:	\$5,280.00
PAYOR LOGIC, INC.	12/8/2016	INV-4972	90164	12/28/2016	MONTHLY FEE/PAYMENT ADVISOR/ADDRESS CHECKER/II	10-011-52900	Collection Fees-Bill	\$4,329.00
							Totals for PAYOR LOGIC, INC .:	\$4,329.00
	1/11/2017	11200		0/11/2015		10.010.50555		¢125.00
PERFORMANCE TINTERS	1/11/2017	11308		2/11/2017	TINT - DODGE CAB & CHASSIS TRUCK	10-010-52755	Capital Purchase - Vehicles-Fleet Totals for PERFORMANCE TINTERS:	\$125.00 \$125.00
								¢120100
PERRY, BRYAN	1/3/2017	PER010317	90316	1/11/2017	TUITION REIMBURSEMENT	10-025-58550	Tuition Reimbursement-Human	\$5,000.00
							Totals for PERRY, BRYAN:	\$5,000.00
							TOTAIS IOF PERKET, DICTAIN.	\$5,000.00
PITNEY BOWES INC (POB 371896)postag	12/16/2016	04765611 12/16/16	90165	12/28/2016	ACCT #8000-9090-0476-5611 11/17/16 - 12/14/16	10-008-56900	Postage-Meter	\$1,510.00
	1/16/2017	04765611 01/16/17		2/12/2017	ACCT #8000-9090-0476-5611 12/19/16 - 01/12/17	10-008-56900	Postage-Meter	\$904.00
						Totals for PI	INEY BOWES INC (POB 371896)postage:	\$2,414.00
POSTMASTER	1/11/2017	78004001 01/11/17	90390	1/18/2017	REFILL BRM ACCOUNT	10-008-56900	Postage-Meter	\$300.00
							Totals for POSTMASTER:	\$300.00
PRE CHECK, INC.	12/31/2016	9188588	90391	1/18/2017	ACCT #1213 BACKGROUND CHECKS	10-025-57300	Recruit/Investigate-Human	\$438.90
							Totals for PRE CHECK, INC.:	\$438.90
PREMIERE GLOBAL SERVICES	12/5/2016	1754 12/2016 \$109.03	2316	12/14/2016	10/13/16 - 11/12/16	10-015-58310	Telephones-Service-Information Technology	\$109.03
	1/5/2017	1754 01/19 \$277.59	2400	1/19/2017	ACCT #8071370	10-015-58310	Telephones-Service-Information Technology	\$277.59
						То	otals for PREMIERE GLOBAL SERVICES:	\$386.62
PRESSLEY, SHAWN	1/3/2017	PRE010317	00217	1/11/2017	TUITION REIMBURSEMENT - FALL 2016	10-025-58550	Tuition Reimbursement-Human	\$3,759.80
FRESSLET, SHAWN	1/3/2017	r KL010517	90317	1/11/2017	FOLLOW REIVIDURSEMENT - FALL 2010	10-025-58550	runon Kennbursement-Human	\$5,759.80

Vendor Name	Invoice Date	Invoice No.	Payment No.	Payment Date	Invoice Description	Account No.	Account Description	Amount
							Totals for PRESSLEY, SHAWN:	\$3,759.80
PRESSWOOD, ASHLEY	12/6/2016	PRE1201616	89737	12/7/2016	MILEAGE REIMBURSEMENT EMS BREAKFAST 11/16/16	10-007-56200	Mileage Reimbursements-EMS	\$23.87
							Totals for PRESSWOOD, ASHLEY:	\$23.87
PWW	1/5/2017	6006 01/19 \$199.00	2401	1/19/2017	FACILITY CONTRACTING TOOL KIT/JARED	10-007-52600	Books/Materials-EMS	\$199.00
1	1/5/2017	0000 01/19 0199.00	2401	1/1//2017	TheLATT CONTRACTING TOOL KITSTIRED	10 007 52000	Totals for PWW:	\$199.00
								¢1)).00
READY REFRESH BY NESTLE	12/5/2016	1754 12/20/16 \$1.99	2317	12/14/2016	ACCT# 3712 STATION 41 10/11/16-11/10/16	10-008-57900	Station Supplies-Mater	\$1.99
	12/5/2016	1754 12/20/16 \$11.96	2318	12/14/2016	ACCT# 3332 STATION 30 10/17/16-11/16/16	10-008-57900	Station Supplies-Mater	\$11.96
	12/5/2016	1754 12/20/16 \$16.94	2319	12/14/2016	ACCT# 0192 STATION 14 10/11/16-11/10/16	10-008-57900	Station Supplies-Mater	\$16.94
	12/5/2016	1754 12/20/16 \$18.93	2320	12/15/2016	ACCT# 3399 STATION 31 10/09/16-11/08/16	10-008-57900	Station Supplies-Mater	\$18.93
	12/5/2016	1754 12/20/16 \$19.44	2321	12/14/2016	ACCT# 0924 STATION 11 10/11/16-11/10/16	10-008-57900	Station Supplies-Mater	\$19.44
	12/5/2016	1754 12/20/16 \$20.93	2322	12/14/2016	ACCT# 1062 STATION 10/11/16-11/10/16	10-008-57900	Station Supplies-Mater	\$20.93
	12/5/2016	1754 12/20/16 \$26.42	2323	12/14/2016	ACCT# 2599 STATION 23 10/13/16-11/12/16	10-008-57900	Station Supplies-Mater	\$26.42
	12/5/2016	1754 12/20/16 \$27.91	2324	12/14/2016	ACCT# 2532 STATION 22 10/11/16-11/10/16	10-008-57900	Station Supplies-Mater	\$27.91
	12/5/2016	1754 12/20/16 \$30.40	2325	12/14/2016	ACCT# 3597 STATION 32 10/11/16-11/10/16	10-008-57900	Station Supplies-Mater	\$30.40
	12/5/2016	1754 12/20/16 \$45.36	2326	12/14/2016	ACCT# 3738 STATION 42 10/11/16-11/10/16	10-008-57900	Station Supplies-Mater	\$45.36
	12/5/2016	1754 12/20/16 \$48.56	2327	12/14/2016	ACCT# 3654 STATION 33 10/11/16-11/10/16	10-008-57900	Station Supplies-Mater	\$48.56
	12/5/2016	1754 12/20/16 \$53.83	2328	12/14/2016	ACCT# 3670 STATION 34 10/11/16-11/10/16	10-008-57900	Station Supplies-Mater	\$53.83
	12/5/2016	1754 12/20/16 \$54.35	2329	12/14/2016	ACCT# 0957 MCHD 10/23/16-11/22/16	10-008-57900	Station Supplies-Mater	\$54.35
	12/5/2016	1754 12/20/16 \$74.77	2330	12/14/2016	ACCT# 3225 STATION 24 10/11/16-11/10/16	10-008-57900	Station Supplies-Mater	\$74.77
	12/5/2016	1754 12/2016 \$116.34	2331	12/14/2016	ACCT#028100681 STATION 30 11/25/16	10-016-58800	Utilities-Facil	\$116.34
	12/5/2016	1754 12/2016 \$123.37	2303	12/14/2016	ACCT# 052835057 STATION 40 11/11/16	10-016-58800	Utilities-Facil	\$123.37
	1/5/2017	1754 01/19 \$33.90	2402	1/19/2017	ACCT #3076 STATION 45	10-008-57900	Station Supplies-Mater	\$33.90
	1/5/2017	1754 01/19 \$27.91	2403	1/19/2017	ACCT #0916 STATION 10	10-008-57900	Station Supplies-Mater	\$27.91
	1/5/2017	1754 01/19 \$22.93	2404	1/19/2017	ACCT #3704 STATION 40	10-008-57900	Station Supplies-Mater	\$22.93
	1/5/2017	1754 01/19 \$64.81	2405	1/19/2017	ACCT #0965 STATION 12	10-008-57900	Station Supplies-Mater	\$64.81
	1/5/2017	1754 01/19 \$18.93	2406	1/19/2017	ACCT #3399 STATION 31	10-008-57900	Station Supplies-Mater	\$18.93
	1/5/2017	1754 01/19 \$26.92	2407	1/19/2017	ACCT #3076 STATION 45	10-008-57900	Station Supplies-Mater	\$26.92
	1/5/2017	1754 01/19 \$20.93	2408	1/19/2017	ACCT #1062 STATION 10	10-008-57900	Station Supplies-Mater	\$20.93
	1/5/2017	1754 01/19 \$30.40	2409	1/19/2017	ACCT #3738 STATION 42	10-008-57900	Station Supplies-Mater	\$30.40
	1/5/2017	1754 01/19 \$22.44	2410	1/19/2017	ACCT #3712 STATION 41	10-008-57900	Station Supplies-Mater	\$22.44
		1754 01/19 \$28.40	2411	1/19/2017	ACCT #0924 STATION 11	10-008-57900	Station Supplies-Mater	\$28.40
	1/5/2017	1754 01/19 \$14.95	2412	1/19/2017	ACCT #3597 STATION 32	10-008-57900	Station Supplies-Mater	\$14.95
	1/5/2017	1754 01/19 \$16.94	2413	1/19/2017	ACCT #0192 STATION 14	10-008-57900	Station Supplies-Mater	\$16.94
	1/5/2017	1754 01/19 \$74.77	2414	1/19/2017	ACCT #3225 STATION 24	10-008-57900	Station Supplies-Mater	\$74.77
	1/5/2017	1754 01/19 \$1.99	2415	1/19/2017	ACCT #3712 STATION 41	10-008-57900	Station Supplies-Mater	\$1.99
	1/5/2017	1754 01/19 \$24.42	2416	1/19/2017	ACCT #0916 STATION 10	10-008-57900	Station Supplies-Mater	\$24.42
	1/5/2017	1754 01/19 \$31.40	2417	1/19/2017	ACCT #1039 STATION 20	10-008-57900	Station Supplies-Mater	\$31.40
	1/5/2017	1754 01/19 \$33.40	2418	1/19/2017	ACCT #3670 STATION 34	10-008-57900	Station Supplies-Mater	\$33.40
	1/5/2017	1754 01/19 \$15.95	2419	1/19/2017	ACCT #2599 STATION 23	10-008-57900	Station Supplies-Mater	\$15.95
	1/5/2017	1754 01/19 \$50.34	2420	1/19/2017	ACCT #3332 STATION 30	10-008-57900	Station Supplies-Mater	\$50.34
	1/5/2017	1754 01/19 \$5.49	2421	1/19/2017	ACCT #0957 FLEET	10-008-57900	Station Supplies-Mater	\$5.49
	1/5/2017	1754 01/19 \$27.91	2422	1/19/2017	ACCT #2532 STATION 22	10-008-57900	Station Supplies-Mater	\$27.91
	1/5/2017	1754 01/19 \$22.93	2423	1/19/2017	ACCT #3704 STATION 40	10-008-57900	Station Supplies-Mater	\$22.93

Vendor Name	Invoice Date		Payment No.		Invoice Description	Account No.	Account Description	Amount
	1/5/2017	1754 01/19 \$22.93	2424	1/19/2017	ACCT #3704	10-008-57900	Station Supplies-Mater	\$22.93
							Totals for READY REFRESH BY NESTLE:	\$1,332.49
RELIANT ENERGY	12/5/2016	184002644547	89890	12/14/2016	STATION 41 10/28/16 - 11/30/16	10-016-58800	Utilities-Facil	\$9.16
	12/5/2016	1754 12/20/16 \$59.47	2333	12/14/2016	ACCT#703320333 STATION 40 09/27/16-10/26-16	10-016-58800	Utilities-Facil	\$59.47
	12/5/2016	1754 12/2016 \$791.96	2334	12/14/2016	ACCT#91123703 STATION 40 09/27/16-10/26/16	10-016-58800	Utilities-Facil	\$791.96
	12/13/2016	111017477679	89943	12/20/2016	STATION 41 10/28/16 - 11/30/16	10-016-58800	Utilities-Facil	\$398.51
	1/4/2017	152003764900	90318	1/11/2017	MAGNOLIA TOWER 11/28/16 - 12/29/16	10-004-58800	Utilities-Radio	\$676.07
	1/4/2017	203000577827	90319	1/11/2017	MAGNOLIA TOWER 11/28/16 - 12/29/16	10-004-58800	Utilities-Radio	\$107.38
	1/6/2017	140004037047	90392	1/18/2017	STATION 41 11/30/16 - 01/03/17	10-016-58800	Utilities-Facil	\$12.84
	1/5/2017	1754 01/19 \$696.19	2425	1/19/2017	ACCT #91123703 STATION 40	10-016-58800	Utilities-Facil	\$696.19
	1/5/2017	1754 01/19 \$55.74	2426	1/19/2017	ACCT #703320333 STATIO 40	10-016-58800	Utilities-Facil	\$55.74
							Totals for RELIANT ENERGY:	\$2,807.32
REVERTECH SOLUTIONS, LLC	12/5/2016	4549 12/2016 \$545.70	2335	12/14/2016	DRIVECAM REPAIRS	10-010-57650	Repair-Equipment-Fleet	\$545.70
							Totals for REVERTECH SOLUTIONS, LLC:	\$545.70
RICHENBERGER. ERIK	1/3/2017	RIC010317	90320	1/11/2017	TUITION REIMBURSEMENT - FALL 2016	10-025-58550	Tuition Reimbursement-Human	\$276.80
			70520				Totals for RICHENBERGER, ERIK:	\$276.80
ROGUE WASTE RECOVERY & ENVIRO	1/1/2017	1654061	90393	1/18/2017	USED OIL FILTERS	10-010-54800	Hazardous Waste Removal-Fleet	\$25.00
	1/1/2017	1054001	90393	1/10/2017			E RECOVERY & ENVIRONMENTAL, INC:	\$25.00
					, ota,			\$25.00
ROMBERG, BENJAMIN	1/4/2017	ROM010417	90321	1/11/2017	TUITION REIMBURSEMENT/FALL 2016	10-025-58550	Tuition Reimbursement-Human	\$4,158.40
							Totals for ROMBERG, BENJAMIN:	\$4,158.40
RYSZ STORAGE BATTERY CO.	12/9/2016	110443	90168	12/28/2016	STREAMLIGHT FLASHLIGHT	10-008-54200	Durable Medical Equipment-Mater	\$259.90
						10-008-54200	Durable Medical Equipment-Mater	\$21.81
	12/15/2016	110178A	90230	1/4/2017	LITEBOX VEHICLE MOUNT SYSTEM	10-008-54200	Durable Medical Equipment-Mater	\$259.90
						10-008-54200	Durable Medical Equipment-Mater	\$21.01
						Т	otals for RYSZ STORAGE BATTERY CO.:	\$562.62
S.A.F.E. DRUG TESTING	12/21/2016	14625	90169	12/28/2016	EMPLOYEE DRUG TESTING 11/01/16 - 11/30/16	10-025-57300	Recruit/Investigate-Human	\$1,935.00
			,010,				Totals for S.A.F.E. DRUG TESTING:	\$1,935.00
SAFE KIDS	1/4/2017	SAF123116	90231	1/4/2017	NATIONAL CHILD PASSENGER SAFETY RE-CERTIFICAT	IO 10-009-52700	Business Licenses-OMD	\$50.00
			70251				Totals for SAFE KIDS:	\$50.00
SAFE SITTER, INC.	1/6/2017	56625		2/6/2017	CURRICULUM UPDATE PACKAGE/STUDENT HANDBOOK	10-009-52600	Books/Materials-OMD	\$538.00
							Totals for SAFE SITTER, INC.:	\$538.00
SAFETY-KLEEN CORP.	12/13/2016	72102799	90170	12/28/2016	30G PARTS WASHER SOLVENT	10-010-54500	Equipment Rental-Fleet	\$148.32
	1/11/2017	72362586		2/11/2017	30G PARTS WASHER SOLVENT	10-010-54500	Equipment Rental-Fleet	\$148.32
							Totals for SAFETY-KLEEN CORP.:	\$296.64
SAM'S CLUB DIRECT	12/5/2016	6006 12/05 \$25.89			WALMART/CREDIT	10-008-57900	Station Supplies-Mater	(\$25.89)
STATE CLUB DIRLCT	12/5/2010	0000 12/05 ¢25.07			TI ALAMA IN I/CILLOI I	10-000-57700	Station Suppres-match	(\$23.89)

Vendor Name	Invoice Date		Payment No.		Invoice Description	Account No.	Account Description	Amount
	12/5/2016	6006 12/20/16 \$29.94	2336	12/14/2016	GIFT CARDS-HCAP	10-002-54450	Employee Recognition-PA	\$29.94
	12/5/2016	6006 12/20 \$29.94	2336	12/14/2016	GIFT CARDS-HCAP	10-002-54450	Employee Recognition-PA	\$29.94
	12/20/2016	ST 12/20/16 \$205.59	90171	12/28/2016	STATION SUPPLIES	10-008-57900	Station Supplies-Mater	\$205.59
	12/20/2016	ST 12/20/16 \$230.69	90171	12/28/2016	AWARD BANQUET SUPPLIES	10-025-54450	Employee Recognition-Human	\$230.69
	12/20/2016	ST 12/20/16 \$1.74	90171	12/28/2016	SAVE REUNION PHOTOS	10-009-54450	Employee Recognition-OMD	\$1.74
	12/20/2016	ST 12/20/16 \$3.48	90171	12/28/2016	SAVE REUNION PHOTOS	10-009-54450	Employee Recognition-OMD	\$3.48
	12/20/2016	ST 12/20/16 \$436.20	90171	12/28/2016	STATION SUPPLIES	10-008-57900	Station Supplies-Mater	\$436.20
	12/20/2016	ST 12/20/16 \$331.16	90171	12/28/2016	STATION SUPPLIES	10-008-57900	Station Supplies-Mater	\$331.16
	12/20/2016	ST 12/20/16 \$11.90	90171	12/28/2016	AWARD BANQUET PHOTOS	10-025-54450	Employee Recognition-Human	\$11.90
	12/20/2016	ST 12/20/16 \$453.14	90171	12/28/2016	STATION SUPPLIES	10-008-57900	Station Supplies-Mater	\$453.14
							Totals for SAM'S CLUB DIRECT:	\$1,707.89
AN ANTONIO EQUIPMENT REPAIR	1/16/2017	53915	90394	1/18/2017	AMBULANCE MAINTENANCE/REPAIR POWER DOOR LOCK	10-010-52755	Capital Purchase - Vehicles-Fleet	\$1,250.00
			,,,,,,,,,,,,,,,,,,,,,,,,,,,,,,,,,,,,,,,				or SAN ANTONIO EQUIPMENT REPAIR:	\$1,250.00
CHAEFFER MANUFACTURING COMP.	1/3/2017	SK4138	90395	1/18/2017	DIESEL TREAT	10-010-56400	Oil & Lubricants-Fleet	\$435.81
			70575			Totals for SCH	AEFFER MANUFACTURING COMPANY:	\$435.81
HRED-IT USA LLC	12/15/2016	8121404192	90232	1/4/2017	ACCT #13034336 SERVICE DATE 11/30/16	10-026-56500	Other Services-Recor	\$212.95
	12,10,2010	0121101172	90232	1, 1, 2017		10 020 50500	Totals for SHRED-IT USA LLC:	\$212.95
MITHS MEDICAL ASD, INC	1/3/2017	14724631	90396	1/18/2017	REPAIR OF VENT-PAD TEMP MGMT LABOR	10-008-54200	Durable Medical Equipment-Mater	\$295.00
,			70570				Totals for SMITHS MEDICAL ASD, INC:	\$295.00
DLARWINDS, INC	1/6/2017	IN307718		2/5/2017	OUT OF MAINTENANCE UPGRADE FOR SOLARWINDS NET'	10-015-53050	Computer Software-Information Technology	\$1,826.82
,							Totals for SOLARWINDS, INC:	\$1,826.82
PLENDORA, CITY OF	12/31/2016	1010135000 12/31/16	90323	1/11/2017	STATION 31 11/29/16 - 12/29/16	10-016-58800	Utilities-Facil	\$41.00
			70525				Totals for SPLENDORA, CITY OF:	\$41.00
POK - USA MOBILITY WIRELESS, INC	1/1/2017	A0275033M	90324	1/11/2017	ACCT #0275033-9 01/01/17 - 01/31/17	10-007-56700	Paging System-EMS	\$345.50
						Totals for S	SPOK - USA MOBILITY WIRELESS, INC:	\$345.50
FANDARD INSURANCE COMPANY (P	12/6/2016	160-160682-2/10 DEC	2278	12/6/2016	VISION PREMIUM (FUND 10) 12/01/16 - 12/31/16	10-001-51700	Health & Dental-Admin	\$52.26
						10-002-51700	Health & Dental-PA	\$158.08
						10-004-51700	Health & Dental-Radio	\$50.76
						10-005-51700	Health & Dental-Accou	\$42.57
						10-006-51700	Health & Dental-Alarm	\$200.55
						10-007-51700	Health & Dental-EMS	\$1,938.43
						10-008-51700	Health & Dental-Matls. Mgmt.	\$64.44
						10-009-51700	Health & Dental-OMD	\$150.87
						10-010-51700	Health & Dental-Fleet	\$82.76
						10-011-51700	Health & Dental-Bill	\$150.09
						10-015-51700	Health & Dental-Information Technology	\$32.44
						10-015-51700	Health & Dental-Facil	\$40.62
						10-010-51700	Health & Dental-Human	\$40.02
						10-023-31700	neanti & Dentai-numan	\$52.26

Vendor Name	Invoice Date	e Invoice No.	Payment No.	Payment Date	Invoice Description	Account No.	Account Description	Amount
						10-026-51700	Health & Dental-Recor	\$30.50
						10-027-51700	Health & Dental-Emerg	\$16.92
						10-039-51700	Health & Dental-Param	\$59.48
	12/6/2016	160-160682-1/10 DEC	2281	12/6/2016	DENTAL PREMIUMS (FUND 10) 12/01/16 - 12/31/16	10-001-51700	Health & Dental-Admin	\$303.57
						10-002-51700	Health & Dental-PA	\$827.55
						10-004-51700	Health & Dental-Radio	\$327.69
						10-005-51700	Health & Dental-Accou	\$236.66
						10-006-51700	Health & Dental-Alarm	\$1,181.07
						10-007-51700	Health & Dental-EMS	\$10,953.42
						10-008-51700	Health & Dental-Matls. Mgmt.	\$295.94
						10-009-51700	Health & Dental-OMD	\$911.95
						10-010-51700	Health & Dental-Fleet	\$497.91
						10-011-51700	Health & Dental-Bill	\$686.33
						10-015-51700	Health & Dental-Information Technology	\$264.46
						10-016-51700	Health & Dental-Facil	\$238.37
						10-025-51700	Health & Dental-Human	\$266.17
						10-026-51700	Health & Dental-Recor	\$164.83
						10-027-51700	Health & Dental-Emerg	\$109.23
						10-039-51700	Health & Dental-Param	\$338.00
						Totals for STANDAR	D INSURANCE COMPANY (POB 645311):	\$20,726.18
TANLEY LAKE M.U.D.	1/1/2017	00009834 12/30/16	90233	1/4/2017	STATION 43 11/29/16 - 12/27/16	10-016-58800	Utilities-Facil	\$79.09
orniteller lennes intoller	1/1/2017	00009836 12/30/16	90233	1/4/2017	STATION 43 11/29/16 - 12/27/16	10-016-58800	Utilities-Facil	\$3.76
	1/1/2017	0000000012/00/10	90233	1/4/2017	5111101(451112)10 122/10	10 010 30000	Totals for STANLEY LAKE M.U.D.:	\$82.85
STAPLES ADVANTAGE	1/1/2017	2225751925 12/21/16			CREDIT/3325751829	10-008-57900	Station Sumilies Motor	(\$66.92)
STAPLES ADVANTAGE	1/1/2017	3325751835 12/31/16 3325751824 12/31/16			CREDIT/3325751829 CREDIT/3325751822	10-008-57900	Station Supplies-Mater	(\$66.82) (\$3.92)
	1/1/2017			1/19/2017			Station Supplies-Mater	
		3325751826A 12/31/16	90397	1/18/2017	OFFICE SUPPLIES	10-008-56300	Office Supplies-Matls. Mgmt.	\$235.20
	1/1/2017	3325751826B 12/31/16	90397	1/18/2017	OFFICE SUPPLIES	10-008-56300	Office Supplies-Matls. Mgmt.	\$276.19
	1/1/2017	3325751819A 12/31/16	90397	1/18/2017	OFFICE SUPPLIES	10-008-56300	Office Supplies-Matls. Mgmt.	\$515.69
	1/1/2017	3325751843 12/31/16	90397	1/18/2017	OFFICE/STATION SUPPLIES	10-008-56300	Office Supplies-Matls. Mgmt.	\$241.51
						10-008-57900	Station Supplies-Mater	\$127.28
	1/1/2017	3325751813 12/31/16	90397	1/18/2017	DESK CHAIRS	10-008-57750	Small Equipment & Furniture-Matls. Mgmt.	\$3,896.64
	1/1/2017	3325751810 12/31/16	90397	1/18/2017	DESK CHAIRS	10-006-57750	Small Equipment & Furniture-Alarm	\$2,125.44
						10-007-57750	Small Equipment & Furniture-EMS	\$708.48
	1/1/2017	3325751829 12/31/16	90397	1/18/2017	STATION SUPPLIES	10-008-57900	Station Supplies-Mater	\$257.44
	1/1/2017	3325751832 12/31/16	90397	1/18/2017	STATION SUPPLIES	10-008-57900	Station Supplies-Mater	\$27.49
	1/1/2017	3325751816 12/31/16	90397	1/18/2017	OFFICE SUPPLIES	10-009-52600	Books/Materials-OMD	\$39.99
	1/1/2017	3325751815 12/31/16	90398	1/18/2017	OFFICE SUPPLIES	10-008-57900	Station Supplies-Mater	\$43.99
						10-009-52600	Books/Materials-OMD	\$31.98
	1/1/2017	33525751837 12/31/16		1/30/2017	OFFICE SUPPLIES	10-008-57900	Station Supplies-Mater	\$66.82
	1/1/2017	3325751822 12/31/16	90398	1/18/2017	OFFICE SUPPLIES	10-008-57900	Station Supplies-Mater	\$9.91
							Totals for STAPLES ADVANTAGE:	\$8,533.31
STARBUCKS	1/5/2017	9435 01/19 \$34.75	2427	1/19/2017	M24 CREW DEBRIEF POST PEDI ARRES	10-007-55900	Meals - Business and Travel-EMS	\$34.75
								¢24.75

\$34.75

Vendor Name	Invoice Date	e Invoice No.	Payment No.	Payment Date	Invoice Description	Account No.	Account Description	Amount
STERICYCLE, INC	1/1/2017	4006791551	90399	1/18/2017	ACCT #2055356 JAN 2017	10-008-52500	Bio-Waste Removal-Mater	\$235.96
			,,,,,,,,,,,,,,,,,,,,,,,,,,,,,,,,,,,,,,,			10-008-52500	Bio-Waste Removal-Mater	\$1,418.99
						10-008-52500	Bio-Waste Removal-Mater	\$157.42
						10-008-52500	Bio-Waste Removal-Mater	\$163.21
						10-008-52500	Bio-Waste Removal-Mater	\$235.96
						10-008-52500	Bio-Waste Removal-Mater	\$163.21
						10-008-52500	Bio-Waste Removal-Mater	\$203.93
						10-008-52500	Bio-Waste Removal-Mater	\$163.21
						10-008-52500	Bio-Waste Removal-Mater	\$163.21
						10-008-52500	Bio-Waste Removal-Mater	\$211.71
						10-008-52500	Bio-Waste Removal-Mater	\$157.42
						10-008-52500	Bio-Waste Removal-Mater	\$157.42
						10-008-52500	Bio-Waste Removal-Mater	\$163.21
						10-008-52500	Bio-Waste Removal-Mater	\$153.50
						10-008-52500	Bio-Waste Removal-Mater	\$635.13
						10-008-52500	Bio-Waste Removal-Mater	\$378.39
							Totals for STERICYCLE, INC:	\$4,767.67
STEWART ORGANIZATION	12/31/2016	1178202	90400	1/18/2017	ACCT #1110518 COPIER USAGE 12/25/16-01/24/17	10-015-55400	Leases/Contracts-Information Technology	\$1,304.59
							Totals for STEWART ORGANIZATION:	\$1,304.59
STOWE'S WRECKER SERVICE	12/8/2016	33520	90234	1/4/2017	FRONT BUMPER COVER/PAINT & MATERIAL/LABOR	10-010-59000	Vehicle-Outside Services-Fleet	\$1,696.13
STOWES WRECKER SERVICE	12/0/2010	55520	90234	1/4/2017			Fotals for STOWE'S WRECKER SERVICE:	\$1,696.13
							India to o towe o will oken dervice.	\$1,070.15
STRYKER SALES CORPORATION	12/9/2016	2067527M	89896	12/14/2016	MEDICAL EQUIPMENT	10-008-54200	Durable Medical Equipment-Mater	\$839.94
						10-008-54200	Durable Medical Equipment-Mater	\$5.24
	12/29/2016	2079306M	90401	1/18/2017	STAIR PRO/HEAD SUPPORT OPTION	10-008-54200	Durable Medical Equipment-Mater	\$3,058.16
						10-008-52754	Capital Purchase - Equipment-Mater	\$65.36
	12/29/2016	2079307M	90401	1/18/2017	WAIST RESTRAINT	10-008-54200	Durable Medical Equipment-Mater	\$694.08
						10-008-54200	Durable Medical Equipment-Mater	\$4.69
							als for STRYKER SALES CORPORATION:	\$4,667.47
SUDDENLINK	12/12/2016	717712401 12/12/16	89944	12/20/2016	STATION 14 12/21/16 - 01/20/17	10-016-58800	Utilities-Facil	\$51.07
						10-015-58310	Telephones-Service-Information Technology	\$79.95
	12/12/2016	714445701 12/12/16	89945	12/20/2016	MCHD CAMPUS 12/21/16 - 01/20/16	10-016-58800	Utilities-Facil	\$194.47
	12/22/2016	719772101 12/22/16	90175	12/28/2016	STATION 30 01/01/17 - 01/31/17	10-015-58310	Telephones-Service-Information Technology	\$104.71
	12/22/2016			12/28/2016	STATION 13 01/01/17 - 01/31/17	10-016-58800	Utilities-Facil	\$50.08
	12/22/2010	10)332001 12/22/10	90176	12/28/2010	STATION 15 01/01/17 - 01/51/17	10-015-58310	Telephones-Service-Information Technology	\$85.97
						10-015-58510	Totals for SUDDENLINK:	\$566.25
SULLIVAN, WAYDE	12/19/2016	SUL121916	89946	12/20/2016	MILEAGE REIMBURSEMENT 10/19/16 - 11/30/16	10-010-56200	Mileage Reimbursements-Fleet	\$199.10
							Totals for SULLIVAN, WAYDE:	\$199.10
SUPERSHUTTLE	12/5/2016	7809 12/05 \$ 9.80			CREDIT	10-001-53150	Conferences - Fees, Travel, & Meals-Admin	(\$9.80)
-								(

Vendor Name	Invoice Date		Payment No.	Payment Date	Invoice Description	Account No.	Account Description	Amount
	12/5/2016	7809 12/20/16 \$37.00	2337	12/14/2016	SHUTTLE/LASERFICHE X1	10-026-53150	Conferences - Fees, Travel, & Meals-Recor	\$37.00
	12/5/2016	7809 12/20/16 \$96.00	2337	12/14/2016	SHUTTLE/LASERFICHE	10-001-53150	Conferences - Fees, Travel, & Meals-Admin	\$96.00
							Totals for SUPERSHUTTLE:	\$123.20
SUTTON, LAUREL	12/16/2016	SUT121616	89913	12/16/2016	EMPLOYEE OWED ONE TIME LUMP SUM EQUAL TO 3% OF	10-000-21400	Accrued Payroll-BS	\$1,561.90
							Totals for SUTTON, LAUREL:	\$1,561.90
SYMBOLARTS, LLC	12/21/2016	0272317-IN	90235	1/4/2017	CAAS CHALLENGE COIN	10-007-57000	Printing Services-EMS	\$3,375.00
						10-007-57000	Printing Services-EMS	\$110.00
							Totals for SYMBOLARTS, LLC:	\$3,485.00
SYNDAVER LABS, INC	12/20/2016	MCH-I-122016-01	90236	1/4/2017	CIRC REPLACEMENT TISSUES	10-009-58500	Training/Related Expenses-CE-OMD	\$375.00
							Totals for SYNDAVER LABS, INC:	\$375.00
TAYLOR HEALTHCARE PRODUCTS, IN	12/7/2016	60793259	89897	12/14/2016	LINENS	10-008-53800	Disposable Linen-Mater	\$1,829.90
	12/13/2016	60793295	90178	12/28/2016	LINENS	10-008-53800	Disposable Linen-Mater	\$1,754.50
	12/19/2016	60793328	90237	1/4/2017	LINENS	10-008-53800	Disposable Linen-Mater	\$1,652.00
	12/21/2016	60793150	90237	1/4/2017	LINENS	10-008-53800	Disposable Linen-Mater	\$1,774.50
	1/4/2017	60793385	90402	1/18/2017	LINENS	10-008-53800	Disposable Linen-Mater	\$1,726.40
	1/1/2017	60793358	90402	1/18/2017	LINENS	10-008-53800	Disposable Linen-Mater	\$1,424.90
	1/11/2017	60793431		2/10/2017	LINENS	10-008-53800	Disposable Linen-Mater	\$1,919.00
						Totals for T	AYLOR HEALTHCARE PRODUCTS, INC.:	\$12,081.20
TCDRS	1/18/2017	CM011817			ADJ FROM OCT 15	10-000-21650	TCDRS Defined Benefit Plan-BS	(\$186.20)
						10-000-21650	TCDRS Defined Benefit Plan-BS	(\$196.31)
	1/1/2017	TCD010117	2361	1/15/2017	TCDRS TRANSMISSION DECEMBER 2016	10-000-21650	TCDRS Defined Benefit Plan-BS	\$160,392.90
						10-000-21650	TCDRS Defined Benefit Plan-BS	\$197,741.53
	1/18/2017	TCD011817		1/18/2017	TCDRS TRANSMISSION DECEMBER 2016	10-000-21650	TCDRS Defined Benefit Plan-BS	\$129.80
						10-000-21650	TCDRS Defined Benefit Plan-BS	\$136.85
							Totals for TCDRS:	\$358,018.57
TEXAS CHILDREN HOSPITAL	12/5/2016	7809 12/20/16 \$200.0	2338	12/14/2016	TX COAST CONFERENCE/A HERRING	10-009-53150	Conferences - Fees, Travel, & Meals-Dept	\$200.00
							Totals for TEXAS CHILDREN HOSPITAL:	\$200.00
TEXAS DEPARTMENT OF LICENSING &	12/5/2016	7809 12/20/16 \$96.00	2337	12/14/2016	EMPLOYEE RENEWAL	10-009-52700	Business Licenses-OMD	\$96.00
	12/5/2016	7809 12/20/16-\$96.00	2339	12/14/2016	EMPLOYEE RENEWAL	10-009-52700	Business Licenses-OMD	\$96.00
					Totals for	TEXAS DEPAR	IMENT OF LICENSING & REGULATION:	\$192.00
TEXAS DEPARTMENT OF STATE HEAL	1/5/2017	6430 01/19 \$96.00	2428	1/19/2017	EMS RENEWAL	10-009-52700	Business Licenses-OMD	\$96.00
	1/5/2017	6430 01/19 \$ 222.00	2428	1/19/2017	EMS RENEWAL	10-009-52700	Business Licenses-OMD	\$222.00
	1/5/2017	6430 01/19 \$ 96.00	2428	1/19/2017	EMS RENWAL	10-009-52700	Business Licenses-OMD	\$96.00
					Totals for TEXAS DEF	PARTMENT OF S	TATE HEALTH SERVICES (5425 POLK):	\$414.00
TEXAS DEPT. OF STATE HEALTH SERV	1/18/2017	TDS011817	90377	1/18/2017	LICENSURE FEE FOR SHOP 47	10-010-52700	Business Licenses-Fleet	\$180.00
					Total	s for TEXAS DEF	PT. OF STATE HEALTH SERVICE (1100):	\$180.00

Vendor Name	Invoice Date	e Invoice No.	Payment No.	Payment Date	Invoice Description	Account No.	Account Description	Amount
TEXAS MUTUAL INSURANCE COMPA	1/6/2017	Q003521629 20170101	90254	1/6/2017	PERIOD 01/01/2017-01/01/2018 DOC ID: 6 708 961 7	10-025-59350	Worker's Compensation Insurance-Human	\$95,258.00
						Totals for T	EXAS MUTUAL INSURANCE COMPANY:	\$95,258.00
THE WOODLANDS FIRE DEPARTMENT	1/1/2017	2016-1021	90403	1/18/2017	FIRST AID CARDS	10-009-52600	Books/Materials-OMD	\$288.00
						Totals for	THE WOODLANDS FIRE DEPARTMENT:	\$288.00
THE WOODLANDS TOWNSHIP (23/24/2!	12/13/2016	JAN 2017-140	89831	12/14/2016	STATION 23, 24, & 29 RENT	10-000-14900	Prepaid Expenses-BS	\$1,000.00
						10-000-14900	Prepaid Expenses-BS	\$1,000.00
						10-000-14900	Prepaid Expenses-BS	\$1,000.00
						Totals for Th	HE WOODLANDS TOWNSHIP (23/24/29):	\$3,000.00
TRAINOR, SHAWN	1/18/2017	TRA011817		2/10/2017	PER DIEM TRITECH CONF 02/26/17-03/02/17	10-000-14900	Prepaid Expenses-BS	\$167.00
							Totals for TRAINOR, SHAWN:	\$167.00
TRANSFER FLOW, INC	1/5/2017	4549 01/19 \$47.11	2429	1/19/2017	HANDLES/LATCHES FOR SHOP 633 TOOLBOX	10-010-59050	Vehicle-Parts-Fleet	\$47.11
							Totals for TRANSFER FLOW, INC:	\$47.11
TRICO TOWER SERVICE, INC.	12/12/2016	29458	89899	12/14/2016	LABOR & MOBILIZATION FOR NEW STROBE TUBES-GRAN(	10-004-57100	Professional Fees-Radio	\$1,250.00
	12/12/2016	29457	89899	12/14/2016	LABOR AND MOBILIZATION TO INSTALL NEW STROBE TU	10-004-57100	Professional Fees-Radio	\$1,250.00
	12/12/2016	29456	89899	12/14/2016	LABOR AND MOBILIZATION TO INSTALL NEW STROBE TU	10-004-57100	Professional Fees-Radio	\$1,317.85
	12/12/2016	29455	89899	12/14/2016	LABOR AND MOBILIZATION TO INSTALL NEW STROBE TU	10-004-57100	Professional Fees-Radio	\$1,250.00
						т	otals for TRICO TOWER SERVICE, INC.:	\$5,067.85
TRITECH SOFTWARE SYSTEMS	12/13/2016	PA0005261	90238	1/4/2017	INFORM MOBILE BASE/MAPPING/SUPPORT	10-015-53075	Computer Software - MDC First Responder-	\$1,220.00
	1/3/2017	19462	90404	1/18/2017	CUSTOMER SUPPORT 2/1/17-1/31/18	10-015-53075	Computer Software - MDC First Responder-	\$18,397.56
	1/3/2017	19460	90404	1/18/2017	CUSTOMER SUPPORT 2/1/17-1/31/18	10-015-53050	Computer Software-Information Technology	\$192,023.06
						Tota	als for TRITECH SOFTWARE SYSTEMS:	\$211,640.62
TROPHY HOUSE, LLC	12/12/2016	25881	89901	12/14/2016	SLIDE IN SAVE PLAQUES - WALTER ROESNER	10-009-54450	Employee Recognition-OMD	\$130.00
	12/12/2016	25882	89901	12/14/2016	CERTIFICATE PLAQUE	10-009-54450	Employee Recognition-OMD	\$444.00
	12/12/2016	25884	89901	12/14/2016	NAME PLATE - BRAD SPRATT/GAVEL PLAQUE - HAROLD P	10-001-57000	Printing Services-Admin	\$180.50
	1/3/2017	25976	90405	1/18/2017	NAVY DESK PLATE - ERIC BALDWIN	10-008-56300	Office Supplies-Matls. Mgmt.	\$8.50
							Totals for TROPHY HOUSE, LLC:	\$763.00
TWR LIGHTING, INC	12/9/2016	0154244-IN	89902	12/14/2016	REPLACEMENT LIGHTS AT TOWER	10-004-57225	Radio Repair - Parts-Radio	\$2,454.00
	12/8/2016	0154206-IN	89902	12/14/2016	REPLACEMENT LIGHTS ON TOWER	10-004-57225	Radio Repair - Parts-Radio	\$1,080.00
						10-004-57225	Radio Repair - Parts-Radio	\$24.60
							Totals for TWR LIGHTING, INC:	\$3,558.60
UNITED AIRLINES	12/5/2016	7809 12/2016 \$419.20	2340	12/14/2016	LASERFICHE / B ALLEN	10-001-53150	Conferences - Fees, Travel, & Meals-Admin	\$419.20
	12/5/2016	7809 12/2016-\$419.20	2340	12/14/2016	LASERFICHE C. hON	10-015-53150	Conferences - Fees, Travel, & Meals-Infor	\$419.20
	12/5/2016	7809 12/16-\$419.20	2340	12/14/2016	LASERFICHE H. VALENTINE	10-001-53150	Conferences - Fees, Travel, & Meals-Admin	\$419.20
							Totals for UNITED AIRLINES:	\$1,257.60
UNITED RENTALS	1/1/2017	142529131-002	90406	1/18/2017	BOOM 46-50' TOWABLE	10-016-54500	Equipment Rental-Facil	\$312.99

Payment No. Account Description Vendor Name Invoice Date Invoice No. Payment Date Invoice Description Account No. Amount \$312.99 Totals for UNITED RENTALS: VALIC COLLECTIONS 12/16/2016 VAL121616 12/16/2016 EMPLOYEE CONTRIBUTIONS FOR 12/16/16 10-000-21600 Employee Deferred Comp.-BS \$6,045.15 2349 VAL123016 \$5,342.40 12/30/2016 2352 12/30/2016 EMPLOYEE CONTRIBUTIONS FOR 12/30/16 10-000-21600 Employee Deferred Comp.-BS 12/30/2016 VAL122916 12/30/2016 EMPLOYEE CONTRIBUTIONS FOR 12/30/16 10-000-21600 Employee Deferred Comp.-BS \$173.66 2353 1/13/2017 VAL011317 1/13/2017 EMPLOYEE CONTRIBUTIONS FOR 01/13/17 10-000-21600 Employee Deferred Comp.-BS \$7,611.65 2503 Totals for VALIC COLLECTIONS: \$19,172.86 \$341.91 VERIZON WIRELESS (POB 660108) 12/9/2016 9776727237 89905 12/14/2016 ACCT #92016150-00002 11/10/16 - 12/09/16 10-007-58200 Telephones-Cellular-EMS ACCT #920161350-0001 (FUND 10) 11/10/16-12/09/16 Telephones-Cellular-Admin 12/8/2016 9776727236-10 89907 12/14/2016 10-001-58200 \$161.98 \$326.52 10-006-58200 Telephones-Cellular-Alarm 10-011-58200 Telephones-Cellular-Bill \$89.45 10-009-58200 Telephones-Cellular-OMD \$350.90 \$447.25 10-039-58200 Telephones-Cellular-Param 10-027-58200 Telephones-Cellular-Emerg \$94.15 10-007-58200 Telephones-Cellular-EMS \$3,530.37 10-016-58200 Telephones-Cellular-Facil \$357.80 Telephones-Cellular-Fleet 10-010-58200 \$51.46 10-002-58200 Telephones-Cellular-PA \$112.92 10-025-58200 Telephones-Cellular-Human \$51.46 10-015-58200 Telephones-Cellular-Information Technology \$269.58 10-008-58200 Telephones-Cellular-Matls. Mgmt \$205.84 Telephones-Cellular-OMD \$117.62 10-009-58200 Telephones-Cellular-Radio \$245.06 10-004-58200 1/9/2017 9778401591 1/18/2017 ACCT #920161350-00002 12/10/16 - 01/09/17 10-007-58200 Telephones-Cellular-EMS \$341.91 90407 Totals for VERIZON WIRELESS (POB 660108): \$7,096.18 VFIS OF TEXAS / REGNIER & ASSOCIA EXTEND EXP DATE TO 12/25/16 - POLICY #6803-8653 12/19/2016 35474 12/20/2016 10-027-54900 Insurance-Emerg \$600.00 89948 12/18/2016 35327 90239 1/4/2017 VFIS-CM-1051153 & VFIS-TR-2051953 RENEWAL INSTALLM 10-027-54900 Insurance-Emerg \$41,172.00 12/28/2016 35579 1/5/2017 D & O POLICCY RENEWAL/ POLICY #MML-07515-16 10-027-54900 \$26,010.00 90251 Insurance-Emerg POLICY RENEWAL/POLICY #TX 635991-COLE 35624 1/18/2017 10-027-54900 \$50.00 1/4/2017 90408 Insurance-Emerg Totals for VFIS OF TEXAS / REGNIER & ASSOCIATES: \$67,832.00 VLI TECH INC. 1/1/2017 VL110737 1/18/2017 EMS ANYWHERE INITIAL SET UP 10-015-53050 Computer Software-Information Technology \$5,500.00 90409 Totals for VLI TECH INC .: \$5,500.00 WALDEN ROAD BUSINESS PARK POA 1/4/2017 17-19 90410 1/18/2017 ANNUAL MAINTENANCE ASSESSMENT 10-016-55600 Maintenance & Repairs-Buildings-Facil \$300.00 Totals for WALDEN ROAD BUSINESS PARK POA: \$300.00 WALKUP, MATTHEW TUITION REIMBURSEMENT 10-025-58550 Tuition Reimbursement-Human \$3,130.60 1/4/2017 WAL010417 1/11/2017 90329 Totals for WALKUP, MATTHEW: \$3,130.60 WARD, BRADLEY 12/5/2016 WAR093016 \$149.47 MILEAGE REIMBURSEMENT 06/24/16-09/30/16 Mileage Reimbursements-OMD \$149.47 12/7/2016 10-009-56200 89740

Vendor Name	Invoice Date	Invoice No.	Payment No.	Payment Date	Invoice Description	Account No.	Account Description	Amount
	12/5/2016	WAR100716	89740	12/7/2016	TRAVEL EXPENSE/AIRPORT PARKING 10/07/2016	10-009-53150	Conferences - Fees, Travel, & Meals-Dept	\$55.88
							Totals for WARD, BRADLEY:	\$205.35
WASTE MANAGEMENT OF TEXAS	12/22/2016	5402712-1792-4	90241	1/4/2017	STATION 43 ACCT #792-009776-1792-0 JANUARY SERVICE	10-016-58800	Utilities-Facil	\$103.67
	12/22/2016	5402713-1792-2	90241	1/4/2017	STATION 41 ACCT #792-0097800-1792-8 JANUARY SERVICE	10-016-58800	Utilities-Facil	\$143.22
	1/5/2017	1754 01/19 \$1,623.65	2430	1/19/2017	ACCT #9-1356-13009 12/2016	10-016-58800	Utilities-Facil	\$1,623.65
						Totals	for WASTE MANAGEMENT OF TEXAS:	\$1,870.54
WELCH, TAMELLA	12/27/2016	WEL122716	90181	12/28/2016	REIMBURSEMENT FOR KROGER GIFT CARD	10-007-54450	Employee Recognition-EMS	\$25.00
							Totals for WELCH, TAMELLA:	\$25.00
WHITENER ENTERPRISES, INC.	1/5/2017	21629	90411	1/18/2017	RATIO OIL DRUM PUMP	10-010-57725	Shop Supplies-Fleet	\$422.77
	1/5/2017	21628	90411	1/18/2017	SHOP SUPPLIES	10-010-57725	Shop Supplies-Fleet	\$449.70
						10-010-56500	Other Services-Fleet	\$370.00
						10-010-56400	Oil & Lubricants-Fleet	\$123.90
	12/28/2016	21531	90330	1/11/2017	OIL & LUBRICANTS	10-010-56400	Oil & Lubricants-Fleet	\$550.00
						Tot	als for WHITENER ENTERPRISES, INC.:	\$1,916.37
WIESNER, INC.	12/5/2016	524665	89908	12/14/2016	VEHICLE PARTS	10-010-59050	Vehicle-Parts-Fleet	\$19.02
	12/8/2016	525235	89908	12/14/2016	VEHICLE PARTS	10-010-59050	Vehicle-Parts-Fleet	\$96.10
	12/8/2016	525215	89908	12/14/2016	VEHICLE PARTS	10-010-59050	Vehicle-Parts-Fleet	\$22.74
	12/7/2016	524982	89908	12/14/2016	VEHICLE PARTS	10-010-59050	Vehicle-Parts-Fleet	\$68.64
	1/10/2017					10-010-59050	Vehicle-Parts-Fleet	\$36.48
							Totals for WIESNER, INC.:	\$242.98
WOODFOREST NATIONAL BANK (7889	1/1/2017	JAN 6937554-001	90243	1/4/2017	CAPITAL/LEASE #6937554-001 P25	10-004-52725	Capital Lease Expense-Radio	\$30,431.86
						10-004-55025	Interest Expense-Radio	\$1,445.07
						Totals for V	VOODFOREST NATIONAL BANK (7889):	\$31,876.93
WRIGHT EXPRESS-FLEET FUEL	12/13/2016	WRI121316	2285	12/13/2016	ACCT 5974 12/02/16 - 12/10/16	10-010-54700	Fuel-Fleet	\$9,737.80
	12/19/2016	WRI121916	2354	12/19/2016	ACCT #5974 12/11/16 - 12/20/20/16	10-010-54700	Fuel-Fleet	\$2,162.43
	12/31/2016	WRI123116	2351	12/31/2016	ACCT #5974 12/21/16 - 01/02/17	10-010-54700	Fuel-Fleet	\$11,227.56
	1/10/2017	WRI011017	2360	1/10/2017	ACCT #5974 01/03/07 - 01/10/17	10-010-54700	Fuel-Fleet	\$10,179.02
						Tota	als for WRIGHT EXPRESS-FLEET FUEL:	\$33,306.81
WYNDHAM HOTEL (NEW ORLEANS)	12/5/2016	7809 12/2016 \$912.85	2341	12/14/2016	SCIENTIFIC SESS / K CROCKER	10-009-53150	Conferences - Fees, Travel, & Meals-Dept	\$912.85
						Totals f	or WYNDHAM HOTEL (NEW ORLEANS):	\$912.85
Z-MEDICA LLC	12/15/2016	84292	90244	1/4/2017	HEMORRHAGE CONTROL TRAINER	10-009-52600	Books/Materials-OMD	\$847.45
							Totals for Z-MEDICA LLC:	\$847.45
ZOLL MEDICAL CORPORATION	12/6/2016	2456158	89910	12/14/2016	PATIENT ADAPTER/SENSOR/CABLE/LUMEN HOSE	10-008-54200	Durable Medical Equipment-Mater	\$1,963.00
	12/8/2016	2457115	89910	12/14/2016	MEDICAL SUPPLIES	10-008-53900	Disposable Medical Supplies-Mater	\$8,010.00
						10-008-53900	Disposable Medical Supplies-Mater	\$71.33

Vendor Name	Invoice Date	e Invoice No.	Payment No.	Payment Date	Invoice Description	Account No.	Account Description	Amount
	12/14/2016	2460026	90184	12/28/2016	CABLE, 12 LEAD ECG	10-008-54200	Durable Medical Equipment-Mater	\$1,332.50
	12/16/2016	2461124	90245	1/4/2017	SURE POWER II BATTERY	10-008-54200	Durable Medical Equipment-Mater	\$1,485.00
	12/17/2016	2461768	90245	1/4/2017	NIBP DUAL LUMEN HOSE/PATIENT ADAPTER/REUSABLE S	10-008-54200	Durable Medical Equipment-Mater	\$987.50
	1/9/2017	2469475		2/8/2017	CABLE/REUSABLE SENSOR	10-008-54200	Durable Medical Equipment-Mater	\$680.90
	1/9/2017	2469196		2/8/2017	MEDICAL SUPPLIES	10-008-53900	Disposable Medical Supplies-Mater	\$4,480.50
						10-008-53900	Disposable Medical Supplies-Mater	\$82.34
	1/10/2017	2469810		2/9/2017	EKG PAPER/DEFIB PADS	10-008-53900	Disposable Medical Supplies-Mater	\$944.64
						10-008-53900	Disposable Medical Supplies-Mater	\$117.39
						То	otals for ZOLL MEDICAL CORPORATION:	\$20,155.10
CAPITAL PURCHASES								
BUSY BODY	1/5/2017	9390 01/19 \$1999.99	2370	1/19/2017	STATION 12 TREADMILL	10-016-52754	Capital Purchase - Equipment-Facil	\$1,999.99
							Totals for BUSY BODY:	\$1,999.99
CAP FLEET UPFITTERS	12/15/2016	CAPQ20935	90193	1/4/2017	CANTROL WC CONTROL SYSTEM	10-010-52754	Capital Purchase - Equipment-Fleet	\$15,755.12
						10-010-52755	Capital Purchase - Vehicles-Fleet	\$4,790.00
							Totals for CAP FLEET UPFITTERS:	\$20,545.12
CDW GOVERNMENT, INC.	12/5/2016	GDZ6592	89793	12/14/2016	LENVO THINK PAD X1	10-015-52754	Capital Purchase - Equipment-Infor	\$1,293.80
	12/9/2016	GGB9650	90122	12/28/2016	HP MSA 2042 MODULAR SMART ARRAY	10-015-52754	Capital Purchase - Equipment-Infor	\$9,019.35
	12/22/2016	GJT6329	90267	1/11/2017	PAN TOUBHBOOK CF-54	10-015-52754	Capital Purchase - Equipment-Infor	\$2,135.00
	12/13/2016	GGR7506	90122	12/28/2016	CANON SCANFRONT DOCUMENT SCANNER	10-015-52754	Capital Purchase - Equipment-Infor	\$1,450.00
							Totals for CDW GOVERNMENT, INC.:	\$13,898.15
FRAZER, LTD.	12/21/2016	X-1151	90252	1/6/2017	REMOUNT & REFURBISH TYPE I 12" DODGE RAM/VIN HG5;	10-010-52755	Capital Purchase - Vehicles-Fleet	\$97,200.00
	12/22/2016	E-2875	90253	1/6/2017	FRAZER TYPE I MOUNTED 2016 DODGE RAM/VIN GG277882	10-010-52755	Capital Purchase - Vehicles-Fleet	\$125,000.00
							Totals for FRAZER, LTD.:	\$222,200.00
PLASTIX PLUS, LLC	12/5/2016	7161	89886	12/14/2016	TAHOE CENTER CONSOLE/ARM REST PAD/BRACKET/PLAS	10-010-52754	Capital Purchase - Equipment-Fleet	\$1,050.00
							Totals for PLASTIX PLUS, LLC:	\$1,050.00
STRYKER SALES CORPORATION	12/13/2016	2069542M	89896	12/14/2016	STAIR PRO AND HEAD SUPPORT	10-008-52754	Capital Purchase - Equipment-Mater	\$3,110.76
	12/27/2016	2077112M	90325	1/11/2017	POWER LOAD	10-008-52755	Capital Purchase - Vehicles-Mater	\$22,960.00
						Tota	als for STRYKER SALES CORPORATION:	\$26,070.76
US DIGITAL DESIGNS, INC.	12/5/2016	7544	89904	12/14/2016	ROOM REMOTE MODULE/TRANSFORMER	10-004-52754	Capital Purchase - Equipment-Radio	\$101,682.00
							Totals for US DIGITAL DESIGNS, INC.:	\$101,682.00

#### Account Summary

Account Number	Description	Net Amount
10-000-14100	Patient Refunds-BS	\$120.04
10-000-14900	Prepaid Expenses-BS	\$12,564.50
10-000-21000	Accrued Expenditures-BS	\$50.00

Vendor Name	Invoice Date	Invoice No.	Payment No.	Pavment Date	Invoice Description	Account No.	Account Description	Amount
10-000-21400			-		Accrued Payroll-BS		\$2,526.95	
10-000-21585					P/R-Flexible Spending-BS-BS		\$2,696.73	
10-000-21590					P/R-Premium Cancer/Accident-BS		\$21,860.57	
10-000-21595					P/R-Health Savings-BS-BS		\$21,423.16	
10-000-21600					Employee Deferred CompBS		\$19,172.86	
10-000-21650					TCDRS Defined Benefit Plan-BS		\$358,018.57	
10-001-51700					Health & Dental-Admin		\$355.83	
10-001-52200					Advertising-Admin		\$394.09	
10-001-52600					Books/Materials-Admin		\$104.00	
10-001-53150					Conferences - Fees, Travel, & Meals-Admin		\$943.61	
10-001-54100					Dues/Subscriptions-Admin		\$110.00	
10-001-54450					Employee Recognition-Admin		\$456.51	
10-001-56200					Mileage Reimbursements-Admin		\$27.32	
10-001-57000					Printing Services-Admin		\$180.50	
10-001-57100					Professional Fees-Admin		\$4,000.00	
10-001-58200					Telephones-Cellular-Admin		\$161.98	
10-001-58500					Training/Related Expenses-CE-Admin		\$275.00	
10-001-58600					Travel Expenses-Admin		\$375.00	
10-002-51700					Health & Dental-PA		\$985.63	
10-002-54450					Employee Recognition-PA		\$68.55	
10-002-55700					Management Fees-PA		\$27,381.23	
10-002-57100					Professional Fees-PA		\$473.00	
10-002-58200					Telephones-Cellular-PA		\$112.92	
10-004-51700					Health & Dental-Radio		\$378.45	
10-004-52725					Capital Lease Expense-Radio		\$30,431.86	
10-004-52754					Capital Purchase - Equipment-Radio		\$101,682.00	
10-004-53050					Computer Software-Radio		\$16,385.83	
10-004-55025					Interest Expense-Radio		\$1,445.07	
10-004-55650					Maintenance-Contract Equipment-Radio		\$8,854.00	
10-004-57100					Professional Fees-Radio		\$24,022.85	
10-004-57200					Radio Repairs - Outsourced (Depot)-Radio		\$442.25	
10-004-57225					Radio Repair - Parts-Radio		\$3,699.28	
10-004-57725					Shop Supplies-Radio		\$716.12	
10-004-58200					Telephones-Cellular-Radio		\$331.45	
10-004-58310					Telephones-Service-Radio		\$238.10	
10-004-58800					Utilities-Radio		\$3,853.30	
10-005-51700					Health & Dental-Accou		\$279.23	
10-006-51700					Health & Dental-Alarm		\$1,381.62	
10-006-54100					Dues/Subscriptions-Alarm		\$1,575.00	
10-006-54450					Employee Recognition-Alarm		\$1,019.50	
10-006-57750					Small Equipment & Furniture-Alarm		\$2,426.26	
10-006-58200					Telephones-Cellular-Alarm		\$326.52	
10-007-51700					Health & Dental-EMS		\$13,641.85	
10-007-52600					Books/Materials-EMS		\$199.00	
10-007-53150					Conferences - Fees, Travel, & Meals-EMS		\$684.25	
10-007-54100					Dues/Subscriptions-EMS		\$99.00	

Vendor Name	Invoice Date	Invoice No.	Payment No.	Payment Date	Invoice Description	Account No.	Account Description	Amount
10-007-54450			-		Employee Recognition-EMS		\$2,844.43	
10-007-55900					Meals - Business and Travel-EMS		\$68.91	
10-007-56200					Mileage Reimbursements-EMS		\$139.05	
10-007-56700					Paging System-EMS		\$345.50	
10-007-57000					Printing Services-EMS		\$3,485.00	
10-007-57750					Small Equipment & Furniture-EMS		\$3,872.49	
10-007-58200					Telephones-Cellular-EMS		\$4,252.18	
10-007-58500					Training/Related Expenses-CE-EMS		\$99.00	
10-008-51700					Health & Dental-Matls. Mgmt.		\$360.38	
10-008-52500					Bio-Waste Removal-Mater		\$4,767.67	
10-008-52754					Capital Purchase - Equipment-Mater		\$3,176.12	
10-008-52755					Capital Purchase - Vehicles-Mater		\$22,960.00	
10-008-53800					Disposable Linen-Mater		\$12,081.20	
10-008-53900					Disposable Medical Supplies-Mater		\$88,155.33	
10-008-54000					Drug Supplies-Mater		\$13,888.75	
10-008-54100					Dues/Subscriptions-Mater		\$107.17	
10-008-54200					Durable Medical Equipment-Mater		\$18,115.13	
10-008-55650					Maintenance-Contract Equipment-Mater		\$250.50	
10-008-56300					Office Supplies-Matls. Mgmt.		\$1,693.65	
10-008-56600					Oxygen & Gases-Mater		\$7,642.48	
10-008-56900					Postage-Meter		\$3,053.15	
10-008-57000					Printing Services-Matls. Mgmt.		\$100.00	
10-008-57750					Small Equipment & Furniture-Matls. Mgmt.		\$3,896.64	
10-008-57900					Station Supplies-Mater		\$3,652.25	
10-008-58200					Telephones-Cellular-Matls. Mgmt.		\$205.84	
10-008-58700					Uniforms-Matls. Mgmt.		\$15,199.08	
10-009-51700					Health & Dental-OMD		\$1,062.82	
10-009-52600					Books/Materials-OMD		\$3,554.93	
10-009-52700					Business Licenses-OMD		\$656.00	
10-009-53150					Conferences - Fees, Travel, & Meals-Dept		\$2,637.82	
10-009-53550					Customer Relations-OMD		\$4,387.50	
10-009-54100					Dues/Subscriptions-OMD		\$65.00	
10-009-54450					Employee Recognition-OMD		\$689.17	
10-009-56200					Mileage Reimbursements-OMD		\$432.05	
10-009-57100					Professional Fees-OMD		\$24,451.61	
10-009-58200					Telephones-Cellular-OMD		\$468.52	
10-009-58500					Training/Related Expenses-CE-OMD Health & Dental-Fleet		\$695.49	
10-010-51700							\$580.67	
10-010-52700 10-010-52754					Business Licenses-Fleet Capital Purchase - Equipment-Fleet		\$180.00 \$16,817.12	
10-010-52755							\$10,817.12 \$228,365.00	
10-010-52755					Capital Purchase - Vehicles-Fleet		\$228,365.00 \$1,885.00	
10-010-54100					Dues/Subscriptions-Fleet		\$1,885.00 \$167.17	
10-010-54500					Employee Recognition-Fleet		\$296.64	
10-010-54500					Equipment Rental-Fleet Fuel-Fleet		\$296.64 \$33,306.81	
10-010-54800					Fuel-Fleet Hazardous Waste Removal-Fleet		\$25,00.81	
10-010-34600					Hazardous waste Kenioval-Fieel		\$25.00	

Vendor Name	Invoice Date	Invoice No.	Payment No.	Payment Date	Invoice Description	Account No.	Account Description	Amount
10-010-55100					Laundry Service & Purchase-Fleet		\$583.34	
10-010-55650					Maintenance-Contract Equipment-Fleet		\$17.82	
10-010-56200					Mileage Reimbursements-Fleet		\$595.16	
10-010-56400					Oil & Lubricants-Fleet		\$1,109.71	
10-010-56500					Other Services-Fleet		\$370.00	
10-010-57650					Repair-Equipment-Fleet		\$701.89	
10-010-57700					Shop Tools-Fleet		\$18.97	
10-010-57725					Shop Supplies-Fleet		\$883.11	
10-010-57750					Small Equipment & Furniture-Fleet		\$8,537.71	
10-010-58200					Telephones-Cellular-Fleet		\$51.46	
10-010-58600					Travel Expenses-Fleet		\$400.00	
10-010-58900					Vehicle-Batteries-Fleet		\$1,903.20	
10-010-59000					Vehicle-Outside Services-Fleet		\$1,696.13	
10-010-59050					Vehicle-Parts-Fleet		\$35,860.22	
10-010-59100					Vehicle-Registration-Fleet		\$27.75	
10-010-59150					Vehicle-Tires-Fleet		\$7,899.36	
10-010-59200					Vehicle-Towing-Fleet		\$372.50	
10-011-51700					Health & Dental-Bill		\$836.42	
10-011-52700					Business Licenses-Billi		\$9,141.44	
10-011-52900					Collection Fees-Bill		\$4,329.00	
10-011-53150					Conferences - Fees, Travel, & Meals-Billi		\$264.77	
10-011-58200					Telephones-Cellular-Bill		\$89.45	
10-015-51700					Health & Dental-Information Technology		\$296.90	
10-015-52700 10-015-52754					Business Licenses-Information Technology		\$1,305.00 \$13,898.15	
10-015-53000					Capital Purchase - Equipment-Infor Computer Maintenance-Information Technology		\$6,747.00	
10-015-53050					Computer Mannehance-Information Technology Computer Software-Information Technology		\$208,400.05	
10-015-53075					Computer Software - MDC First Responder-Infor		\$19,617.56	
10-015-53100					Computer Supplies/Non-CapInformation Technology		\$7,997.00	
10-015-53150					Conferences - Fees, Travel, & Meals-Infor		\$419.20	
10-015-55400					Leases/Contracts-Information Technology		\$4,818.23	
10-015-56200					Mileage Reimbursements-Information Technology		\$14.68	
10-015-57100					Professional Fees-Information Technology		\$34,931.25	
10-015-57650					Repair-Equipment-Information Technology		\$837.86	
10-015-57750					Small Equipment & Furniture-Information Technology		\$840.00	
10-015-58200					Telephones-Cellular-Information Technology		\$428.74	
10-015-58310					Telephones-Service-Information Technology		\$11,871.89	
10-015-58320					Telephones - Long Distance-Information Technology		\$647.55	
10-016-51700					Health & Dental-Facil		\$278.99	
10-016-52754					Capital Purchase - Equipment-Facil		\$1,999.99	
10-016-54450					Employee Recognition-Facil		\$145.11	
10-016-54500					Equipment Rental-Facil		\$312.99	
10-016-55600					Maintenance & Repairs-Buildings-Facil		\$17,396.58	
10-016-55650					Maintenance-Contract Equipment-Facil		\$1,560.00	
10-016-57000					Printing Services-Facil		\$24.97	
10-016-57700					Shop Tools-Facil		\$171.11	

endor Name	Invoice Date	Invoice No.	Payment No.	Payment Date	Invoice Description	Account No.	Account Description	Amount
10-016-57725					Shop Supplies-Facil		\$571.58	
10-016-57750					Small Equipment & Furniture-Facil		\$841.98	
10-016-58200					Telephones-Cellular-Facil		\$357.80	
10-016-58800					Utilities-Facil		\$28,090.46	
10-025-51700					Health & Dental-Human		\$318.43	
10-025-54350					Employee Health\Wellness-Human		\$996.42	
10-025-54450					Employee Recognition-Human		\$2,051.85	
10-025-55500					Legal Fees-Human		\$4,982.74	
10-025-57100					Professional Fees-Human		\$891.02	
10-025-57300					Recruit/Investigate-Human		\$2,678.90	
10-025-58200					Telephones-Cellular-Human		\$51.46	
10-025-58550					Tuition Reimbursement-Human		\$35,469.93	
10-025-59350					Worker's Compensation Insurance-Human		\$95,258.00	
10-026-51700					Health & Dental-Recor		\$195.33	
10-026-53150					Conferences - Fees, Travel, & Meals-Recor		\$37.00	
10-026-54450					Employee Recognition-Recor		\$56.00	
10-026-56500					Other Services-Recor		\$212.95	
10-027-51700					Health & Dental-Emerg		\$126.15	
10-027-54100					Dues/Subscriptions-Emerg		\$1,040.00	
10-027-54900					Insurance-Emerg		\$67,832.00	
10-027-58200					Telephones-Cellular-Emerg		\$94.15	
10-039-51700					Health & Dental-Param		\$397.48	
10-039-56500					Other Services-Param		\$990.00	
10-039-58200					Telephones-Cellular-Param		\$447.25	
					(	GRAND TOTAL:	\$1,878,726.65	

# Montgomery County Hospital District Bank Register - Operating Acct-WF

Patient Refunds - One Time Checks (12/04/2016-01/18/2017)

Payment number	Payment type	Invoice date	Vendor name	Invoice amount	Cleared	Post date
90301	Computer Check	1/6/17	CITY OF LEAGUE CITY	\$50.00	FALSE	1/11/17
90124	Computer Check	12/21/16	CITY OF LEAGUE CITY	\$25.00	FALSE	12/28/16
90167	Computer Check	12/21/16	PATIENT REFUND	\$45.04	FALSE	12/28/16
			Total	\$120.04		

#### **December Credit Card Transactions**

Vendor	Invoice number	Invoice date	Description	Invoice amount
AMAZON.COM LLC	6006 12/20/16\$107.17	12/5/16	PRIME ACCOUNT RENEWAL	\$107.17
MERICAN AMBULANCE ASSOC.	6006 12/20/16\$322.00	12/5/16	BOOKS FOR HENRIETTA	\$104.00
MERICAN AMBULANCE ASSOC.	6006 12/20/16\$218.00	12/5/16	BOOKS/EMS	\$218.00
MERINET	6006 12/20/16 \$62.62	12/5/16	FLOWERS	\$62.62
MERINET	6006 12/20/16 \$62.62	12/5/16	FLOWERS	\$62.62
T&T (105414)	1754 12/2016 \$138.87	12/5/16	ACCT#2812591182 STATION 30 10/13/16-11/12/16	\$138.87
T&T (105414)	1754 12/2016 \$274.88	12/5/16	ACCT#2816893247 STATION 30 10/23/16-11/22/16	\$274.88
NT&T (105414)	1754 12/2016 \$279.54	12/5/16	ACCR#2816896865 STATION 31 10/23/16-11/22/16	\$279.54
AT&T (105414)	1754 12/2016 \$135.31	12/5/16	ACCT#2812598210 STATION 42 10/13/16-11/12/16	\$135.31
ARBUSH RENTALS	7809 12/2016 \$264.77	12/5/16	RENTAL CAR/K WEBB	\$264.77
& R WATER SUPPLY, INC	1754 12/20/16 \$82.72	12/5/16	ACCT# 1526 STATION 44 10/27/16-11/18/16	\$82.72
C & R WATER SUPPLY, INC	1754 12/20/16 \$3.50	12/5/16	ACCT# 1526 STATION 44 10/27/16-11/18/16	\$3.26
& R WATER SUPPLY, INC	1754 12/20/16 \$3.50	12/5/16	ACCT# 1526 STATION 44 09/19/16-10/27/16	\$3.50
C & R WATER SUPPLY, INC	1754 12/20/16 \$ 90.6	12/5/16	ACCT# 1526 STATION 44 09/16/16-10/27/16	\$90.62
CED	9390 12/20/16 \$ 180.	12/5/16	STATIONS SHORELINE PROJECT	\$180.00
ED	8669 12/20/16 \$170.4	12/5/16	FACILITIES/MAINTENANCE	\$170.49
HUY'S	4549 12/2016 \$161.76	12/5/16	WORKING LUNCH FOR DEPARTMENT	\$161.76
IRECTV	1754 12/20/16 \$54.29	12/5/16	ACC# 007780873 STATION 31 12/06/16	\$54.29
IRECTV	1754 12/20/16 \$61.98	12/5/16	ACCT# 035677337 MCHD 11/22/16	\$61.98
IRECTV	1754 12/20/16 \$54.29	12/5/16	ACCT# 007637939 STATION 44 11/23/16	\$54.29
IRECTV	1754 12/2016 \$123.37	12/5/16	ACCT# 059502753 STATION 20 11/16/16	\$123.37
IRECTV	1754 12/20/16 \$32.96	12/5/16	ACCT# 002444813 STATION 41 11/24/16	\$32.96
IRECTV	1754 12/20/16 \$43.66	12/5/16	ACCT# 022828155 STATION 43 11/29/16	\$43.66
IRECTV	1754 12/20/16 \$54.29	12/5/16	ACCT# 026721655 STATION 32 12/07/16	\$54.29
IRECTV	1754 12/2016 \$112.74	12/5/16	ACCT# 053487253 STATION 10 11/15/16	\$112.74
IRECTV	1754 12/20/16 \$43.66	12/5/16	ACCT# 007003034 MO CO CONSTABLE 11/12/16	\$43.66
RECTV	1754 12/20/16 \$43.66	12/5/16	ACCT# 026363325 STATION 45 11/13/16	\$43.66
EDERAL EXPRESS (POB 660481)	1754 12/20/16 \$45.87	12/5/16	ACCT#231969039	\$45.87
EDERAL EXPRESS (POB 660481)	1754 12/20/16 \$92.17	12/5/16	ACCT# 231969039	\$92.17
ORMSTACK	6006 12/20/16 \$99.00	12/5/16	EMS FORMS	\$99.00
RAINGER	8383 12/2016 \$163.55	12/5/16	SHOP SUPPLIES	\$163.55
RAINGER	9390 12/20/16 \$47.56	12/5/16	RUBBER BOOTS FOR PRESSURE WASHING MICH/KEVEN	\$47.56
EB	6006 12/20/16 \$41.18	12/5/16	REGIONAL BREAKFAST	\$41.18
IOME DEPOT CREDIT SERVICES	9390 12/20/16 \$6.95	12/5/16	ADMIN CLASSROOM CLOCK INSTALL	\$6.95
OME DEPOT CREDIT SERVICES	9390 12/20/16 \$29.97	12/5/16	STATION 31 SPARE KEY COMBINATION LOCK BOX	\$29.97
OME DEPOT CREDIT SERVICES	9390 12/2016 \$29.97	12/5/16	STATION 32 SPARE KEY COMBINATION KEY BOX	\$29.97

#### **December Credit Card Transactions**

Vendor	Invoice number	Invoice date	Description	Invoice amount
HOME DEPOT CREDIT SERVICES	9390 12/2016.\$29.97	12/5/16	STATION 40 SPARE KEY COMBINATION LOCK BOX	\$29.97
HOME DEPOT CREDIT SERVICES	9390 12/20/16 \$32.44	12/5/16	STATION 43 SPARE KEY COMBINATION LOCK BOX	\$32.44
HOME DEPOT CREDIT SERVICES	8669 12/20/16 \$45.88	12/5/16	FACILITIES/MAINTENANCE	\$45.88
HOME DEPOT CREDIT SERVICES	8669 12/20/16	12/5/16	FACILITIES/MAINTENANCE	\$34.14
HOME DEPOT CREDIT SERVICES	9390 12/20/16 \$85.90	12/5/16	SHOP TOOLS	\$85.90
IOME DEPOT CREDIT SERVICES	9390 12/20/16 \$72.27	12/5/16	SHOP SUPPLIES PM INSPECTIONS AND REPAIRS	\$72.27
ROGER-SOUTHWEST KMA	6006 12/20/16 \$8.67	12/5/16	REGIONAL BREAKFAST	\$8.67
ROGER-SOUTHWEST KMA	6006 12/2016 \$1012.5	12/5/16	GIFT CARDS-THANKSGIVING	\$1,019.50
ROGER-SOUTHWEST KMA	6006 12/2016 \$2039.0	12/5/16	GIFT CARDS-THANKSGIVING	\$1,019.50
ROGER-SOUTHWEST KMA	6006 12/20/16 \$39.98	12/5/16	SAVE REUNION	\$39.98
ROGER-SOUTHWEST KMA	4549 12/20/16 \$5.41	12/5/16	WORKING LUNCH FOR DEPARTMENT	\$5.41
AQUINTA INN	7809 12/2016 \$114.11	12/5/16	TEXAS EMS/J. ANDERSON	\$114.11
AQUINTA INN	7809 12/2016 \$233.91	12/5/16	TEXAS EMS/L. GILLIUM	\$233.91
AQUINTA INN	7809 12/20/16 \$77.97	12/5/16	TEXAS EMS/L. GILLIUM	\$77.97
OWE'S COMPANIES, INC.	8383 12/2016 \$131.65	12/5/16	US DIGITAL PROJECT	\$131.65
OWE'S COMPANIES, INC.	8383 12/20/16 \$62.66	12/5/16	US DIGITAL PROJECT	\$62.66
OWE'S COMPANIES, INC.	8383 12/2016 \$322.60	12/5/16	US DIGITAL PROJECT	\$322.60
OWE'S COMPANIES, INC.	8383 12/20/16 \$45.92	12/5/16	US DIGITAL PROJECT	\$45.92
OWE'S COMPANIES, INC.	8383 12/20/16 \$ 40.6	12/5/16	US DIGITAL PROJECT	\$40.68
OWE'S COMPANIES, INC.	4549 12/20/16 \$18.97	12/5/16	DRILL BIT FOR SHOP USE	\$18.97
OWE'S COMPANIES, INC.	4549 12/20/16 \$3.97	12/5/16	FUEL LINE REPAIR OF LEAF BLOWER	\$3.97
OWE'S COMPANIES, INC.	4549 12/20/16 \$6.67	12/5/16	COUPLINGS FOR TRANSMISSION BARREL PUMP REPAIR	\$6.67
OWE'S COMPANIES, INC.	4549 12/20/16 \$14.11	12/5/16	3/4 ROD STOCK FOR REPAIR 795	\$14.11
OWE'S COMPANIES, INC.	9390 12/20/16 \$52.16	12/5/16	STATION 20 US DIGITAL RADIO PROJECT	\$52.16
OWE'S COMPANIES, INC.	9390 12/20/16 \$29.46	12/5/16	STATION 41 BACK DOOR THRESHOLD	\$29.46
OWE'S COMPANIES, INC.	9390 12/20/16 \$15.98	12/5/16	STATION 20 BATHROOM LIGHT REPAIR KIT	\$15.98
OWE'S COMPANIES, INC.	9390 12/20/16 \$24.48	12/5/16	STATION 41 BACK DOOR THRESHOLD SUPPLIES	\$24.48
OWE'S COMPANIES, INC.	9390 12/20/16 \$10.25	12/5/16	STATION 41 BACK DOOR THRESHOLD SUPPLIES	\$10.25
OWE'S COMPANIES, INC.	9390 12/2016 \$119.92	12/5/16	STATION SHORELINE PROJECT	\$119.92
OWE'S COMPANIES, INC.	8669 12/20/16 \$17.11	12/5/16	FACILITIES/MAINTENANCE	\$17.11
OWE'S COMPANIES, INC.	9390 12/2016 \$248.98	12/5/16	DISPATCH DISWASHER REPLACEMENT	\$248.98
OWE'S COMPANIES, INC.	9390 12/2016\$299.00	12/5/16	STATION 40 WASHING MACHINE REPLACEMENT	\$299.00
REMIERE GLOBAL SERVICES	1754 12/2016 \$109.03	12/5/16	10/13/16 - 11/12/16	\$109.03
EADY REFRESH BY NESTLE	1754 12/20/16 \$18.93	12/5/16	ACCT# 3399 STATION 31 10/09/16-11/08/16	\$18.93
EADY REFRESH BY NESTLE	1754 12/20/16 \$48.56	12/5/16	ACCT# 3654 STATION 33 10/11/16-11/10/16	\$48.56
EADY REFRESH BY NESTLE	1754 12/20/16 \$16.94	12/5/16	ACCT# 0192 STATION 14 10/11/16-11/10/16	\$16.94

#### **December Credit Card Transactions**

Vendor	Invoice number	Invoice date	Description	Invoice amount
READY REFRESH BY NESTLE	1754 12/20/16 \$53.83	12/5/16	ACCT# 3670 STATION 34 10/11/16-11/10/16	\$53.83
READY REFRESH BY NESTLE	1754 12/20/16 \$45.36	12/5/16	ACCT# 3738 STATION 42 10/11/16-11/10/16	\$45.36
READY REFRESH BY NESTLE	1754 12/20/16 \$20.93	12/5/16	ACCT# 1062 STATION 10/11/16-11/10/16	\$20.93
READY REFRESH BY NESTLE	1754 12/20/16 \$27.91	12/5/16	ACCT# 2532 STATION 22 10/11/16-11/10/16	\$27.91
READY REFRESH BY NESTLE	1754 12/20/16 \$19.44	12/5/16	ACCT# 0924 STATION 11 10/11/16-11/10/16	\$19.44
READY REFRESH BY NESTLE	1754 12/20/16 \$30.40	12/5/16	ACCT# 3597 STATION 32 10/11/16-11/10/16	\$30.40
READY REFRESH BY NESTLE	1754 12/20/16 \$26.42	12/5/16	ACCT# 2599 STATION 23 10/13/16-11/12/16	\$26.42
READY REFRESH BY NESTLE	1754 12/20/16 \$54.35	12/5/16	ACCT# 0957 MCHD 10/23/16-11/22/16	\$54.35
READY REFRESH BY NESTLE	1754 12/20/16 \$1.99	12/5/16	ACCT# 3712 STATION 41 10/11/16-11/10/16	\$1.99
READY REFRESH BY NESTLE	1754 12/20/16 \$11.96	12/5/16	ACCT# 3332 STATION 30 10/17/16-11/16/16	\$11.96
READY REFRESH BY NESTLE	1754 12/20/16 \$74.77	12/5/16	ACCT# 3225 STATION 24 10/11/16-11/10/16	\$74.77
READY REFRESH BY NESTLE	1754 12/2016 \$123.37	12/5/16	ACCT# 052835057 STATION 40 11/11/16	\$123.37
READY REFRESH BY NESTLE	1754 12/2016 \$116.34	12/5/16	ACCT#028100681 STATION 30 11/25/16	\$116.34
RELIANT ENERGY	1754 12/2016 \$791.96	12/5/16	ACCT#91123703 STATION 40 09/27/16-10/26/16	\$791.96
RELIANT ENERGY	1754 12/20/16 \$59.47	12/5/16	ACCT#703320333 STATION 40 09/27/16-10/26-16	\$59.47
REVERTECH SOLUTIONS, LLC	4549 12/2016 \$545.70	12/5/16	DRIVECAM REPAIRS	\$545.70
SAM'S CLUB DIRECT	6006 12/20/16 \$29.94	12/5/16	GIFT CARDS-HCAP	\$29.94
SAM'S CLUB DIRECT	6006 12/20/16 \$29.94	12/5/16	GIFT CARDS-HCAP	\$29.94
SUPERSHUTTLE	7809 12/20/16 \$96.00	12/5/16	SHUTTLE/LASERFICHE	\$96.00
SUPERSHUTTLE	7809 12/20/16 \$37.00	12/5/16	SHUTTLE/LASERFICHE X1	\$37.00
TEXAS CHILDREN HOSPITAL	7809 12/20/16 \$200.0	12/5/16	TX COAST CONFERENCE/A HERRING	\$200.00
TEXAS DEPARTMENT OF LICENSING 8	RE 7809 12/20/16 \$96.00	12/5/16	EMPLOYEE RENEWAL	\$96.00
TEXAS DEPARTMENT OF LICENSING 8	RE 7809 12/20/16 \$96.00	12/5/16	EMPLOYEE RENEWAL	\$96.00
UNITED AIRLINES	7809 12/2016 \$419.20	12/5/16	LASERFICHE / B ALLEN	\$419.20
UNITED AIRLINES	7809 12/2016 \$419.20	12/5/16	LASERFICHE H. VALENTINE	\$419.20
UNITED AIRLINES	7809 12/2016 \$419.20	12/5/16	LASERFICHE C. hON	\$419.20
WYNDHAM HOTEL (NEW ORLEANS)	7809 12/2016 \$912.85	12/5/16	SCIENTIFIC SESS / K CROCKER	\$912.85
				Total \$12,758.46

# January Credit Card Transactions

Vendor	Invoice number	Invoice date	Description	Invoice amount
MERINET	6006 01/19 \$63.86	1/5/17	FLOWER ORDER SARA RAMIREZ	\$63.65
MERINET	6006 01/19 \$ 119.84	1/5/17	FLOWER O RDER/DANIELL WILLIAMS	\$110,84
MERINET	6006 01/19 \$ 58.97	1/5/17	FLOWER ORDER KEVEN SOUSA AND FAMILY	\$58.97
MERINET	6006 01/19 \$ 62.62	1/5/17	FLOWER ORDER FAMILY OF ELLA LEE	\$62,62
PPLEONLINE	1754 01/19 \$323.67	1/5/17	APPLE DEVELOPER ENTERPRISE PROGRAM	\$323,67
NT&T (105414)	1754 01/19 \$135.32	1/5/17	ACCT #2812596210 STATION 42	\$135.32
T&T (105414)	1754 01/19 \$135.32	1/5/17	ACCT #2812591182 STATION 30	\$135 32
T&T (105414)	1754 01/19 \$3,56	1/5/17	ACCT #2612591182 STATION 30	\$3.56
T&T (105414)	1754 01/19 \$274.92	1/5/17	ACCT #2016893247 STATION 30	\$274.92
T&T (105414)	1754 01/19 \$279.58	1/5/17	ACCT #2816896865 STATION 31	\$279.58
T&T (U-VERSE)	1754 01/19 \$100.34	1/5/17	ACCT #145685137 STATIO 24	\$100.34
USY BODY	9390 01/19 \$1999.99	1/5/17	STATION 12 TREADMILL	\$1,999.99
& R WATER SUPPLY, INC	1754 01/19 \$85,98	1/5/17	ACCT #1526 STATIO 44	\$85.98
ED	9390 D1/19 \$40.46	1/5/17	MM OFFICE LIGHT SWITHC REPAIR	\$40.46
ED	9390 01/19 \$22.50	1/5/17	STATION 31 SHORELINE REPAIR	\$22.50
ED	9390 01/19 \$35,00	1/5/17	SHOP TOOLS	\$35,00
ED	9390 01/19 \$57.56	1/5/17	STATION 20 TIMER FOR LIGHTS	\$57,56
OBURN SUPPLY COMPANY, INC.	9390 01/19 \$15 12	1/5/17	SERVICE CENTER TIOLET REPAIR	\$15,12
OBURN SUPPLY COMPANY, INC.	9390 01/19 \$2.64	1/5/17	ADMIN/SC OP CLOSET REPAIR	\$2.64
OBURN SUPPLY COMPANY, INC.	9390 01/19 \$47.65	1/5/17	ADMIN TIOLET REPAIRS	\$47.65
IRECTV	1754 01/19 \$54.29	1/5/17	ACCT #007780873 STATION 31	\$54.29
IRECTV	1754 01/19 \$54.29	1/5/17	ACCT #026721655 STATION 45	\$54,29
IRECTV	1754 01/19 \$123,37	1/5/17	ACCT #059502753 STATION 20	\$123.37
IRECTV	1754 01/19 \$43,66	1/5/17	ACCT #007003034 MCHD	\$43.66
IRECTV	1754 01/19 \$43.66	1/5/17	ACCT #026363325 STATION 45	\$43.66
IRECIV	1754 01/19 \$112.74	1/5/17	ACCT #053487253 STATION 10	\$112.74
IRECTV	1754 01/19 \$123.37	1/5/17	ACCT #059502753 STATION 20	\$123.37
RECTV	1754 01/19 \$61.98	1/5/17	ACCT #035677337 MCHD CAMPUS	\$61.98
IRECTV	1754 01/19 \$54.29	1/5/17	ACCT #007637939 STATION 44	\$54,29
IRECTV	1754 01/19 \$32.96	1/5/17	ACCT #002444813 STATION 41	\$32.96
RECTV	1754 01/19 \$126 34	1/5/17	ACCT #028100681 STATION 30	\$126,34
IRECTV	1754 01/19 \$43,66	1/5/17	ACCT #022828155 STATION 43	\$43.66
KPEDIA	7809 01/19/ \$410:55	1/5/17	EMS CAPITAL RECOGNITION HOTEL X 3	\$410,55
KPEDIA	7809 01/19 \$273.7	1/5/17	EMS CAPITAL RECOGNITION HOTEL X 2	\$273.70
	100 A			· ·

# January Credit Card Transactions

/endor	Invoice number	Invoice date	Description	Invoice amount
EDERAL EXPRESS (POB 660481)	1754 01/19 \$149,9	1/5/17	ACCT #2319-6903-9 12/28/16	\$149.90
ORMSTACK	6006 01/19 \$ 99.00	1/5/17	EMS FORMS	\$99,00
OVERNMENT TREASURES' ORG OF TEXAS	1754 01/19 \$275.00	1/5/17	BRETT ALLEN - GTOT WINTER SEMINAR	\$275.00
RAINGER	8383 01/19 \$39,80	1/5/17	US DIGITAL PROJECT	\$39,80
BRAINGER	9390 01/19 \$32,45	1/5/17	STATION 20 BAY DOOR 3	\$32,45
RAINGER	9390 01/19 \$17.90	1/5/17	SHOP SUPPLIES	\$17.90
RAINGER	9390 01/19 \$50 01	1/5/17	STATION 20 OVERHEAD DOOR BRAKE SOLE!	\$50.01
RAINGER	9390 01/19 \$80.25	1/5/17	ADMIN TIOLET REPAIRS	\$80.25
IARRIS COUNTY TOLL ROAD AUTHORITY	4549 01/19 \$400.00	1/5/17	AUTO CHARGE	\$400.00
IOME DEPOT CREDIT SERVICES	9390 01/19 \$31 23	1/5/17	SHOP TOOLS	\$31.23
IOME DEPOT CREDIT SERVICES	9390 01/19 \$19 97	1/5/17	SHOP SUPPLIES FUEL FOR GAS BLOWER	\$19,97
IOME DEPOT CREDIT SERVICES	9390 01/19 \$27,84	1/5/17	SHOP SUPPLIES	\$27,84
IOME DEPOT CREDIT SERVICES	9390 01/19 \$29.97	1/5/17	STATION 43 KEY BOX	\$29.97
IOME DEPOT CREDIT SERVICES	9390 01/19 \$24,97	1/5/17	SHOP TOOLS	\$24,97
OME DEPOT CREDIT SERVICES	9390 01/19 \$2.04	1/5/17	STATION 44 TRACH CAN LETTERING	\$2.04
OME DEPOT CREDIT SERVICES	9390 01/19 \$15.51	1/5/17	ADMIN PRIVACY FENCE REPAIR	\$15:51
OME DEPOT CREDIT SERVICES	9390 01/19 \$11.46	1/5/17	STATION 33 ELECTRICAL OUTLET RELOCATION	\$11,46
ROGER-SOUTHWEST KMA	6006 01/19 \$ 69,97	1/5/17	SAVE REUNION	\$69,97
ROGER-SOUTHWEST KMA	6006 01/19 \$1758,75	1/5/17	GIFT CARDS ON CALL EMS EMPLOYEES	\$1,758.75
ONHORN STEAKHOUSE	9390 01/19 \$145.11	1/5/17	EMPLOYEE APPRECIATION LUNCH	\$145.11
DWE'S COMPANIES, INC.	8363 01/19 \$33.66	1/6/17	US DIGITAL PROJECT	\$33.68
OWE'S COMPANIES, INC.	9390 01/19 \$12.54	1/5/17	STATION 41 NEW DISHWASHER HOSE KIT	\$12,54
WE'S COMPANIES, INC.	9390 01/19 \$18.98	1/5/17	SHOP TOOLS	\$18.98
OWE'S COMPANIES, INC.	9390 01/19 \$294.00	1/5/17	STATION 41 NEW DISWASHER	\$294.00
OWE'S COMPANIES, INC.	9390 01/19 \$95.42	1/5/17	STATION 44 TRASH CAN	\$95.42
JPE TORTILLA	7809 01/19/17 \$456,5	1/5/17	MANAGER'S LUNCHEON	\$456.51
CKENZIES BARBEQUE	7809 01/19 \$1507.	1/5/17	MCHD ALL STAFF LUNCH	\$1,507.60
ONTGOMERY CNTY TAX ASSESSOR	4549 01/19 \$27,75	1/5/17	REGISTRATION SHOPS 30 AND 610	\$27,75
EMSMA	6008 01/19 \$65.00	1/5/17	MEMBERSHIP FEE KEVIN CROCKER	\$65,00
REMIERE GLOBAL SERVICES	1754 01/19 \$277.59	1/5/17	ACCT #8071370	\$277.59
~~~	5006 01/19 \$199.00	1/5/17	FACILITY CONTRACTING TOOL KIT/JARED	\$199,00
EADY REFRESH BY NESTLE	1754 01/19 \$33.90	1/5/17	ACCT #3076 STATION 45	\$33.90
EADY REFRESH BY NESTLE	1754 01/19 \$27 91	1/5/17	ACCT #0916 STATION 10	\$27;91
EADY REFRESH BY NESTLE	1754 01/19 \$22 93	1/5/17	ACCT #3704 STATION 40	\$22,93
EADY REFRESH BY NESTLE	1754 01/19 \$64.81	1/5/17	ACCT #0985 STATION 12	\$64,81

#### January Credit Card Transactions

Vendor	Invoice number	Invoice date	Description	Invoice amount
READY REFRESH BY NESTLE	1754 01/19 \$18.93	1/5/17	ACCT #3389 STATION 31	\$18.93
READY REFRESH BY NESTLE	1754 01/19 \$26,92	1/5/17	ACCT #3076 STATION 45	\$26.92
READY REFRESH BY NESTLE	1754 01/19 \$20.93	1/5/17	ACCT #1062 STATION 10	\$20.93
READY REFRESH BY NESTLE	1754 01/19 \$30.40	1/5/17	ACCT #3738 \$TATION 42	\$30.40
READY REFRESH BY NESTLE	1754 01/19 \$22,44	1/5/17	ACCT #3712 STATION 41	\$22.44
READY REFRESH BY NESTLE	1754 01/19 \$28.40	1/5/17	ACCT #0924 STATION 11	\$28.40
READY REFRESH BY NESTLE	1754 01/19 \$14,95	1/5/17	ACCT #3597 STATION 32	\$14,95
READY REFRESH BY NESTLE	1754 01/19 \$27,91	1/5/17	ACCT #2532 STATION 22	\$27.91
READY REFRESH BY NESTLE	1754 01/19 \$16.94	1/5/17	ACCT #0192 STATION 14	\$16.94
READY REFRESH BY NESTLE	1754 01/19 \$74.77	1/5/17	ACCT #3225 STATION 24	\$74,77
READY REFRESH BY NESTLE	1754 01/19 \$1.99	1/5/17	ACCT#3712 STATION 41	\$1,99
READY REFRESH BY NESTLE	1754 01/19 \$24,42	1/5/17	ACCT #0918 STATION 10	\$24,42
READY REFRESH BY NESTLE	1754 01/10 \$22.93	1/5/17	ACCT #3704 STATION 40	\$22,93
READY REFRESH BY NESTLE	1754 01/19 \$31,40	1/5/17	ACCT #1039 STATION 20	\$31.40
EADY REFRESH BY NESTLE	1754 01/19 \$33,40	1/5/17	ACCT #3670 STATION 34	\$33.40
READY REFRESH BY NESTLE	1754 01/19 \$22,93	1/5/17	ACCT #3704	\$22.93
READY REFRESH BY NESTLE	1754 01/19 \$15.95	1/5/17	ACCT #2599 STATION 23	\$15.95
READY REFRESH BY NESTLE	1754 01/19 \$60,34	1/5/17	ACCT #3332 STATION 30	\$50,34
READY REFRESH BY NESTLE	1754 01/19 \$5,49	1/5/17	ACCT #0957 FLEET	\$5,49
ELIANT ENERGY	1754 01/19 \$696.19	1/5/17	ACCT #91123703 STATION 40	\$696.19
ELIANT ENERGY	1754 01/19 \$55,74	1/5/17	ACCT #703320333 STATIO 40	\$55.74
TARBUCKS	9435 01/19 \$34.75	1/5/17	M24 CREW DEBRIEF POST PEDI ARRES	\$34,75
EXAS DEPARTMENT OF STATE HEALTH SERVICES	6430 01/19 \$96.00	1/5/17	EMS RENEWAL	\$96.00
EXAS DEPARTMENT OF STATE HEALTH SERVICES	6430 01/19 \$ 222.00	1/5/17	EMS RENEWAL	\$222.00
EXAS DEPARTMENT OF STATE HEALTH SERVICES	6430 01/19 \$ 96.00	1/5/17	EMS RENWAL	\$96.00
RANSFER FLOW. INC	4549 01/19 \$47 11	1/5/17	HANDLES/LATCHES FOR SHOP 633 TOOLBO>	<b>\$47</b> 11
VASTE MANAGEMENT OF TEXAS	1754 01/19 \$1,623,65	1/5/17	ACCT #9-1356-13009 12/2018	\$1,623.65

Sub-Total \$15,256.59 Credits (\$82.45)

Total \$15,174.14

Agenda Item # 22



To: Board of Directors

From: Eric Baldwin

Date: 01/19/17

Re: Salvage and Surplus

Consider and act on Salvage and Surplus (Mr. Grice, Treasurer - MCHD Board)

Yes	No	N/A	
		Χ	Budgeted item?
		Χ	Within budget?
		Χ	Renewal contract?
		X	Special request?

#### MCHD Surplus/Salvage January 2017

Qty	Serial Number	MCHD Tag	Product Description	S/S	Reason
1	VIN: 3D6WG4EL8AG130227	N/A	2010 DODGE RAM 3500 CAB-CHASSIS	SURPLUS	REMOUNT OF SHOP 26, MILEAGE 237,850
					DISPLAY SCREEN IS DISTORTED, DEVICE CANNOT BE REPAIRED PER
1	C11133A020870	MCHD 010027	KING VISION VIDEO LARYNGOSCOPE	SALVAGE	MANUFACTURER/OUT OF WARRANTY

# MINUTES OF A REGULAR MEETING OF THE BOARD OF DIRECTORS MONTGOMERY COUNTY HOSPITAL DISTRICT

The regular meeting of the Board of Directors of Montgomery County Hospital District was duly convened at 4:00 p.m., December 20, 2016, 2016 in the Administrative offices of the Montgomery County Hospital District, 1400 South Loop 336 West, Conroe, Montgomery County, Texas.

# 1. Call to Order

Meeting called to order at 4:00 p.m.

### 2. Invocation

Led by Mr. Grice

### 3. Pledge of Allegiance

Led by Mr. Fawn

### 4. Roll Call

Present:

Bob Bagley Chris Grice Mark Cole Harold Posey Sandy Wagner Kenn Fawn Georgette Whatley

### 5. Public Comment

John Nicks made a public comment on his opposition to MCHD purchasing the 114 AED's at tonight's board meeting.

### 6. Special Recognition -

No special recognition for December, we will resume in January, 2017.

### 7. Special recognition for outgoing Chairman of MCHD board of directors Mr. Harold Posey. (Mr. Cole, Vice-Chairman – MCHD Board)

Mr. Cole thanked Mr. Posey for his dedication, service and impact on MCHD and the community.

Mr. Randy Johnson presented the outgoing board member and Chairman, Mr. Harold Posey with a plaque for his outstanding service and contributions while serving on the Public Health District board.

Mr. Brett Allen made a presentation to Mr. Posey thanking him for all of his help and service to MCHD.

# 8. Consider and act on ratification of contracts with additional network providers for indigent care. (Mrs. Wagner, Chair - Indigent Care Committee)

Mrs. Wagner made a motion to consider and act on ratification of contracts with additional network providers for indigent care. Ms. Whatley offered a second and motion passed unanimously.

"Chairman Posey requested agenda items 19 and 20 be moved up prior to agenda item 9 due to visitors in attendance"

# 9. CEO Report to include update on District operations, strategic plan, capital purchases, employee issues and benefits, transition plans and other healthcare matters, grants and any other related district matters.

Mr. Randy Johnson, CEO presented a report to the board.

# 10. EMS Director Report to include updates on EMS staffing, performance measures, staff activities, patient concerns, transport destinations and fleet.

Mr. Jared Cosper, EMS Director presented a report to the board.

# 11. Consider and act on the sole source letter for purchase of Zoll AED Plus Defibrillators. (Mr. Fawn, Chair – EMS Committee) (attached)

Mr. Fawn moved to approve Zoll as the sole source provider for the AED Plus Defibrillators. Mr. Bagley offered a second. After board discussion motion passed unanimously.

# 12. Consider and act on the purchase of 114 each Zoll AED Plus Defibrillators. (Mr. Fawn, Chair – EMS Committee) (attached)

Mr. Fawn moved to approve the purchase of 114 each Zoll AED Plus Defibrillators and batteries for \$152,042.50 which is within the budgeted amount. Mr. Bagley offered a second. After board discussion motion passed unanimously.

# 13. Consider and act on purchase of two (2) replacement Tahoe's. (Mr. Fawn, Chair – EMS Committee) (attached)

Mr. Fawn moved that MCHD purchase 2 Tahoe's from Freedom Chevrolet for \$63,000. This is the lowest price offer and best local vendor price by under 7%. Mr. Grice offered a second and motion passed unanimously.

# 14. COO Report to include updates on infrastructure, facilities, radio system, warehousing, staff activities, community paramedicine, emergency management, and purchasing.

Mrs. Melissa Miller, COO presented a report to the board.

15. Health Care Services Report to include regulatory update, outreach, eligibility, service, utilization, community education, clinical services, epidemiology, and emergency preparedness.

Mrs. Ade Moronkeji, HCAP Manager presented a report to the board.

### 16. Consider and act on Healthcare Assistance Program claims from Non-Medicaid 1115 Waiver providers processed by Boon-Chapman. (Mrs. Wagner, Chair - Indigent Care Committee)

Mrs. Wagner made a motion to consider and act on Healthcare Assistance Program claims from Non-Medicaid 1115 Waiver providers processed by Boon-Chapman. Ms. Whatley offered a second and motion passed unanimously.

### 17. Consider and act on ratification of voluntary contributions to the Medicaid 1115 Waiver program of Healthcare Assistance Program claims processed by Boon Chapman. (Mrs. Wagner, Chair – Indigent Care Committee)

Mrs. Wagner made a motion to consider and act on ratification of voluntary contributions to the Medicaid 1115 Waiver program of Healthcare Assistance Program claims processed by Boon Chapman. Ms. Whatley offered a second and motion passed unanimously.

### 18. Presentation of preliminary Financial Report for two months ended November 30, 2016 – Brett Allen, CFO, report to include Financial Summary, Financial Statements, Supplemental EMS Billing Information, and Supplemental Schedules.

Mr. Brett Allen, CFO presented financial report to the board.

# 19. Consider and act on renewal of Directors and Officer's Liability. (Mr. Grice, Treasurer – MCHD Board)

Mr. Grice made a motion to accept staff's recommendation of Atlantic Specialty on the renewal of Directors and Officer's Liability. Ms. Whatley offered a second. After discussion motion passed unanimously.

# 20. Consider and act on renewal of Workers' Compensation. (Mr. Grice, Treasurer – MCHD Board)

Mr. Grice made a motion to accept staff's recommendation on renewal of Workers' Compensation. Mr. Fawn offered a second and motion passed unanimously.

# 21. Consider and act on ratification of payment of District invoices. (Mr. Grice, Treasurer - MCHD Board)

Mr. Grice made a motion to consider and act on ratification of payment of District invoices. Ms. Whatley offered a second and motion passed unanimously.

# 22. Consider and act on salvage and surplus. (Mr. Grice, Treasurer – MCHD Board) (attached)

Mr. Grice made a motion to consider and act on salvage and surplus. Mr. Fawn offered a second and motion passed unanimously.

# 23. Secretary's Report - Consider and act on minutes for the November 15, 2016 Regular BOD meeting, November 21, 2016 Special BOD meeting and December 13, 2016 Special BOD meeting. (Mrs. Wagner, Secretary - MCHD Board)

Mrs. Wagner made a motion to consider and act on minutes for the November 15, 2016 Regular BOD Meeting. Mr. Fawn offered a second and motion passed unanimously.

Mrs. Wagner made a motion to consider and act on minutes for the November 21, 2016 Special BOD Meeting. Ms. Whatley offered a second and motion passed. Mr. Grice abstained from vote.

Mrs. Wagner made a motion to consider and act on minutes for the December 13, 2016 Special BOD Meeting. Ms. Whatley offered a second and motion passed. Mr. Grice and Mr. Bagley abstained from vote.

# 24. Convene into executive session pursuant to section 551.074 of the Texas Government Code for the MCHD Board to discuss and deliberate the evaluation duties and discipline of the CEO including any complaint thereto. (Mr. Posey, Chair – MCHD Board)

Mr. Posey made a motion to convene into executive session at 5:33 p.m. pursuant to section 551.074 of the Texas Government Code for the MCHD Board to discuss and deliberate the evaluation duties and discipline of the CEO including any complaint thereto.

Five minute recess was requested by the Chairman before convening into Executive Session.

# 25. Reconvene from executive session to act or make recommendations if needed on the evaluation duties and discipline of the CEO including any complaint thereto. (Mr. Posey, Chair – MCHD Board)

The board reconvened from executive session at 6:44 p.m. to act or make recommendations if needed on the evaluation duties and discipline of the CEO including any complaint thereto.

No action to be taken.

### 26. Adjourn

Meeting adjourned at 6:45 p.m.

Sandy Wagner, Secretary